

Catalog: 1654001 Issue Date: 06.2011

#### **Highest Performance RFI Filters for Switching Power Supplies**

# **Q** Series



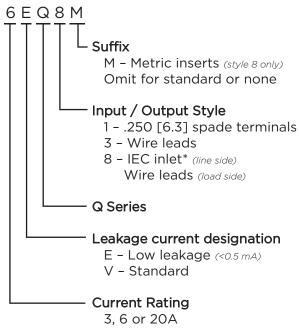
UL Recognized CSA Certified VDE Approved



### **Q** Series

- Specifically developed for switching power supplies
- High attenuation for common and differential mode interference
- Effective from 10kHz to 30MHz
- Optimized for attenuation and size
- 3 or 6A versions available with IFC inlet

# **Ordering Information**



\*IEC 60320-1 C14 inlet mates with C13 connector

# **Specifications**

#### Maximum leakage current each Line to Ground:

3 & 20A	<u>VQ Models</u>	<u>EQ Models</u>
@120 VAC 60 Hz:	.73 mA	.22 mA
@250 VAC 50 Hz:	1.27 mA	.38 mA
6A		
@120 VAC 60 Hz:	_	.29 mA
@250 VAC 50 Hz:	_	.51 mA
Hipot rating (one minute	·):	

Line to Ground: 2250 VDC
Line to Line: 1450 VDC

Rated Voltage (max): 250 VAC
Operating Frequency: 50/60 Hz

Rated Current: 3 to 20A

#### **Operating Ambient Temperature Range**

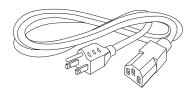
(at rated current  $I_r$ ): -10°C to +40°C In an ambient temperature ( $T_a$ ) higher than +40°C the maximum operating current ( $I_o$ ) is calculated as follows:  $I_o = I_r \sqrt{(85-T_a)/45}$ 

#### **Available Part Numbers**

3EQ1	6EQ8M
3EQ3	20EQ1
3EQ8	3VQ1
3EQ8M	3VQ3
6EQ1	3VQ8
6EQ3	3VQ8M
6EQ8	20VQ1

#### Accessories

GA400: NEMA 5-15P to IEC 60320-1 C-13 line cord



Catalog: 1654001

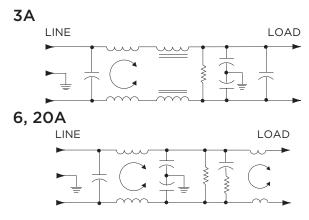
Issue Date: 06.2011



## **Highest Performance RFI Filters for Switching Power Supplies** (continued)

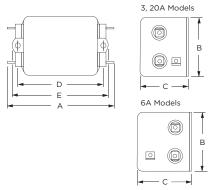
# **Q** Series

## **Electrical Schematics**



# **Case Styles**

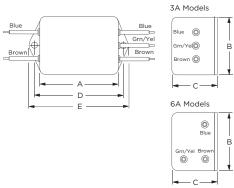
Q1



Typical Dimensions:

Line/Load Terminals (4): Ground Terminal (1): Mounting Holes (2): .250 [6.3] with .07 [1.8] Dia. hole .250 [6.3] with .07 x .16 [1.8 x 3.8] slot .188 [4.78] Dia.

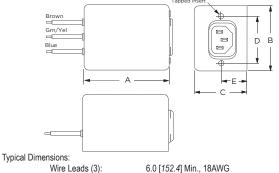
Q3



Typical Dimensions:

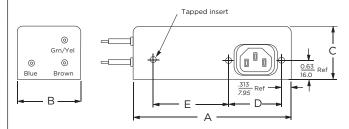
Wire Leads (5): Mounting Holes (2): 4.0 [*101.6*] Min., 18AWG .188 [4.78] Dia.

# **Q8, Q8M** (3A)



Line Inlet (1): Q8 Tapped Inserts (2): Q8M Tapped Inserts (2): 6.0 [152.4] Min., 18AWG IEC 60320-1 C14 6-32 x 1/4 M3 x .5

**Q8, Q8M** (6A)



Typical Dimensions:

Wire Leads (3): Line Inlet (1): Q8 Tapped Inserts (3):

Q8M Tapped Inserts (3):

6.0 [152.4] Min., 18AWG IEC 60320-1 C14 6-32 x 1/4 M3 x .5

### **Case Dimensions**

Part No.	Α	В	С	D 015	E
	(max)	(max)	(max)	± .015 ± .38	(max)
3VQ1, 3EQ1	3.85	2.07	1.78	2.938	3.34
3 VQ1, 3LQ1	97.8	52.6	45.2	74.63	84.8
3VQ3, 3EQ3	2.56	2.07	1.78	2.938	3.34
3 V Q 3, 3 L Q 3	65.0	52.6	45.2	74.63	84.8
3VQ8/8M,	3.07	2.25	1.78	1.575	0.63*
3EQ8/8M	78.0	57.2	45.2	40.01	16.0*
6EQ1	4.98	2.27	1.80	4.063	4.47
OEGI	126.5	57.7	45.7	103.2	113.5
6EQ3	3.69	2.27	1.80	4.063	4.47
OEQS	93.7	57.7	45.7	103.2	113.5
6EQ8/8M	5.47	2.07	1.78	1.575	2.70
0EQ8/814	138.9	52.6	45.2	40.01	68.0
20EQ1,	6.66	2.07	2.28	5.625	6.03*
20VQ1	168.1	52.6	57.9	142.9	153.2*
					*±0.02 [0.5]

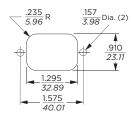


Catalog: 1654001 Issue Date: 06.2011

#### Highest Performance RFI Filters for Switching Power Supplies (continued)

# **Q** Series

# **Recommended Panel Cutout**

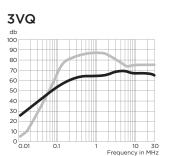


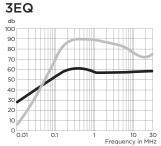
Tolerance  $\pm .005$  [0.13]

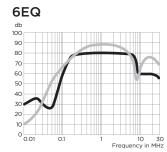
# **Performance Data**

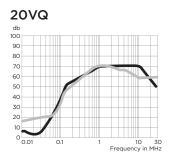
## **Typical Insertion Loss**

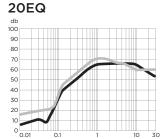
Measured in closed 50 Ohm system

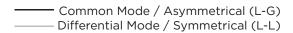












### **Minimum Insertion Loss**

Common Mode / Asymmetrical (Line to Ground)

Current		Frequency - MHz							
Rating	.01	.02		.15	.5	1	5	10	30
3VQ	22	27	37	50	55	55	55	50	55
3EQ	22	27	36	47	47	43	45	45	45
6EQ	26	31	20	68	72	72	65	65	65
20EQ	6	10	8	39	60	65	65	65	55
20VQ	6	3	17	52	65	70	70	70	70

Differential Mode / Symmetrical (Line to Line)

	Current	Frequency – MHz								
_	Rating	.01	.02	.05	.15	.5	1	5	10	30
ĺ	3VQ	1	17	42	65	75	75	60	65	65
	3EQ	1	17	42	65	75	75	65	65	60
	6EQ	6	10	43	70	75	75	65	55	55
	20EQ	15	20	20	46	65	70	65	60	60
	20VQ	15	20	20	46	65	70	65	60	60