
# KP21X/MAP

Integrated Pressure Sensor IC for Manifold Air Pressure Measurement Applications



#### **Application**

The manifold air pressure (MAP) is an important parameter to compute the airfuel ratio provided to the engine for lower emission due to better combustion and increased efficiency. For cost sensitive engine systems a MAP sensor show the potential to complement or even substitute mass air flow (MAF) sensors. In addition manifold pressure data can be used to compute diagnostics of leakages and malfunctions of the exhaust gas recirculation valve. In automotive applications where high production volumes are common there is substantial interest in precision, low-cost and fully integrated sensors. In this context products of the developed MAP sensor family KP21x are the optimum solution for aspirated or turbo diesel and gasoline engines management systems.

#### **Features**

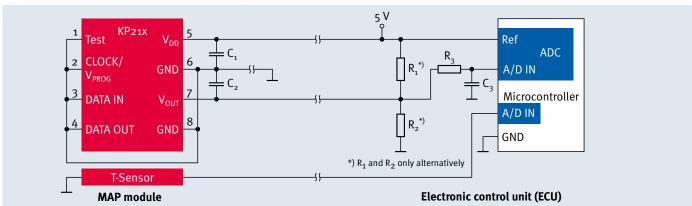
- Absolute air pressure measurement
- Excellent accuracy of up to 1.0 kPa over a large temperature range
- Ratiometric analog output
- Output signal fully compensated
- Pressure range from 15 to 150 kPa
- Temperature range (ambient) from -40 to +140°C
- SMD package (PG-DSOF-8-16)
- Output clamping (optional for KP216)
- Complete Product Family (KP214, KP215, KP216)

# **Typical Application**

- Engine control/MAP applications
- Industrial controls



# **Application Circuit for the Pressure Sensor System**



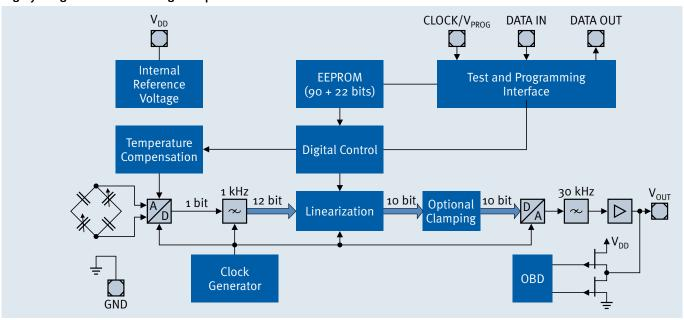
www.infineon.com/sensors

# Sensors



Never stop thinking

# Highly Integrated Sensors - Single Chip



Infineon offers an extensive broad product portfolio for diesel engine management systems from micro-machined sensors to smart power ICs and microcontrollers. The KP21x pressure sensor as an integrated pressure sensor for manifold pressure measurement, is a benchmark in terms of reliability, performance and integration level.

# **Product Summary**

Parameter	Range			Unit
	Min.	Тур.	Max.	
Accuracy			1.0	% F.S.
Pressure Range	10		150	kPa
Sensitivity	40		88	mV/kPa
Supply Voltage	4.5	5.0	5.5	V
Output Current			1.0	mA
Output Voltage	0.1		4.85	V
Operating Temperature	-40		+140	°C
Programmable Transfer Functions				
Transfer Function Pressure Min	15		60	kPa
Transfer Function Pressure Max	100		150	kPa
Transfer Function Voltage Min	0.1		0.5	V
Transfer Function Voltage Max	4.5		4.85	V
Lower Programmable Clamping Level (KP226)	0.0		0.63	V
Upper Programmable Clamping Level (KP226)	4.37		5.0	V

How to reach us: http://www.infineon.com

Published by Infineon Technologies AG 81726 Munich, Germany

© 2008 Infineon Technologies AG All Rights Reserved.

# Legal Disclaimer

The information given in this Product Brief shall in no event be regarded as a guarantee of conditions or characteristics. With respect to any examples or hints given herein, any typical values stated herein and/or any information regarding the application of the device, Infineon Technologies hereby disclaims any and all warranties and liabilities of any kind, including without limitation, warranties of non-infringement of intellectual property rights of any third party.

### Information

For further information on technology, delivery terms and conditions and prices, please contact the nearest Infineon Technologies Office (www.infineon.com).

#### Warnings

Due to technical requirements, components may contain dangerous substances. For information on the types in question, please contact the nearest Infineon Technologies Office.

Infineon Technologies components may be used in life-support devices or systems only with the express written approval of Infineon Technologies, if a failure of such components can reasonably be expected to cause the failure of that life-support device or system or to affect the safety or effectiveness of that device or system. Life support devices or systems are intended to be implanted in the human body or to support and/or maintain and sustain and/or protect human life. If they fail, it is reasonable to assume that the health of the user or other persons may be endangered.