MD- / MDC- / MDS-158



Termination Insensitive Mixer, 5 MHz - 1500 MHz

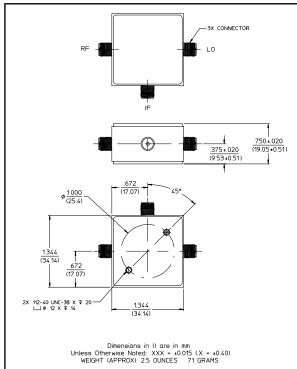
Features

- Low VSWR
- Conversion Loss: 6 dB Typical Midband
- LO-RF Isolation: 35 dB Typical Midband
- Conversion Loss Flatness: 1.5 dB Typical
- Impedance: 50 Ohms Nominal
- Maximum Input Power: 300 mW max. @ 25°C, Derated linearly to 85°C @ 3.2 mW/°C
- IF Port Current: 50 mA Max.
- MIL-STD-883 Screening Available

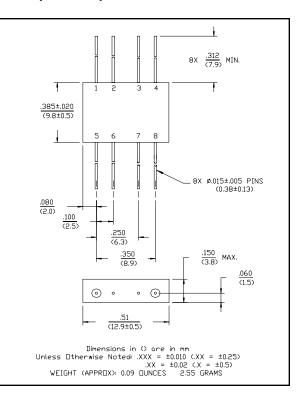
Description

Transformers convert the LO and RF paths to balanced lines connecting to a low barrier, Schottky diode ring quad. These transformers help provide excellent isolation between ports. Conversion Loss is low. The direct connection of the IF port to the diode quad allows these mixers to be used as phase detectors and bi-phase modulators. Advanced transformer design yields improved VSWR.

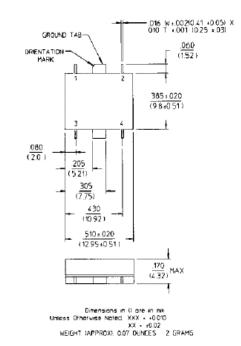
C-7 (MDC-158)



FP-2 (MD-158)



SF-1 (MDS-158)



1

ADVANCED: Data Sheets contain information regarding a product M/A-COM Technology Solutions is considering for development. Performance is based on target specifications, simulated results, and/or prototype measurements. Commitment to develop is not guaranteed. PRELIMINARY: Data Sheets contain information regarding a product M/A-COM Technology North America Tel: 800.366.2266
Europe Tel: +353.21.244.6400
India Tel: +91.80.4155721
China Tel: +86.21.2407.1588

Visit www.macomtech.com for additional data sheets and product information.

PRELIMINARY: Data Sheets contain information regarding a product WA-COM Technology Solutions has under development. Performance is based on engineering tests. Specifications are typical. Mechanical outline has been fixed. Engineering samples and/or test data may be available. Commitment to produce in volume is not guaranteed.

M/A-COM Technology Solutions Inc. and its affiliates reserve the right to make changes to the product(s) or information contained herein without notice.

Rev. V5

MD- / MDC- / MDS-158



Termination Insensitive Mixer, 5 MHz - 1500 MHz

Rev. V5

Electrical Specifications¹: $T_A = -55^{\circ}C$ to $+85^{\circ}C$

Parameter	Test Conditions	Frequency	Units	Min	Тур	Max
Frequency Range	RF, LO Ports IF Port	5 - 1500 DC - 1000	MHz MHz	_	_	_
Conversion Loss		5 - 1000 MHz 5 - 1300 MHz 5 - 1500MHz	dB dB dB		_	7.0 9.0 10.0
Isolation	LO to RF	5 – 1500 MHz 5 - 1000 MHz 5 - 600 MHz	dB dB dB	20 25 30		
	LO to IF	5 – 1500 MHz 5 - 1000 MHz	dB dB	17 20	_	_
	RF to IF	5 – 1500 MHz 5 - 1000 MHz 5 - 600 MHz	dB dB dB	8 18 20		
DC Polarity	Negative		_	_	—	_
DC Offset			mV	_	<u><</u> 1	_
RF Input	1 dB Compression 1 dB Desensitization		dBm dBm		+1 -1	
SSB Noise Figure	Within 1 dB of Conversion Loss Max.	_	—	—	_	_
Typical Two Tone IM Ratio	With –10 dBm input, each input 60 MHz and 70 MHz IF	300 MHz 1000 MHz	dB dB	_	50 48	_

1. All specifications apply when operated at +7 dBm available LO power with 50 Ohm source and load impedance.

2. For MDC-158 add 1.0 dB to conversion loss.

Pin Configuration (MD-158)

Pin No.	Function	Pin No.	Function		
1	GND	5	LO		
2	GND	6	GND		
3	GND	7	GND		
4	IF	8	RF		

Pin Configuration (MDS-158)

Pin No.	Function	Pin No.	Function
1	GND	3	LO
2	IF	4	RF

²

ADVANCED: Data Sheets contain information regarding a product M/A-COM Technology Solutions is considering for development. Performance is based on target specifications, simulated results, and/or prototype measurements. Commitment to develop is not guaranteed.

PRELIMINARY: Data Sheets contain information regarding a product M/A-COM Technology Solutions has under development. Performance is based on engineering tests. Specifications are typical. Mechanical outline has been fixed. Engineering samples and/or test data may be available. M/A-COM Technology Solutions Inc. and its affiliates reserve the right to make Commitment to produce in volume is not guaranteed.

Absolute Maximum Ratings (MDS-158)⁴

Parameter	Absolute Maximum
Max Input Power⁵	300mW
Total Power	350 mW Derated at 85°C @ 3.2 mW/°C
LO Power	+24 dBm

4. Operation of this device above any one of these parameters may cause permanent damage.

5. Ambient Temperature $(T_A) = +25^{\circ}C$

• India Tel: +91.80.4155721 • China Tel: +86.21.2407.1588

Visit www.macomtech.com for additional data sheets and product information.

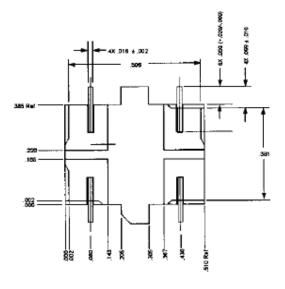
changes to the product(s) or information contained herein without notice.

[•] North America Tel: 800.366.2266 • Europe Tel: +353.21.244.6400

MD- / MDC- / MDS-158

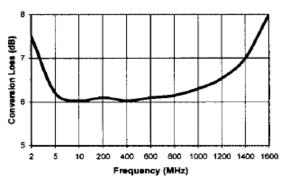
Termination Insensitive Mixer, 5 MHz - 1500 MHz

Bottom View of SF-1

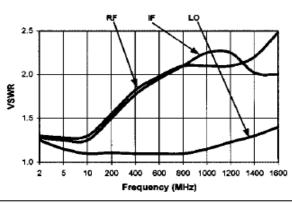


Т

Conversion Loss





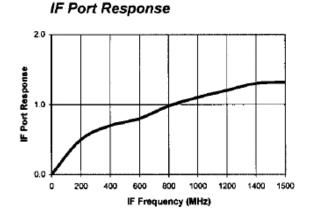


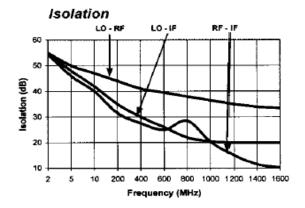
ADVANCED: Data Sheets contain information regarding a product M/A-COM Technology Solutions is considering for development. Performance is based on target specifications, simulated results, and/or prototype measurements. Commitment to develop is not guaranteed. PRELIMINARY: Data Sheets contain information regarding a product M/A-COM Technology

Solutions has under development. Performance is based on engineering tests. Specifications are typical. Mechanical outline has been fixed. Engineering samples and/or test data may be available. M/A-COM Technology Solutions Inc. and its affiliates reserve the right to make Commitment to produce in volume is not guaranteed.

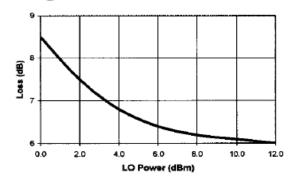


Rev. V5





Conversion Loss vs. LO Power (RF @ 1000 MHz-10 dBm, IF = 50 MHz)



• North America Tel: 800.366.2266 • Europe Tel: +353.21.244.6400 • China Tel: +86.21.2407.1588 • India Tel: +91.80.4155721

Visit www.macomtech.com for additional data sheets and product information.

changes to the product(s) or information contained herein without notice.