# 447.725 MHz One Port SAW Resonator



- Ideal for 447.725 MHz Transmitters
- Very Low Insertion Loss
- Quartz Stability
- Ultra Miniature Ceramic SMD Package (QCC4A)

# SR5521

Absolute Maximum Rating (Ta=25°C)					
Parameter		Rating	Unit		
CW RF Power Dissipation	Р	0	dBm		
DC Voltage	V <sub>DC</sub>	±30	V		
Operating Temperature Range	T <sub>A</sub>	-10 ~ +60	℃		
Storage Temperature Range	$T_{\rm stg}$	-40 ~ +85	°C		

Electronic Characteristics						
	Parameter	Sym	Minimum	Typical	Maximum	Unit
Frequency (25°C)	Nominal Frequency	f <sub>c</sub>	NS	447.725	NS	MHz
	Tolerance from 447.725 MHz	$\Delta f_c$	-	-	± 75	KHz
Insertion Loss		IL	-	1.6	2.2	dB
Quality Factor	Unloaded Q-Value	Qu	-	11,100	-	-
	$50\Omega$ Loaded Q-Value	QL	-	1,850	-	-
Temperature Stability	Turnover Temperature	To	25	-	55	°C
	Turnover Frequency	fo	-	$f_c$	-	KHz
	Frequency Temperature Coefficient	FTC	-	0.032	-	ppm/°C <sup>2</sup>
Frequency Aging	Absolute Value during the First Year	f_	-	-	10	ppm/yr
DC Insulation Resistance Be	etween any Two Pins	-	- 1.0 -		-	MΩ
RF Equivalent RLC Model	Motional Resistance	R <sub>M</sub>	-	20.0	29.0	Ω
	Motional Inductance	L <sub>M</sub>	-	78.9554	-	μH
	Motional Capacitance	$C_{\scriptscriptstyle M}$	-	1.60205	-	fF
	Shunt Static Capacitance	Co	1.6	1.9	2.2	pF

NS = Not Specified

#### Note:

- 1. The frequency  $f_c$  is the frequency of minimum IL with the resonator in the specified test fixture in a 50 $\Omega$  test system with VSWR  $\leq$  1.2:1.
- 2. Unless noted otherwise, case temperature  $TC = +25^{\circ}C \pm 2^{\circ}C$ .
- Frequency aging is the change in fC with time and is specified at +65°C or less. Aging may exceed the specification for prolonged temperatures above +65°C. Typically, aging is greatest the first year after manufacture, decreasing in subsequent years.
- 4. Turnover temperature, T0, is the temperature of maximum (or turnover) frequency, f0. The nominal frequency at any case temperature, TC, may be calculated from:  $f = f_0 [1 FTC (T_0 T_c)^2]$ .
- 5. This equivalent RLC model approximates resonator performance near the resonant frequency and is provided for reference only. The capacitance  $C_0$  is the measured static (nonmotional) capacitance between input terminal and ground or output terminal and ground.

The measurement includes case parasitic capacitance.

- 6. Derived mathematically from one or more of the following directly measured parameters:  $f_c$ , *IL*, 3 dB bandwidth,  $f_c$  versus  $T_{C_1}$  and Co.
- 7. The specifications of this device are based on the test circuit shown above and subject to change or obsolescence without notice.
- 8. Typically, equipment utilizing this device requires emissions testing and government approval, which is the responsibility of the equipment manufacturer.
- Our liability is only assumed for the Surface Acoustic Wave (SAW) component(s) per se, not for applications, processes and circuits implemented within components or assemblies.
- 10. For questions on technology, prices and delivery, please contact our sales offices or e-mail to sales@vanlong.com.

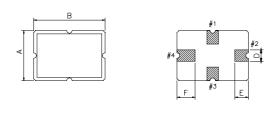
Phone: +86 10 6301 4184

Fax: +86 10 6301 9167

Email: sales@vanlong.com



# Package Dimensions (QCC4A)



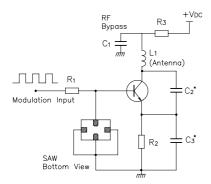
#### Marking

	V	
F	25521	
4	47.725	K
	YWW	
<u> </u>	$\sim$	

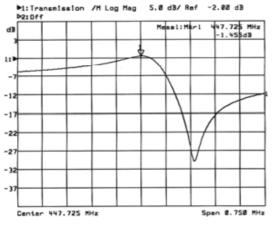
- R5521 Part Code
  Frequency in MHz
  Date Code:
  - Y : Last digit of year WW : Week No.

# **Typical Application Circuit**

#### Low Power Transmitter Application



### **Typical Frequency Response**





Fax: +86 10 6301 9167

© 2004 by Vanlong Technology Co., Ltd.

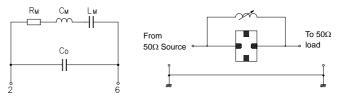
#### **Electrical Connections**

Terminals	Connection
1	Terminal 1
3	Terminal 2
2,4	Case-Ground

## Package Dimensions

Dimensions	Nom (mm)	Dimensions	Nom (mm)
А	3.5	D	0.5
В	5.0	E	0.8
С	1.4	F	1.2

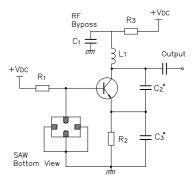
### Equivalent LC Model and Test Circuit



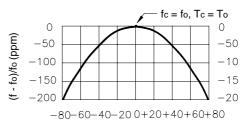
Equivalent LC Model

Typical Test Circiut

#### Local Oscillator Application



#### **Temperature Characteristics**



 $\Delta T = Tc - To (°C)$ 

The curve shown above accounts for resonator contribution only and does not include oscillator temperature characteristics.

Email: sales@vanlong.com