## 433.92 MHz One Port SAW Resonator

**VANLONG** 

- Ideal for 433.92 MHz Transmitters
- Very Low Insertion Loss
- Quartz Stability
- Ultra Miniature Ceramic SMD Package (QCC8C)

# SR5522

Absolute Maximum Rating (Ta=25°C)								
Parameter		Rating	Unit					
CW RF Power Dissipation	Р	0	dBm					
DC Voltage	V <sub>DC</sub>	±30	V					
Operating Temperature Range	T <sub>A</sub>	-10 ~ +60	°C					
Storage Temperature Range	$T_{ m stg}$	-40 ~ +85	°C					

Electronic Characteristics							
	Parameter	Sym	Minimum	Typical	Maximum	Unit	
Frequency (25°C)	Nominal Frequency	f <sub>c</sub>	NS	433.92	NS	MHz	
	Tolerance from 433.92 MHz	$\Delta f_c$	-	-	± 75	KHz	
Insertion Loss		IL	-	1.2	1.8	dB	
Quality Factor	Unloaded Q-Value	Qu	-	9,200	-	-	
	$50\Omega$ Loaded Q-Value	$Q_L$	-	1,200	-	-	
Temperature Stability	Turnover Temperature	To	25	-	55	°C	
	Turnover Frequency	fo	-	$f_c$	-	KHz	
	Frequency Temperature Coefficient	FTC	-	0.032	-	ppm/°C <sup>2</sup>	
Frequency Aging	Absolute Value during the First Year	f_	-	-	10	ppm/yr	
DC Insulation Resistance Between any Two Pins		-	1.0	-	-	MΩ	
RF Equivalent RLC Model	Motional Resistance	R <sub>M</sub>	-	15	23	Ω	
	Motional Inductance	L <sub>M</sub>	-	50.6419	-	μH	
	Motional Capacitance	$C_{\scriptscriptstyle M}$	-	2.6592	-	fF	
	Shunt Static Capacitance	Co	2.3	2.6	2.9	pF	

NS = Not Specified

#### Note:

- 1. The frequency  $f_c$  is the frequency of minimum IL with the resonator in the specified test fixture in a 50 $\Omega$  test system with VSWR  $\leq$  1.2:1.
- 2. Unless noted otherwise, case temperature  $TC = +25^{\circ}C \pm 2^{\circ}C$ .
- Frequency aging is the change in fC with time and is specified at +65°C or less. Aging may exceed the specification for prolonged temperatures above +65°C. Typically, aging is greatest the first year after manufacture, decreasing in subsequent years.
- 4. Turnover temperature, T0, is the temperature of maximum (or turnover) frequency, f0. The nominal frequency at any case temperature, TC, may be calculated from:  $f = f_0 [1 FTC (T_0 T_c)^2]$ .
- 5. This equivalent RLC model approximates resonator performance near the resonant frequency and is provided for reference only. The capacitance  $C_0$  is the measured static (nonmotional) capacitance between input terminal and ground or output terminal and ground.

The measurement includes case parasitic capacitance.

- 6. Derived mathematically from one or more of the following directly measured parameters:  $f_c$ , *IL*, 3 dB bandwidth,  $f_c$  versus  $T_{C_1}$  and Co.
- 7. The specifications of this device are based on the test circuit shown above and subject to change or obsolescence without notice.
- 8. Typically, equipment utilizing this device requires emissions testing and government approval, which is the responsibility of the equipment manufacturer.
- Our liability is only assumed for the Surface Acoustic Wave (SAW) component(s) per se, not for applications, processes and circuits implemented within components or assemblies.
- 10. For questions on technology, prices and delivery, please contact our sales offices or e-mail to sales@vanlong.com.

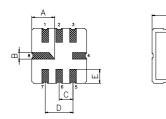
Phone: +86 10 6301 4184

Fax: +86 10 6301 9167

Email: sales@vanlong.com



## Package Dimensions (QCC8C)





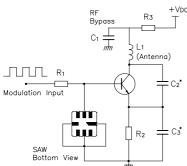
## Marking



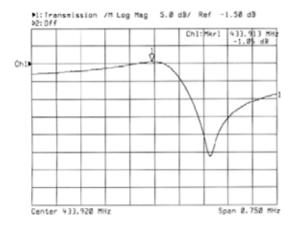
- R5522 Part Code
   Frequency in MHz
   Date Code: Y : Last digit of year
  - WW : Week No.

## **Typical Application Circuit**

#### Low Power Transmitter Application



## **Typical Frequency Response**





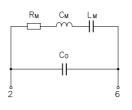
Fax: +86 10 6301 9167

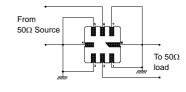
Terminals	Connection
2	Terminal 1
6	Terminal 2
4,8	Case-Ground
1,3,5,7	NC

#### **Package Dimensions**

Dimensions	Nom (mm)	Dimensions	Nom (mm)	
A	2.08	E	1.20	
В	0.60	F	1.35	
С	1.27	G	5.00	
D	2.54	Н	5.00	

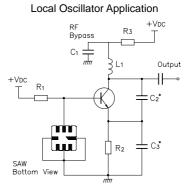
#### Equivalent LC Model and Test Circuit



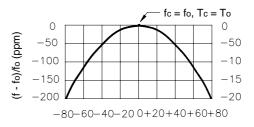


Equivalent LC Model

Test Circuit



#### **Temperature Characteristics**



 $\Delta T = Tc - To (°C)$ 

The curve shown above accounts for resonator contribution only and does not include oscillator temperature characteristics.

Email: sales@vanlong.com