EH4620TTS-24.576M



Series RoHS Compliant (Pb-free) 3.3V 4 Pad 2.5mm x 3.2mm Ceramic SMD LVCMOS Oscillator

EH46 20 т TS-24.576M

Nominal Frequency 24.576MHz

Pin 1 Connection Tri-State (High Impedance)

Frequency Tolerance/Stability ±20ppm Maximum

Operating Temperature Range – 0°C to +70°C

	L Duty Cycle
_	50 ±5(%)

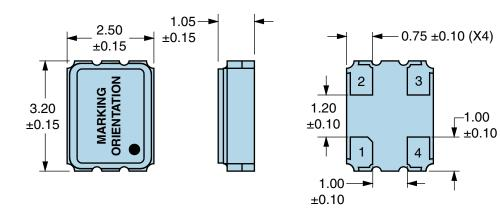
ELECTRICAL SPECIFICATIONS Nominal Frequency 24.576MHz ±20ppm Maximum (Inclusive of all conditions: Calibration Tolerance at 25°C, Frequency Stability over the **Frequency Tolerance/Stability** Operating Temperature Range, Supply Voltage Change, Output Load Change, First Year Aging at 25°, 260°C Reflow, Shock, and Vibration) Aging at 25°C ±5ppm/Year Maximum **Operating Temperature Range** 0°C to +70°C Supply Voltage 3.3Vdc ±5% Input Current 10mA Maximum (No Load) Output Voltage Logic High (Voh) 90% of Vdd Minimum (IOH = -8mA) **Output Voltage Logic Low (Vol)** 10% of Vdd Maximum (IOL = +8mA) **Rise/Fall Time** 6nSec Maximum (Measured at 20% to 80% of waveform) **Duty Cycle** 50 ±5(%) (Measured at 50% of waveform) Load Drive Capability 30pF Maximum Output Logic Type CMOS **Pin 1 Connection** Tri-State (High Impedance) Tri-State Input Voltage (Vih and Vil) 90% of Vdd Minimum or No Connect to Enable Output, 10% of Vdd Maximum to Disable Output (High Impedance) Standby Current 10µA Maximum (Pin 1 = Ground) Absolute Clock Jitter ±100pSec Maximum Start Up Time 10mSec Maximum -55°C to +125°C Storage Temperature Range **ENVIRONMENTAL & MECHANICAL SPECIFICATIONS** MIL OTD 000 Mathed 0045

ESD Susceptibility	MIL-STD-883, Method 3015, Class 1, HBM: 1500Vdc
Fine Leak Test	MIL-STD-883, Method 1014, Condition A
Flammability	UL94-V0
Gross Leak Test	MIL-STD-883, Method 1014, Condition C
Mechanical Shock	MIL-STD-883, Method 2002, Condition B
Moisture Resistance	MIL-STD-883, Method 1004
Moisture Sensitivity	J-STD-020, MSL 1
Resistance to Soldering Heat	MIL-STD-202, Method 210, Condition K
Resistance to Solvents	MIL-STD-202, Method 215
Solderability	MIL-STD-883, Method 2003
Temperature Cycling	MIL-STD-883, Method 1010, Condition B
Vibration	MIL-STD-883, Method 2007, Condition A

EH4620TTS-24.576M



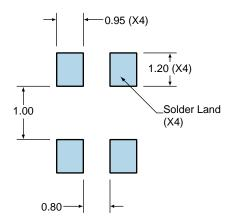
MECHANICAL DIMENSIONS (all dimensions in millimeters)



PIN	CONNECTION
1	Tri-State
2	Case Ground
3	Output
4	Supply Voltage
LINE	MARKING
1	EPO

Suggested Solder Pad Layout

All Dimensions in Millimeters

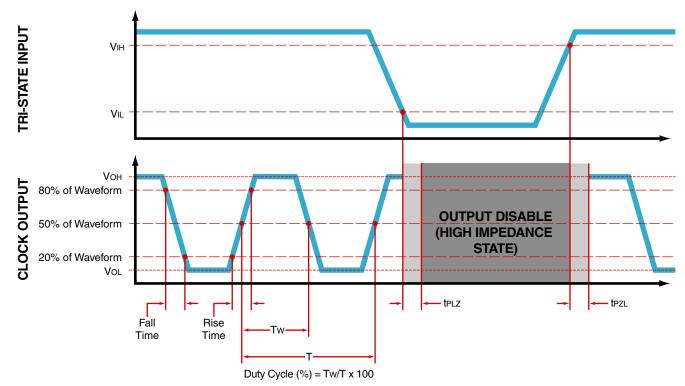


All Tolerances are ±0.1

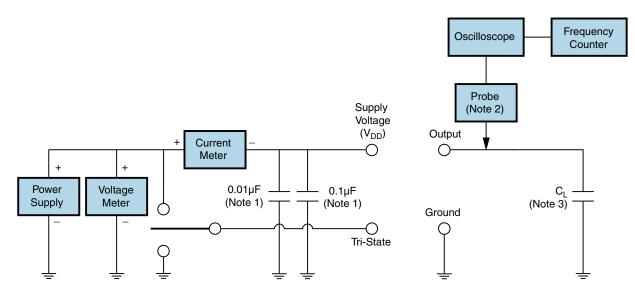
EH4620TTS-24.576M



OUTPUT WAVEFORM & TIMING DIAGRAM



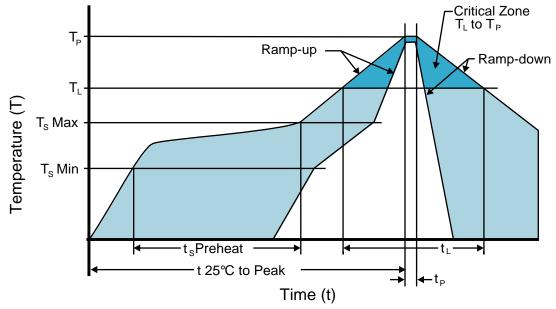
Test Circuit for CMOS Output



- Note 1: An external 0.01µF ceramic bypass capacitor in parallel with a 0.1µF high frequency ceramic bypass capacitor close (less than 2mm) to the package ground and supply voltage pin is required.
- Note 2: A low capacitance (<12pF), 10X attenuation factor, high impedance (>10Mohms), and high bandwidth (>300MHz) passive probe is recommended. Note 3: Capacitance value C_L includes sum of all probe and fixture capacitance.



Recommended Solder Reflow Methods



High Temperature Infrared/Convection

EH4620TTS-24.576M

T_s MAX to T_L (Ramp-up Rate)	3°C/second Maximum
Preheat	
- Temperature Minimum (T _s MIN)	150°C
- Temperature Typical (T _s TYP)	175°C
- Temperature Maximum (T _s MAX)	200°C
- Time (t _s MIN)	60 - 180 Seconds
Ramp-up Rate (T _L to T _P)	3°C/second Maximum
Time Maintained Above:	
- Temperature (T∟)	217°C
- Time (t _L)	60 - 150 Seconds
Peak Temperature (T _P)	260°C Maximum for 10 Seconds Maximum
Target Peak Temperature (T _P Target)	250°C +0/-5°C
Time within 5°C of actual peak (t _p)	20 - 40 seconds
Ramp-down Rate	6°C/second Maximum
Time 25°C to Peak Temperature (t)	8 minutes Maximum
Moisture Sensitivity Level	Level 1



Recommended Solder Reflow Methods

EH4620TTS-24.576M



Low Temperature Infrared/Convection 240°C

T _s MAX to T _L (Ramp-up Rate)	5°C/second Maximum
Preheat	
- Temperature Minimum (Ts MIN)	N/A
- Temperature Typical (T _s TYP)	150°C
- Temperature Maximum (T _s MAX)	N/A
- Time (t _s MIN)	60 - 120 Seconds
Ramp-up Rate (T⊾ to T _P)	5°C/second Maximum
Time Maintained Above:	
- Temperature (T∟)	150°C
- Time (t∟)	200 Seconds Maximum
Peak Temperature (T _P)	240°C Maximum
Target Peak Temperature (T _P Target)	240°C Maximum 1 Time / 230°C Maximum 2 Times
Time within 5°C of actual peak (t _p)	10 seconds Maximum 2 Times / 80 seconds Maximum 1 Time
Ramp-down Rate	5°C/second Maximum
Time 25°C to Peak Temperature (t)	N/A
Moisture Sensitivity Level	Level 1

Low Temperature Manual Soldering

185°C Maximum for 10 seconds Maximum, 2 times Maximum.

High Temperature Manual Soldering

260°C Maximum for 5 seconds Maximum, 2 times Maximum.