ULTRA LOW CAPACITANCE STEERING DIODE ARRAY



DESCRIPTION

The ET720 is a low capacitance and low leakage steering diode array capable of protecting up to 14 high speed data lines. Its ultra low capacitance allows maintenance of signal integrity for high-speed data lines while protecting the circuit ICs from the damage of severe transients. An extremely low leakage current makes the ET720 suitable for battery powered devices.

The ET720 is available in a SO-16 package. This device meets all the applicable voltage immunity standards, including IEC 61000-4-2 (ESD), 61000-4-4 (EFT) and 61000-4-5 (Surge).

FEATURES

- Compatible with IEC 61000-4-2 (ESD): Air 15kV, Contact 8kV
- Compatible with IEC 61000-4-4 (EFT): 40A 5/50ns
- Compatible with IEC 61000-4-5 (Surge): 12A, 8/20μs Level 1(Line-Gnd) & Level 2(Line-Line)
- Provides 14 Lines of Protection
- Low Leakage Current: < 20nA
- Ultra Low Capacitance: 3pF Typical
- RoHS Compliant
- REACH Compliant

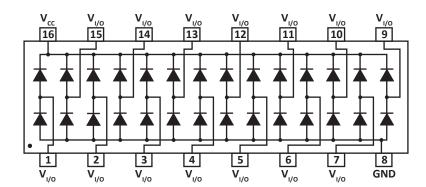
MECHANICAL CHARACTERISTICS

- Molded JEDEC SO-16 Package
- Approximate Weight: 0.15 grams
- Lead-Free Pure-Tin Plating (Annealed)
- Solder Reflow Temperature:
 - Pure-Tin Sn, 100: 260-270°C
- 16mm Tape and Reel Per EIA Standard 481
- Flammability Rating UL 94V-0

APPLICATIONS

- Ethernet 10/100/1000 Base T
- SMART Phones
- Portable Electronics
- · FireWire & USB Interfaces

PIN CONFIGURATION



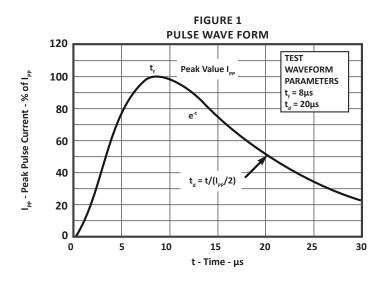
TYPICAL DEVICE CHARACTERISTICS

MAXIMUM RATINGS @ 25°C Unless Otherwise Specified							
PARAMETER	SYMBOL	VALUE	UNITS				
Operating Temperature	T _A	-55 to 150	°C				
Storage Temperature	T _{stg}	-55 to 150	°C				
Continuous Power Dissipation	P _{PC}	145	mW				

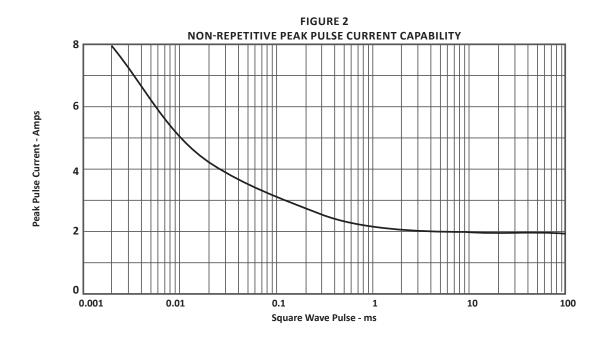
ELECTRICAL CHARACTERISTICS PER LINE @ 25°C Unless Otherwise Specified									
PART NUMBER	REPETITIVE PEAK REVERSE VOLTAGE (Note 1) V RRM VOLTS	TYPICAL FORWARD VOLTAGE 8/20µs @ 1A V _F VOLTS	MAXIMUM PEAK PULSE FORWARD CURRENT @ 8/20μs I _{FM} AMPS	MAXIMUM REVERSE LEAKAGE CURRENT V _{RRM} @ 20V I _R nA	MAXIMUM QUIESCENT SUPPLY CURRENT @ 20V I RQ nA	TYPICAL CAPACITANCE (Note 2) @0V, 1MHz C, pF			
ET720	30	2	12	20	200	3			

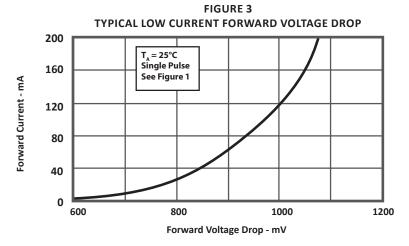
NOTE

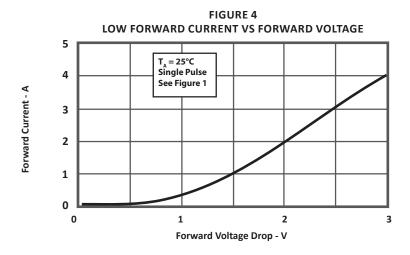
- 1. V_{RRM} is $+V_{CC}$ for pin 16, $-V_{EE}$ for pin 1. 2. Measure C_j between any $V_{I/O}$ pins to ground and divide by 2.



TYPICAL DEVICE CHARACTERISTICS







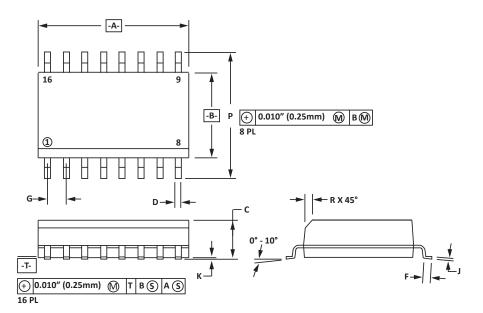


SO-16 PACKAGE INFORMATION

OUTLINE DIMENSIONS								
DIM	MILLIN	1ETERS	INCHES					
	MIN	MAX	MIN	MAX				
А	9.80	10.00	0.386	0.393				
В	3.80	4.00	0.150	0.157				
С	1.35	1.75	0.054	0.068				
D	0.35	0.49	0.014	0.019				
F	0.40	1.25	0.016	0.049				
G	1.27	BSC	0.05	BSC				
J	0.18	0.25	0.007	0.009				
К	0.10	0.25	0.004	0.008				
Р	5.80	6.20	0.229	0.244				
R	0.25	0.50	0.010	0.019				

NOTES

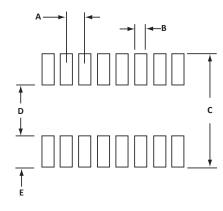
- 1. -T- = Seating plane and datum surface.
- 2. Dimensions "A" and "B" are datum.
- 3. Dimensions "A" and "B" do not include mold protrusion.
- 4. Maximum mold protrusion is 0.015" (0.380mm) per side.
- 5. Dimensioning and tolerances per ANSI Y14.5M, 1982.
- 6. Dimensions are exclusive of mold flash and metal burrs.



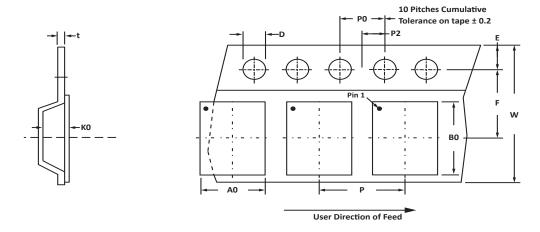
PAD LAYOUT DIMENSIONS								
DIM	MILLIN	IETERS	INCHES					
ווועו	MIN	MAX	MIN	MAX				
Α	1.14	1.40	0.045	0.055				
В	0.64	0.89	0.025	0.035				
С	6.22	-	0.245	-				
D	3.94	4.17	0.155	0.165				
Е	1.02	1.27	0.040	0.050				

NOTES

1. Controlling dimension: inches.



TAPE AND REEL



SPECIFICATIONS												
REEL DIA.	TAPE WIDTH	Α0	В0	ко	D	E	F	w	P0	P2	Р	tmax
178mm (7")	16mm	6.50 ± 0.10	10.30 ± 0.10	2.10 ± 0.10	1.50 ± 0.10	1.75 ± 0.10	3.50 ± 0.05	16.00 ± 0.30	4.00 ± 0.12	2.00 ± 0.10	4.00 ± 0.10	0.25

NOTES

- 1. Dimensions are in millimeters.
- 2. Surface mount product is taped and reeled in accordance with EIA-481.
- 3. Suffix T7 = 7" Reel 1,000 pieces per 16mm tape.
- 4. Suffix T13 = 13" Reel 2,500 pieces per 16mm tape.
- 5. Bulk product shipped in tubes of 48 pieces per tube.
- 6. Marking on Part part number, date code, logo and pin one defined by dot on top of package.

Package outline per document number 06007.R3 1/11.

ORDERING INFORMATION								
BASE PART NUMBER LEADFREE SUFFIX TAPE SUFFIX QTY/REEL REEL SIZE TUBE C								
ET720	-LF	-T7	1,000	7"	48			
ET720	-LF	-T13	2,500	13"	48			

COMPANY INFORMATION

COMPANY PROFILE

ProTek Devices, based in Tempe, Arizona USA, is a manufacturer of Transient Voltage Suppression (TVS) products designed specifically for the protection of electronic systems from the effects of lightning, Electrostatic Discharge (ESD), Nuclear Electromagnetic Pulse (NEMP), inductive switching and EMI/RFI. With over 25 years of engineering and manufacturing experience, ProTek designs TVS devices that provide application specific protection solutions for all electronic equipment/systems.

ProTek Devices Analog Products Division, also manufactures analog interface, control, RF and power management products.

CONTACT US

Corporate Headquarters

2929 South Fair Lane Tempe, Arizona 85282 USA

By Telephone

General: 602-431-8101 Sales: 602-414-5109

Customer Service: 602-414-5114

By Fax

General: 602-431-2288

By E-mail:

Sales: sales@protekdevices.com

Customer Service: service@protekdevices.com
Technical Support: support@protekdevices.com

Web

www.protekdevices.com www.protekanalog.com

COPYRIGHT @ ProTek Devices 2001 - This literature is subject to all applicable copyright laws and is not for resale in any manner.

SPECIFICATIONS: ProTek reserves the right to change the electrical and or mechanical characteristics described herein without notice.

DESIGN CHANGES: ProTek reserves the right to discontinue product lines without notice and that the final judgement concerning selection and specifications is the buyer's and that in furnishing engineering and technical assistance. ProTek assumes no responsibility with respect to the selection or specifications of such products. ProTek makes no warranty, representation or guarantee regarding the suitability of its products for any particular purpose, nor does ProTek assume any liability arising out of the application or use of any product or circuit and specifically disclaims any and all liability without limitation special, consequential or incidental damages.

LIFE SUPPORT POLICY: ProTek Devices products are not authorized for use in life support systems without written consent from the factory.