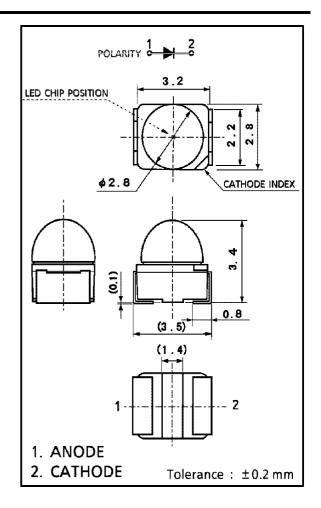
Toshiba TLxH1102 SMT LEDs

Features

3.2 (L) x 2.8 (W) x 3.4 (H) mm Size 2.8 mm Diameter Lens–Top Type InGaAIP Technology (Ultra High Brightness) Low Drive Current High Intensity Light Emission Clear Luminescence is obtained High Operating Temperture Standard Embossed Taping 8 mm Pitch : T10 (500 pcs/reel) Reflow Soldering is possible

Applications

Automotive Use Message Signboard Backlight



Series Line-Up

Part Number	Color	Material		
TLOH1102	Ultra Bright Orange	InGaAIP		
TLRH1102	Ultra Bright Red	InGaAIP		
TLSH1102	Ultra Bright High Efficency Red	InGaAIP		
TLYH1102	Ultra Bright Yellow	InGaAIP		

Maximum Ratings (Ta=25°C)

Part Number	Forward Current	Reverse Voltage VR	Power Dissipation PD	Operating Temperature Topr	Storage Temperature Tstg		
TLOH1102	50	4	125.00	-40 ~ 100	-40 ~ 100		
TLRH1102	50	4	125.00	-40 ~ 100	-40 ~ 100		
TLSH1102	50	4	125.00	-40 ~ 100	-40 ~ 100		
TLYH1102	50	4	125.00	-40 ~ 100	-40 ~ 100		
Unit	mA	V	mW	°C	°C		

Company Headquarters 120 Broadway Menands, New York 12204 Toll Free: 800.984.5337 Fax: 518.432.7454



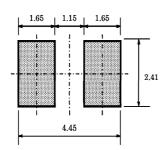
West Coast Sales Office 950 South Coast Drive, Suite 265 Costa Mesa, California 92626 Toll Free: 800.984.5337 Fax: 714.850.9314

Toshiba TLxH1102 SMT LEDs

Part Number	PWL nm λP	Material	View Angle	Luminous Intensity Iv			Forward Voltage VF				Rev Current		
			2 θ1/2	min.	typ.	max.	IF@	min.	typ.	max.	IF@	max.	VR@
TLOH1102	612	InGaAlP	56 [°]	272.00	650.00	_	20mA	-	2.10	2.50	20mA	50	4V
TLRH1102	644	InGaAlP	56 [°]	85.00	320.00	-	20mA	-	1.90	2.50	20mA	50	4V
TLSH1102	623	InGaAlP	56 [°]	153.00	600.00	_	20mA	-	2.10	2.50	20mA	50	4V
TLYH1102	590	InGaAlP	56 [°]	153.00	480.00	-	20mA	-	2.10	2.50	20mA	50	4V
-	nm	-	deg		mcd		-		۷		-	μ Α	-

Electrical and Optical Characteristics (Ta=25°C)

Recommended soldering pattern



(Unit in mm)

NOTICE:

- TOSHIBA is continually working to improve the quality and reliability of its products. Nevertheless, semiconductor devices in general can malfunction or fail due to their inherent electrical sensitivity and vulnerability to physical stress. It is the responsibility of the buyer, when utilizing TOSHIBA products, to comply with the standards of safety in making a safe design for the entire system, and to avoid situations in which a malfunction or failure of such TOSHIBA products could cause loss of human life, bodily injury or damage to property.
- In developing your designs, please ensure that TOSHIBA products are used within specified operating ranges as set forth in the most recent TOSHIBA products specifications. Also, please keep in mind the precautions and conditions set forth in the "Handling Guide for Semiconductor Devices," or "TOSHIBA Semiconductor Reliability Handbook" etc..
- The TOSHIBA products listed in this document are intended for usage in general electronics applications (computer, personal equipment, office equipment, measuring equipment, industrial robotics, domestic appliances, etc.). These TOSHIBA products are neither intended nor warranted for usage in equipment that requires extraordinarily high quality and/or reliability or a malfunction or failure of which may cause loss of human life or bodily injury ("Unintended Usage"). Unintended Usage include atomic energy control instruments, airplane or spaceship instruments, transportation instruments, traffic signal instruments, combustion control instruments, medical instruments, all types of safety devices, etc.. Unintended Usage of TOSHIBA products listed in this document shall be made at the customer's own risk.
- Gallium arsenide (GaAs) is a substance used in the products described in this document. GaAs dust and fumes are toxic. Do not break, cut or pulverize the product, or use chemicals to dissolve them. When disposing of the products, follow the appropriate regulations. Do not dispose of the products with other industrial waste or with domestic garbage.
- The information contained herein is presented only as a guide for the applications of our products. No responsibility is assumed by TOSHIBA CORPORATION for any infringements of intellectual property or other rights of the third parties which may result from its use. No license is granted by implication or otherwise under any intellectual property or other rights of TOSHIBA CORPORATION or others.
- The information contained herein is subject to change without notice.

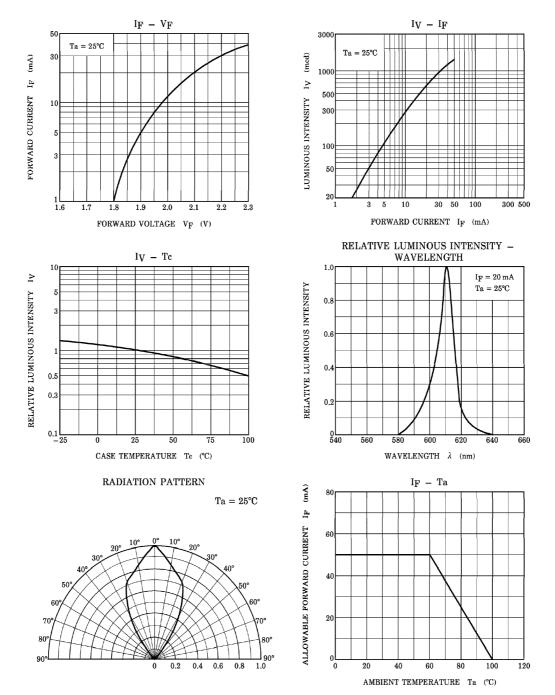
Company Headquarters 120 Broadway Menands, New York 12204 Toll Free: 800.984.5337 Fax: 518.432.7454



West Coast Sales Office 950 South Coast Drive, Suite 265 Costa Mesa, California 92626 Toll Free: 800.984.5337 Fax: 714.850.9314

Toshiba TLxH1102 SMT LEDs

TLOH1102 Graphs



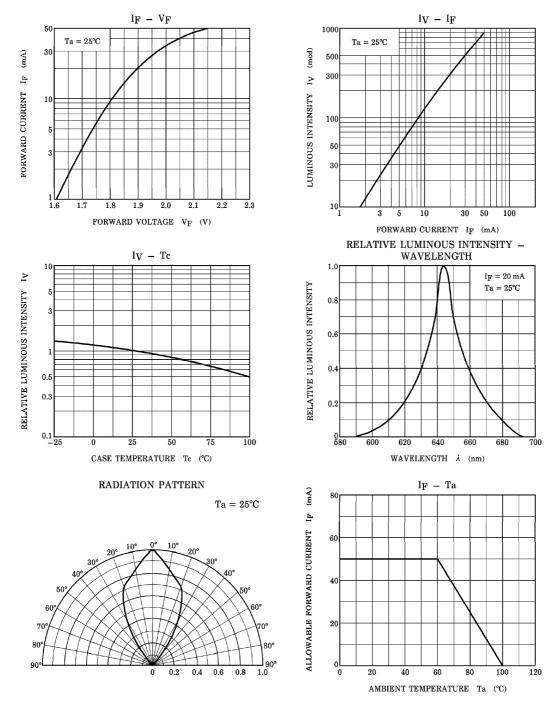
Company Headquarters 120 Broadway Menands, New York 12204 Toll Free: 800.984.5337 Fax: 518.432.7454



West Coast Sales Office 950 South Coast Drive, Suite 265 Costa Mesa, California 92626 Toll Free: 800.984.5337 Fax: 714.850.9314

Toshiba TLxH1102 SMT LEDs

TLRH1102 Graphs



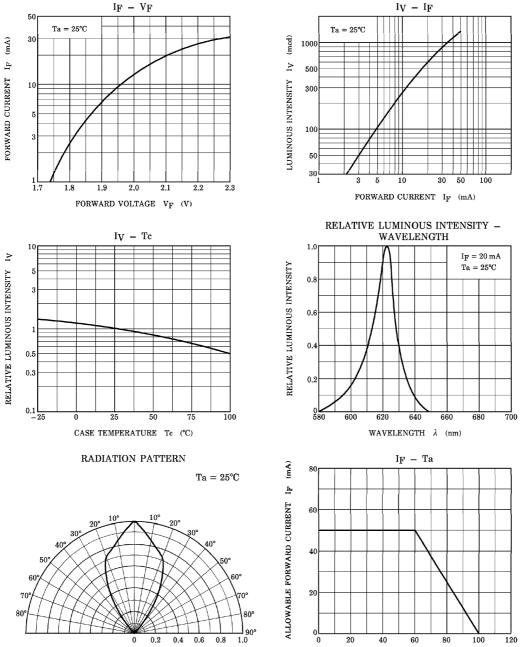
Company Headquarters 120 Broadway Menands, New York 12204 Toll Free: 800.984.5337 Fax: 518.432.7454



West Coast Sales Office 950 South Coast Drive, Suite 265 Costa Mesa, California 92626 Toll Free: 800.984.5337 Fax: 714.850.9314

Toshiba TLxH1102 SMT LEDs

TLSH1102 Graphs



AMBIENT TEMPERATURE Ta (°C)

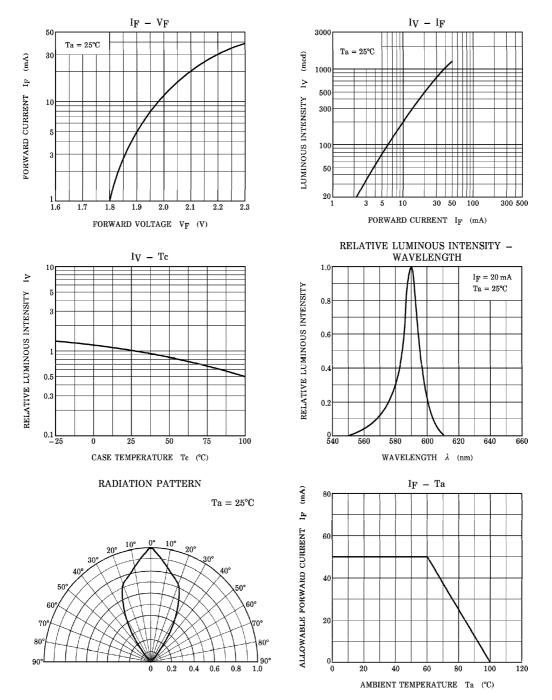
Company Headquarters 120 Broadway Menands, New York 12204 Toll Free: 800.984.5337 Fax: 518.432.7454



West Coast Sales Office 950 South Coast Drive, Suite 265 Costa Mesa, California 92626 Toll Free: 800.984.5337 Fax: 714.850.9314

Toshiba TLxH1102 SMT LEDs

TLYH1102 Graphs



Company Headquarters 120 Broadway Menands, New York 12204 Toll Free: 800.984.5337 Fax: 518.432.7454



West Coast Sales Office 950 South Coast Drive, Suite 265 Costa Mesa, California 92626 Toll Free: 800.984.5337 Fax: 714.850.9314