

Models

Single output

Series AMEPR10D-AZ

up to 0.7A | AC-DC / DC-DC LED driver



FEATURES:

- AC-DC or DC-DC Constant current LED Driver Over Temperature Protection
- Input range 90-264VAC/47-440Hz
- High Efficiency up to 82%
- Operating temperature -20 to 80°C
- The THD < 20%

- IP20 and IP67 Case
- Active PFC with TRIAC dimmable®
- SCP, Over Load Protection
- Leading or Trailing Edge Triac







Model	Max Output Power (W) ^①	Output Voltage Range (V)	No Load Output Voltage (V max.)	Output Current (A)	Input Voltage (VAC/Hz)	Input Voltage (VDC)	Efficiency (%)
AMEPR10D-5020AZ ^{+Suffix} ②	10	36-50	62	0.2	90-264/47-440	120-370	82
AMEPR10D-4025AZ ^{+Suffix} ②	10	30-40	62	0.25	90-264/47-440	120-370	82
AMEPR10D-3630AZ ^{+Suffix} ②	10.8	24-36	52	0.3	90-264/47-440	120-370	81
AMEPR10D-3035AZ ^{+Suffix} ②	10.5	15-30	34	0.35	90-264/47-440	120-370	81
AMEPR10D-1564AZ ^{+Suffix} ②	9.6	8-15	23	0.64	90-264/47-440	120-370	80
AMEPR10D-1270AZ ^{+Suffix} ②	8.4	8-12	23	0.7	90-264/47-440	120-370	79

① Exceeding the maximum output power will permanently damage the converter

^② Model Nomenclature for Ordering:	
Add Suffix "-UD"	Universal AC input 90-264VAC(no TRIAC dimming with this option),IP20
Add Suffix "-UW"	Universal AC input 90-264VAC(no TRIAC dimming with this option),IP67
Add Suffix "-110D"	AC input 90-135VAC, IP20
Add Suffix "-110W"	AC input 90-135VAC, IP67
Add Suffix "-220D"	AC input 180-264VAC, IP20
Add Suffix "-220W"	AC input 180-264VAC, IP67

NOTE: All specifications in this datasheet are measured at an ambient temperature of 25°C, humidity<75%, nominal input voltage and at rated output load unless otherwise specified.

Input Specifications

Parameters	Conditions	Typical	Maximum	Units	
	115VAC	8		۸	
Inrush current <2ms	230VAC	15		Α	
Laskana aumant	115VAC	0.2		Л	
Leakage current	230VAC	0.25		mA	
AC current	115VAC	0.23		Δ	
	230VAC	0.1		Α	
Device Footon	115VAC		0.9		
Power Factor	230VAC	0.9			
External fuse (slow blow)			250V/1A		
Start up time		200		ms	

Output Specifications

Parameters	Conditions	Typical	Maximum	Units
Current accuracy		±5		%
Line regulation	LL-HL	±7		%
Load regulation	0-100% load	±5		%
Ripple & Noise 3	20MHz Bandwidth	1		V p-p
Hold-up time		1		ms
Minimum Load Voltage	See the models table			

③ Tested with 0.1μF (M/C) or (C/C) and 47μF (E/C) parallel capacitors at the end.

www.aimtec.com Tel: +1 514 620 2722 Toll free: + 1 888 9 AIMTEC (9246832)



Series AMEPR10D-AZ up to 0.7A | AC-DC / DC-DC LED driver

Isolation Specifications

Parameters	Conditions	Typical	Maximum	Units
Tested I/O voltage	3sec		3000	VAC
Isolation Resistance		>1000		ΜΩ

General Specifications

Parameters	Conditions	Typical	Maximum	Units		
Switching frequency		65		KHz		
Over load protection		110% of lout				
Over voltage protection		110% of Vout				
Short circuit protection		Continuous				
Short circuit restart		Auto recovery				
Over temperature protection		>105°C				
Operating temperature	With derating over 55°C	-20 to +80		°C		
Maximum case temperature			100	°C		
Storage temperature		-40 to +95		°C		
Temperature coefficient		±0.02		% /°C		
Cooling		Free air convection				
Humidity			95	% RH		
Case material	Plastic					
Wires	UL1015 20AWG * 10CM					
Weight	IP20 120			0		
vveigrit		IP67 240		g		
Dimensions (L X H X W)	133 x 33 x 30mm (5.24 x 1.30 x 1.18 inch)					
MTBF	>400,000 hrs (MIL-HDBK-217F at +25°C)					

Environment Approval

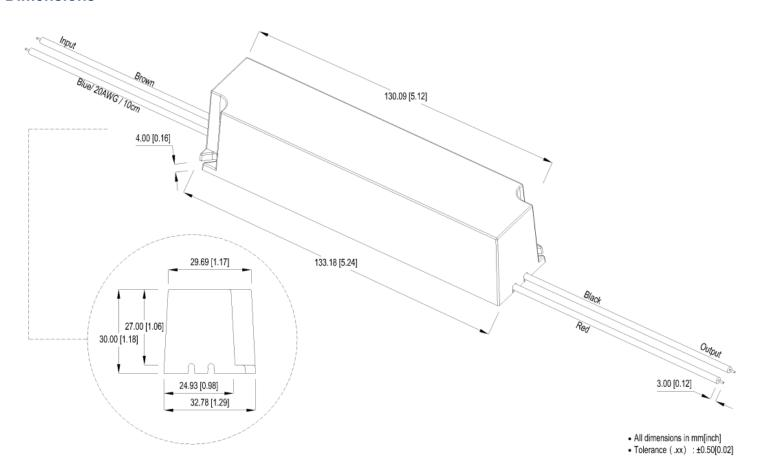
Test	Parameters	Conditions
	Wave form	Half sine wave
	Acceleration amplitude	5gn
Shock	Bump duration	30 ms
	Converter operation	Before and after test, body mounted (on chassis)
	Number of bumps	18 (3 in each direction for every axis)
	Test mode	Sweep sine, 10-100Hz, speed 0.05Hz/s
Vibration	Displacement	1 mm
	Acceleration	3g, 3 loops 30min one cycle, 3h total, every axis tested
	Converter operation	Before and after test, body mounted (on chassis)

Safety Specifications

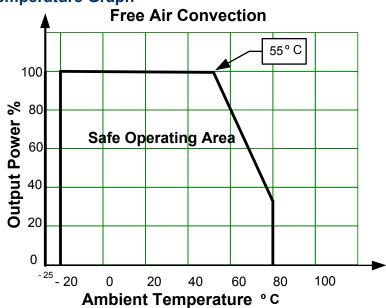
Parameters				
Agency approvals	cULus, CE, FCC			
Standards	EN61347-1, EN61347-2-13, IEC62384, UL8750, UL60950-1, EN55015, EN55024			
	Radiated and Conducted Emission	FCC Part 15 Subpart B, Class B, ANSI C63.4:2003		
	EMI - Conducted and radiated emission	EN 55022		
	Harmonic Current Emissions	IEC/EN 61000-3-2, (EN60555-2)		
Standards	Voltage fluctuations and flicker	IEC/EN 61000-3-3, (EN60555-3)		
	Electrostatic Discharge Immunity	IEC 61000-4-2		
	RF, Electromagnetic Field Immunity	IEC 61000-4-3		
	Electrical Fast Transient/Burst Immunity	IEC 61000-4-4		
	Surge Immunity	IEC 61000-4-5		
	RF, Conducted Disturbance Immunity	IEC 61000-4-6		
	Power frequency Magnetic Field Immunity	IEC 61000-4-8		
	Voltage dips, Short Interruptions Immunity	IEC 61000-4-11		



Dimensions



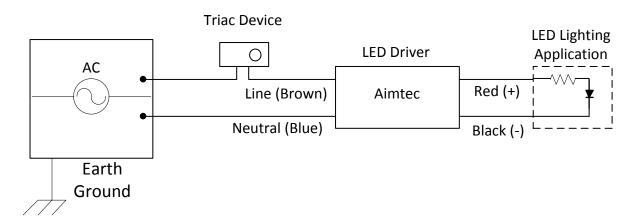
Temperature Graph



www.aimtec.com



Triac Dimming Feature



Triac Dimming Notes:

A- The triac device can be installed on either Line or Neutral B- Aimtec LED drivers have been designed to function with a wide range of available Triac devices, however the following list of Triac devices have been tested and are recommended by Aimtec.

1) Company: LUTRON

Series: SKYLARK

Model: SF-10P-WH (input voltage: 120Vac) Model: SF-12P-277-WH (input voltage 277Vac)

2) Company LUTRON

Series: DIVA

Model: DVF-103P-WH (input voltage: 120Vac) Model: DVF-103P-277-WH (input voltage: 277Vac)

3) Company BERKER

Model: 2867 10 (input voltage:230Vac)

If the power voltage range is 90~135Vac, triac suggested use model SF-10P-WH or DVF-103P-WH.

If the power voltage range is 180~260Vac, triac suggested use model SF-12P-277-WH or DVF-103P-277-WH.

NOTE: 1. Datasheets are updated as needed and as such, specifications are subject to change without notice. Once printed or downloaded, datasheets are no longer controlled by Aimtec; refer to www.aimtec.com for the most current product specifications. 2. Product labels shown, including safety agency certifications on labels, may vary based on the date manufactured. 3. Mechanical drawings and specifications are for reference only. 4. All specifications are measured at an ambient temperature of 25°C, humidity<75%, nominal input voltage and at rated output load unless otherwise specified.5. Aimtec may not have conducted destructive testing or chemical analysis on all internal components and chemicals at the time of publishing this document. CAS numbers and other limited information are considered proprietary and may not be available for release. 5. This product is not designed for use in critical life support systems, equipment used in hazardous environments, nuclear control systems or other such applications which necessitate specific safety and regulatory standards other the ones listed in this datasheet.

Tel: +1 514 620 2722 www.aimtec.com (9246832)F 052.1e R3.F 4 of 4 North America only