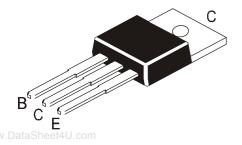




An ISO/TS 16949, ISO 9001 and ISO 14001 Certified Company

PNP SILICON POWER TRANSISTOR

CSB834 TO-220



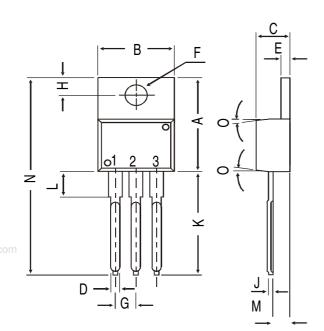
Audio Frequency Power Amplifier Applications. Complementary CSD880

ABSOLUTE MAXIMUM RATINGS(Ta=25deg C)

DESCRIPTION	SYMBOL	VALUE	UNIT
Collector -Base Voltage	VCBO	60	V
Collector -Emitter Voltage	VCEO	60	V
Emitter- Base Voltage	VEBO	7.0	V
Collector Current	IC	3.0	Α
Base Current	IB	0.5	Α
Power Dissipation @ Ta=25 deg C	PC	1.5	W
Power Dissipation @ Tc=25 deg C		30	W
Junction Temperature	Tj	150	deg C
Storage Temperature Range	Tstg	-55 to +150	deg C

Storage reinperature Range	1319		00 10 1 10	JU		acg C
ELECTRICAL CHARACTERISTICS (Ta=25 deg C Unless Otherwise Specified)						
DESCRIPTION	SYMBOL	TEST CONDITION	MIN	TYP	MAX	UNIT
Collector Cut off Current	ICBO	VCB=60V, IE=0	-	-	100	uA
Emitter Cut off Current	IEBO	VEB=7V, IC=0	-	-	100	uA
Collector Emitter Voltage	VCEO	IC=50mA, IB=0	60	-	-	V
DC Current Gain	hFE	IC=0.5A, VCE=5V	60	-	200	
		IC=3A, VCE=5V	20	-	-	
Collector Emitter Saturation Voltage	VCE(Sat)	IC=3A, IB=0.3A	-	-	1.0	V
Base Emitter on Voltage	VBE(on)	IC=0.5A, VCE=5V	-	-	1.0	V
Dynamic Characteristics						
Transition Frequency	ft	VCE=5V,IC=0.5A,	-	9.0	-	MHz
Collector Output Capacitance	Cob	VCB=10V, IE=0	-	150	-	pF
		f=1MHz				
Switching Time						
Turn-0n Time	ton	VCC=30V,	-	0.4	-	us
Storage Time	tstg	IB1=IB2=0.2A,	-	1.7	-	us
Fall Time	tf	Pulse Width=20us	-	0.5	-	us
		Duty Cycle=1%				
hFE CLASSIFICATION:- O : 60 -120, Y : 100 -200						

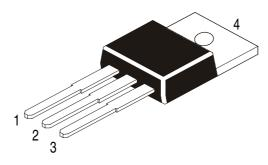
TO-220 Plastic Package



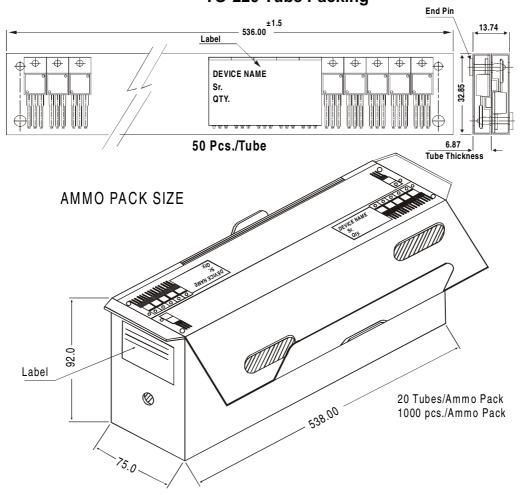
	DIM	MIN.	MAX.
diminsions in mm.	Α	14.42	16.51
	В	9.63	10.67
	С	3.56	4.83
	D	_	0.90
	Е	1.15	1.40
	F	3.75	3.88
	G	2.29	2.79
	Н	2.54	3.43
	J	_	0.56
	K	12.70	14.73
	L	2.80	4.07
	M	2.03	2.92
dimi	N	_	31.24
₩ W	0	DE	G 7

PIN CONFIGURATION

- 1. BASE
- 2. COLLECTOR
- 3. EMITTER
- 4. COLLECTOR



TO-220 Tube Packing



Packing Detail

PACKAGE	STANDARD PACK		INNER CARTON BOX		OUTER CARTON BOX		
	Details	Net Weight/Qty	Size	Qty	Size	Qty	Gr Wt
T0-220 / FP	200 pcs/polybag 50 pcs/tube		3" x 7.5" x 7.5" 3.5" x 3.7" x 21.5"		17" x 15" x 13.5" 19" x 19" x 19"	16.0K 10.0K	36 kgs 29 kgs

Notes

www.DataSheet4II.com

Disclaimer

The product information and the selection guides facilitate selection of the CDIL's Discrete Semiconductor Device(s) best suited for application in your product(s) as per your requirement. It is recommended that you completely review our Data Sheet(s) so as to confirm that the Device(s) meet functionality parameters for your application. The information furnished on the CDIL Web Site/CD are believed to be accurate and reliable. CDIL however, does not assume responsibility for inaccuracies or incomplete information. Furthermore, CDIL does not assume liability whatsoever, arising out of the application or use of any CDIL product; neither does it convey any license under its patent rights nor rights of others. These products are not designed for use in life saving/support appliances or systems. CDIL customers selling these products (either as individual Discrete Semiconductor Devices or incorporated in their end products), in any life saving/support appliances or systems or applications do so at their own risk and CDIL will not be responsible for any damages resulting from such sale(s).

CDIL strives for continuous improvement and reserves the right to change the specifications of its products without prior notice.



CDIL is a registered Trademark of
Continental Device India Limited
C-120 Naraina Industrial Area, New Delhi 110 028, India.
Telephone + 91-11-2579 6150, 5141 1112 Fax + 91-11-2579 5290, 5141 1119
email@cdil.com www.cdilsemi.com