Compact Fluorescent

LX120 - LX120W

H.I.D light sources

LX124 - LX124W

Remote ballast

20"

## **Specification**

2

5

6

8

9

## LX120W . LX124W

All exposed cast aluminum components are made of non corrosive pure aluminum copper free (Aluminum is less than .1% copper content.#356 alloy.

Finish: All polyester powder baked coatings preceded with a 5 baths preparation process. Meets military grade MIL-C781706 with a 2000 hours salt spray test.

- Pulse rated medium base porcelain socket.
- 75W/600V thermoplastic compact fluorescent socket.
- One-piece molded silicone gasket with memory retention.
- High power factor CWA ballast. Or 98% P.F.electronic smart ballast with end of life detection for compact fluorescent.
- All stainless steel hardware.
- All Moving and removable parts are sealed with a memory retention silicone gasket.
- Cast aluminum swing out hinge mechanism for quick maintenance access
- 1 Cast aluminum plate . Secures to the wall with an 11 ga.
- galvanized mounting plate . 2"x4" extruded aluminum mounting arm support with integral compact fluorescent electronic ballast.
- 3 One piece copper free cast aluminum pyramid housing.
- 4 Standard specular multi facet reflector, with type V light distribution.
- 5 Tempered frosted glass for luminous faces.
- 6 Hinge frame slider allowing to keep the luminaire lens frame in open position during maintenance.
- Clear tempered glass lens.
- Stainless steel captive hexagonal cap screws
- -Cast aluminum sealed removable regressed glass frame, with perimeter memory retention embedded silicone gasket.

CFL Light sources enclosed pyramid housing.

LX120W: Wall mount

Pole mount. (With ACA2 or ACW2 attachments) LX120: Fits with 4 or 5" dia. poles.

H.I.D Light sources enclosed pyramid housing. LX124W: Wall mount (H.I.D.) remote ballast. LX124: Pole mount.: (H.I.D.) Ballast in pole.

Fits with 5" dia. poles only (With ACA2 or ACW2 attachments)

# Certification

Mounting

### Mounting

UL. Wet Location.

Max.weight: 22 lbs.

Installation: Mounts over a standard 4" octagonal electrical box with 3 1/2" c/c mounting holes. (by others ) additional separate mounting holes are provided with wall plate

Hinged lens

Optional attachments

LX120 & LX124 Are designed to fit

with optional ACA2 or

ACW2 Attachments.

LX120 ACA2

LX124 ACA2 Refer to pages

**LX120 ACW2** 

LX124 ACW2

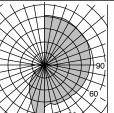
54/146 for details

frame

Pole mount

Wall mount

## **Photometry**



Separate updated technical specification sheets with related models and light sources with I.E.S formatted photometry are available on

www.luminis.com.

For options details and specifications, please refer to pages 42 -54-72

### Mounting Voltage Model# Light source selection **Finish Options** LX120 LX120W **Accessories** 120 V Standard factory Mounting (Refer to color chart) RL3: Type III semi specular attachments **LX124W** prewired Standard selection (If no voltage is specified) reflector. MH (ED17) CF (Gx24q) ☐ ACA2 (Single lamps only.) □ LX120 For other voltages, please \_\_ RL4: ☐ ACW2 Forward Throw type specify with catalog number. BKT: Jet black Single lamp IV distribution ☐ \*LX124 □ BZT: Bronze ☐ ACA2 RL3 is available with □ F142 H.I.D. ☐ M150 LX124 only. ☐ ACW2 GRT: Titanium gray □ F157 RL4 is available with LX120 & <u></u> □ M175 □ 208 V □ DGT: Gun metal □ F170 LX124 series single lamp only) ☐ 240 V ☐ CHT: Champagne **Electrical HPS (ED17)** CF (Gx24q) □ 277 V 120/277V photo cell Wall mount PH1: ■ LX120W ☐ 347 V GNT: Forest green ☐ H70 Two lamp PH2: 347V photo cell <u>a</u>□ H100 ■ EM42S: 1 lamp (26/32/42W) Optional colors Wall mount F226 □ \*LX124W EM battery ☐ H150 ■ CS: Custom color COMP. FLUO. Remote With LX120W only F232 H.I.D.ballast ☐ RAL: RAL# color F242 Smart ballast 120/277 Note: EM optional battery test switch and pilot lamp are installed ☐ 347 V (To specify) remotely. (Refer to page 72) \* LX120 & LX124 Series require a 5" O.D. pole ( Please refer to page 146)

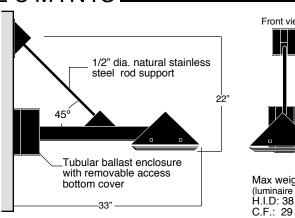
luminaires may be altered for design improvements or discontinued without prior notice.

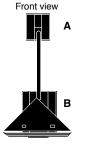
LUMINIS [ USA ] - 3555 NW 53rd Court, Fort Lauderdale, FL.33309 LUMINIS [ Canada ] - 87 C Brunswick D.D.O. Q.C. Canada H9B 2J5 Tel: 954 .717 .4155 Fax: 954 • 717 • 4157 Toll free: 888 .401 .6999

Web: www.luminis.com Sept. 2006 Rev: Feb.2007

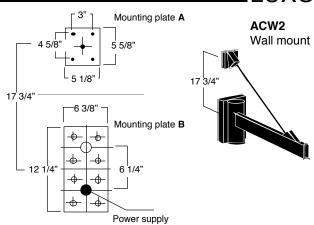
# LUMINIS

# OPTIONAL MOUNTING AND ACCESSORIES | UXOR





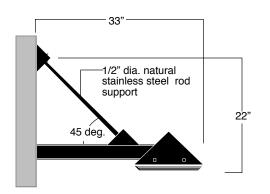
Max weight: (luminaire included) H.I.D: 38 lbs. C.F.: 29 lbs




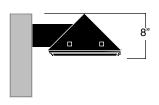
LX120-ACW2 LX124-ACW2

**Compact fluorescent** H.I.D

Extruded aluminum wall mounted adaptor . 5" dia.x 12 3/4" lg. tubular ballast enclosure with removable cover for access to ballast tray. Cast aluminum wall mounted plate. 1/2" dia.stainless steel rod support. Extruded arm and all other parts are painted same color as luminaire .







Compatible poles listing.

LX150-PC LX150-PH

Compact fluorescent H.I.D

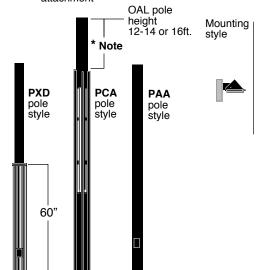
Extruded aluminum side pole mounting adaptor. 2" X 4" Extruded arm and all other parts are painted same color as luminaire..

### LX120-ACA2 -Compact fluorescent LX124-ACA2 H.I.D

E.P.A.: 2.0

Extruded aluminum side pole mounting adaptor. 1/2" dia. stainless steel natural rod support. Extruded arm and all other parts are painted same color as luminaire.

\* Note: 36" extension with ACA2 attachment 24" extension with LX150PC / LX150PH attachment



## Post side mount for LX150PC

(For Luxor Compact Fluoresecnt.)

4"O.D.	5"O.D.	4"O.D.	4"O.D.
PAA410-APC	PAA510-APC		PXD10-APC
PAA412-APC	PAA512-APC	PCA12-APC	PXD12-APC
PAA414-APC	PAA514-APC	PCA14-APC	PXD14-APC
PAA416-APC	PAA516-APC	PCA16-APC	PXD16-APC
PAA418-APC	PAA518-APC		PXD18-APC
PAA420-APC	PAA520-APC		PXD20-APC

Post side mount for LX150PH (For Luxor HID.)

5"O.D.	Pole height
PAA510-APC	10 ft
PAA512-APC	12 ft
PAA514-APC	14 ft
PAA516-APC	16 ft
PAA518-APC	18 ft
PAA520-APC	20 ft

Post side mount with ACA2 attachment accessory

Mounting style

Post top mounting for LX120-ACA2 and LX124-ACA2

PAA514-ACA	14 ft
PAA516-ACA	16 ft
PAA518-ACA	18 ft
PAA520-ACA	20 ft

For poles details and specification, please refer to pages 140 to 144

luminaires may be altered for design improvements or discontinued without prior notice

LUMINIS [ USA ] - 3555 NW 53rd Court, Fort Lauderdale, FL.33309 LUMINIS [ Canada ] - 87 C Brunswick D.D.O. Q.C. Canada H9B 2J5 Tel: 954 .717 .4155 Fax: 954 • 717•4157

Toll free: 888 .401 .6999

Web: www.luminis.com Sept. 2006 Rev: Feb.2007