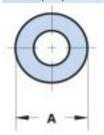
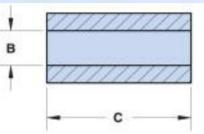
# Fair-Rite Products Corp. Your Signal Solution®

Fair-Rite Products Corp. PO Box J.One Commercial Row, Wallkill, NY 12589-0288 Phone: (888) 324-7748 www.fair-rite.com

#### Fair-Rite Product's Catalog Part Data Sheet, 2673000801 Printed: 2010-11-09









| Part Number:     | 2673000801                               |
|------------------|--|
| Frequency Range: | Lower Frequencies < 50 MHz (73 material) |
| Description:     | 73 SHIELD BEAD                           |
| Application:     | Suppression Components                   |
| Where Used:      | Board Component                          |
| Part Type:       | EMI Suppression Beads                    |
| Preferred Part:  | $\checkmark$                             |

#### **Mechanical Specifications**

Weight: 1.400 (g)

## Part Type Information

Fair-Rite offers a broad selection of ferrite EMI suppression beads with guaranteed minimum impedance specifications.

-Beads with a '1' as the last digit of the part number are not burnished. Parts that are burnished to break the sharp edges have a '2' as the last digit.

-Upon request beads can be supplied with a Parylene coating. The last digit of the Parylene coated part is a '4'. The minimum coating thickness beads is 0.005 mm (.0002").

-The column 'H (Oe)' gives for each bead the calculated dc bias field in oersted for 1 turn and 1 ampere direct current. The actual dc H field in the application is this value of 'H' times the actual NI (ampere-turn) product. For the effect of the dc bias on the impedance of the bead material, see figures 18-23 in the application note www.fair-rite.com/newfair/pdf/CUP%20Paper.pdf document for 'How to choose Ferrite Components for EMI Suppression.

-Suppression beads are controlled for impedances only. The impedances listed are typical values. Minimum impedance values are specified for the + marked frequencies. The minimum guaranteed impedance is the listed typical impedance less 20%.

-Single turn impedance tests for 73 and 43 material beads are performed on the 4193A Vector Impedance Analyzer. The 61 material beads are tested on the 4191A RF Impedance Analyzer. Beads are tested with the shortest practical wire length.

-Preferred beads are the suggested choice for new designs. Samples are readily available and orders have typically shorter lead times than other beads. For any EMI suppression bead requirement not listed here, feel free to contact our customer service for availability and pricing.

-The 'C' dimension, the bead length, can be modified to suit specific applications.

-Our 'Shield Bead Kit' (part number 0199000019) contains a selection of these beads.

-Explanation of Part Numbers: Digits 1&2 = product class, 3&4 = material grade and last digit 1= not burnished, 2 = burnished and 4 = Parylene coated.

Fair-Rite Products Corp. Your Signal Solution®

Ferrite Components for the Electronics Industry Fair-Rite Products Corp. PO Box J.One Commercial Row, Wallkill, NY 12589-0288 Phone: (888) 324-7748 www.fair-rite.com Fair-Rite Product's Catalog Part Data Sheet, 2673000801 Printed: 2010-11-09



#### **Mechanical Specifications**

| Dim | mm   | mm    | nominal | inch  |
|-----|------|-------|---------|-------|
|     |      | tol   | inch    | misc. |
| А   | 7.50 | ±0.25 | 0.296   | -     |
| В   | 2.25 | +0.25 | 0.094   | -     |
| С   | 7.55 | ±0.25 | 0.297   | -     |
| D   | -    | -     | -       | -     |
| Е   | -    | -     | -       | -     |
| F   | -    | -     | -       | -     |
| G   | -    | -     | -       | -     |
| Н   | -    | -     | -       | -     |
| J   | -    | -     | -       | -     |
| K   | -    | -     | -       | -     |

### **Electrical Specifications**

| Typical Impedance ( $\Omega$ ) |      |  |
|--------------------------------|------|--|
| 1 MHz                          | 23   |  |
| 5 MHz                          | 55.5 |  |
| 10 MHz+                        | 48   |  |
| 25 MHz+                        | 45   |  |

| Electrical Properties |      |
|-----------------------|------|
| H(Oe)                 | 1.00 |

### Land Patterns

| V | W<br>ref | Х | Y | Z |
|---|----------|---|---|---|
| - | -        | - | - | - |
| - | -        | - | - | - |

#### Winding Information

| Turns  | Wire | 1st Wire | 2nd Wire |
|--------|------|----------|----------|
| Tested | Size | Length   | Length   |
| -      | -    | -        | -        |

#### **Reel Information**

| Tape Width | Pitch | Parts 7 " | Parts 13 " | Parts 14 " |
|------------|-------|-----------|------------|------------|
| mm         | mm    | Reel      | Reel       | Reel       |
| -          | -     | -         | -          | -          |

#### Package Size

| Pł  | g Size |
|-----|--------|
| -   |        |
| (-) |        |

#### **Connector Plate**

| # Holes | # Rows |
|---------|--------|
| -       | -      |

Legend

+ Test frequency

Preferred parts, the suggested choice for new designs, have shorter lead times and are more readily available.

The column H(Oe) gives for each bead the calculated dc bias field in oersted for 1 turn and 1 ampere direct current. The actual dc H field in the application is this value of H times the actual NI (ampere-turn) product. For the effect of the dc bias on the impedance of the bead material, see figures 18-23 in the application note How to choose Ferrite Components for EMI Suppression.

A ½ turn is defined as a single pass through a hole.

I/A - Core Constant

A<sub>e</sub>: Effective Cross-Sectional Area

 $A_{I}$  - Inductance Factor  $\left(\frac{L}{N^{2}}\right)$ 

N/AWG - Number of Turns/Wire Size for Test Coil

I e: Effective Path Length

Ve: Effective Core Volume

NI - Value of dc Ampere-turns




Fair-Rite Product's Catalog Part Data Sheet, 2673000801 Printed: 2010-11-09



## **Ferrite Material Constants**

| Specific Heat  | 0.25 cal/g/ºC                          |
|--|--|
| Thermal Conductivity                                 | 10x10 <sup>-3</sup> cal/sec/cm/°C      |
| Coefficient of Linear Expansion                      | 8 - 10x10 <sup>-6</sup> /°C            |
| Tensile Strength                                     | 4.9 kgf/mm <sup>2</sup>                |
| Compressive Strength                                 | 42 kgf/mm <sup>2</sup>                 |
| Young's Modulus                                      | 15x10 <sup>3</sup> kgf/mm <sup>2</sup> |
| Hardness (Knoop)                                     | 650                                    |
| Specific Gravity                                     | $\approx$ 4.7 g/cm <sup>3</sup>        |
| The above quoted properties are typical for Fair-Rit | e MnZn and NiZn ferrites.              |

See next page for further material specifications.



Fair-Rite Products Corp. PO Box J,One Commercial Row, Wallkill, NY 12589-0288 Phone: (888) 324-7748 www.fair-rite.com

A MnZn ferrite, supplied only in small cores, to suppress conducted EMI frequencies below 50 MHz.

EMI suppression beads, beads on leads, SM beads, and multi-aperture cores are all available in 73 material.

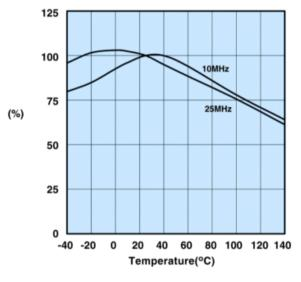
#### Fair-Rite Product's Catalog Part Data Sheet, 2673000801 Printed: 2010-11-09



#### 73 Material Characteristics:

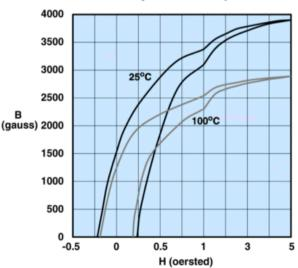
| Property  | Unit    | Symbol   | Value             |
|---|---------|----------|-------------------|
| Initial Permeability<br>@ B < 10 gauss                        |         | μ        | 2500              |
| Flux Density  | gauss   | В        | 3900              |
| @ Field Strength  | oersted | н        | 5                 |
| Residual Flux Density   | gauss   | B,       | 1500              |
| Coercive Force  | oersted | He       | 0.24              |
| Loss Factor   | 10-6    | tan δ/μ, | 10                |
| @ Frequency   | MHz     |          | 0.1               |
| Temperature Coefficient of<br>Initial Permeability (20 -70°C) | %/°C    |          | 0.65              |
| Curie Temperature   | °C      | Tc       | >160              |
| Resistivity   | Ωcm     | ρ        | 1x10 <sup>2</sup> |

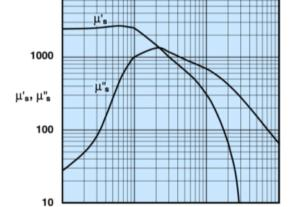
#### Percent of Original Impedance vs. Temperature



Measured on a 2673000301 using the HP4291A.

Hysteresis Loop





106

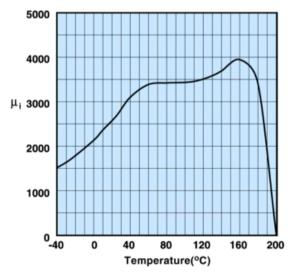
Measured on a 2673000301 bead using the HP 4284A and the HP 4291A.

Frequency (Hz)

107

10<sup>8</sup>





Measured on a 17/10/6mm toroid at 10kHz.

Measured on a 17/10/6mm toroid at 10kHz.

Complex Permeability vs. Frequency

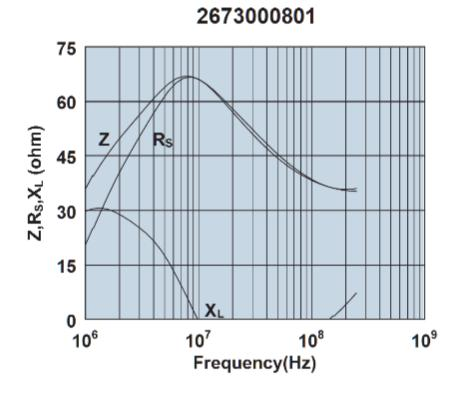
10000

10<sup>5</sup>



Fair-Rite Product's Catalog Part Data Sheet, 2673000801 Printed: 2010-11-09





Impedance, reactance, and resistance vs. frequency.