

Fair-Rite Products Corp. PO Box J,One Commercial Row, Wallkill, NY 12589-0288 Phone: (888) 324-7748 www.fair-rite.com

#### Figure 1

Part Number:2867002402Frequency Range:Broadband and Inductive Designs 10-100 MHz (67 material)Description:67 MULTI-APERTURE COREApplication:Suppression ComponentsWhere Used:Board ComponentPart Type:Multi-Aperture coresPreferred Part:✓

#### **Mechanical Specifications**

Weight: .500 (g)

# Part Type Information

Multi-aperture cores are used in suppression applications and in balun (balance-unbalance) and other broadband transformers. They are also employed in airbag designs to prevent accidental activation.

-All multi-aperture cores are supplied burnished.

-Multi-aperture cores in 73 and 43 materials are controlled for impedance only. The 61 NiZn material is controlled for both impedance and AL value. The high frequency 67 material is controlled for AL value. All listed impedance values are typical values. Minimum impedance values are specified for the + marked frequencies. The minimum guaranteed impedance is the listed typical impedance less 20%.

Fair-Rite Product's Catalog Part Data Sheet. 2867002402

Printed: 2010-11-09

-Multi-aperture cores in 73 and 43 material are measured for impedance on the 4193A Vector Impedance Analyzer. The 61 multi-aperture cores are tested on the 4191A Impedance Analyzer. All impedance measurements are performed with a single turn to both holes, using the shortest practical wire length.

-The 61 and 67 material multi-hole beads are tested for AL value. The test frequency is 10 kHz at < 10 gauss. The test winding is five turns wound through both holes.

-Preferred multi-aperture cores are the suggested choice for new designs. Samples are readily available and orders have typically shorter lead times than other multi-aperture cores. For any multi-aperture requirement not listed here, feel free to contact our customer service group for availability and pricing.

-Our 'Multi-Aperture Core Kit' (part number 0199000036) is available for proto type evaluation.

-Explanation of Part Numbers: Digits 1&2 = product class, 3&4 = material grade last digit 2 = burnished.

Fair-Rite Products Corp. Your Signal Solution®

Ferrite Components for the Electronics Industry Fair-Rite Products Corp. PO Box J.One Commercial Row, Wallkill, NY 12589-0288 Phone: (888) 324-7748 www.fair-rite.com Fair-Rite Product's Catalog Part Data Sheet, 2867002402 Printed: 2010-11-09



## **Mechanical Specifications**

Dim	mm	mm	nominal	inch
		tol	inch	misc.
А	7.00	±0.25	0.276	-
В	6.20	±0.25	0.244	-
С	4.20	-0.25	0.160	-
D	-	-	-	-
Ш	2.90	±0.10	0.114	-
F	-	-	-	-
G	-	-	-	-
Н	1.70	+0.20	0.071	-
J	-	-	-	-
К	-	-	-	-

# **Electrical Specifications**

Typical Impedance (Ω)		
Electrical Properties		
A <sub>L</sub> (nH) 48 Min		

## Land Patterns

V	W ref	Х	Y	Z
-	-	-	-	-
-	-	-	-	-

## Winding Information

Turns	Wire	1st Wire	2nd Wire
Tested	Size	Length	Length
-	-	-	-

#### **Reel Information**

Tape Width	Pitch	Parts 7 "	Parts 13 "	Parts 14 "
mm	mm	Reel	Reel	Reel
-	-	-	-	-

#### Package Size

Pkg	Size
-	
(-)	

#### **Connector Plate**

# Holes	# Rows
-	-

Legend

+ Test frequency

Preferred parts, the suggested choice for new designs, have shorter lead times and are more readily available.

The column H(Oe) gives for each bead the calculated dc bias field in oersted for 1 turn and 1 ampere direct current. The actual dc H field in the application is this value of H times the actual NI (ampere-turn) product. For the effect of the dc bias on the impedance of the bead material, see figures 18-23 in the application note How to choose Ferrite Components for EMI Suppression.

A ½ turn is defined as a single pass through a hole.

LI/A - Core Constant

A<sub>e</sub>: Effective Cross-Sectional Area

 $A_{I}$  - Inductance Factor  $\left(\frac{L}{N^{2}}\right)$ 

N/AWG - Number of Turns/Wire Size for Test Coil

I e: Effective Path Length

V<sub>e</sub>: Effective Core Volume

NI - Value of dc Ampere-turns



Fair-Rite Product's Catalog Part Data Sheet, 2867002402 Printed: 2010-11-09



# **Ferrite Material Constants**

Specific Heat	0.25 cal/g/ºC
Thermal Conductivity	10x10 <sup>-3</sup> cal/sec/cm/°C
Coefficient of Linear Expansion	8 - 10x10 <sup>-6</sup> /°C
Tensile Strength	4.9 kgf/mm <sup>2</sup>
Compressive Strength	42 kgf/mm <sup>2</sup>
Young's Modulus	15x10 <sup>3</sup> kgf/mm <sup>2</sup>
Hardness (Knoop)	650
Specific Gravity	$\approx$ 4.7 g/cm <sup>3</sup>
The above quoted properties are typical for Fair-Rit	e MnZn and NiZn ferrites.

See next page for further material specifications.



Fair-Rite Products Corp. PO Box J,One Commercial Row, Wallkill, NY 12589-0288 Phone: (888) 324-7748 www.fair-rite.com

A high frequency NiZn ferrite for the design of broadband transformers, antennas and HF, high Q inductor applications up to 50 MHz. Toroids, multi-aperture cores and antenna/RFID rods are available in this material.

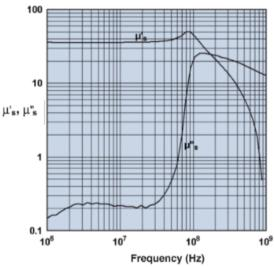
Strong magnetic fields or excessive mechanical stresses may result in irreversible changes in permeability and losses.

#### Fair-Rite Product's Catalog Part Data Sheet, 2867002402 Printed: 2010-11-09



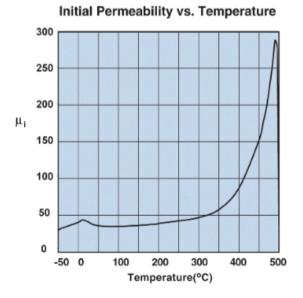
#### 67 Material Characteristics:

Property	Unit	Symbol	Value
Initial Permeability @ B < 10 gauss		μ	40
Flux Density	gauss	в	2300
@ Field Strength	oersted	н	20
Residual Flux Density	gauss	Br	800
Coercive Force	oersted	Hc	3.5
Loss Factor	10.6	tan δ/μ	150
@ Frequency	MHz		50
Temperature Coefficient of Initial Permeability (20 -70°C)	%/°C		0.05
Curie Temperature	°C	Tc	>475
Resistivity	Ωcm	ρ	1x10 <sup>7</sup>

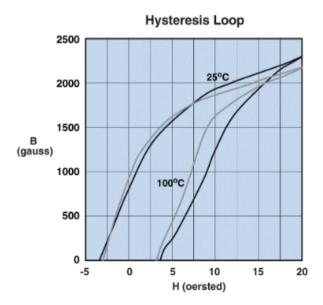


Complex Permeability vs. Frequency

Measured on an 19/10/6mm toroid using the HP 4284A and the HP 4291A.



Measured on a 19/10/6mm toroid at 100 kHz.

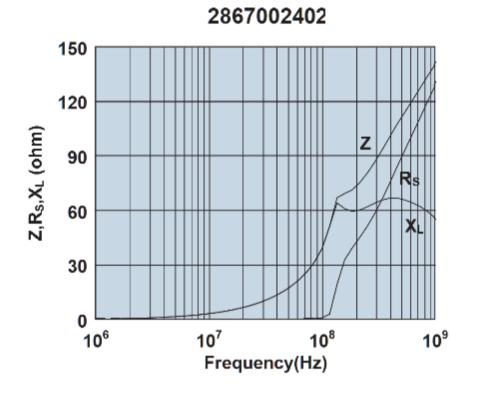


Measured on a 19/10/6mm toroid at 10 kHz.



Fair-Rite Product's Catalog Part Data Sheet, 2867002402 Printed: 2010-11-09





Impedance, reactance, and resistance vs. frequency.