

SDZ24V

Small Signal Zener Diode

General Description

These diodes small signal Zener diodes, fabricated in planar technology, and packaged in small SOT-23 surface mounted device (SMD) packages.

Features and Benefits

- Silicon epitaxial planar diode
- Low Zener impedance and low leakage current
- Standard Zener voltage tolerance is 4.3%.
- Full lead (Pb)-free device and RoHS compliant device
- Available in "Green" device









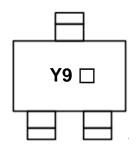
Applications

· Voltage regulator

Ordering Information

Part Number	Marking Code	Package	Packaging
SDZ24V	Y9 □	SOT-23	Tape & Reel

Marking Information



Y9 = Specific Device Code

☐ = Year & Week Code Marking

Pinning Information

Pin	Description	Simplified Outline	Graphic Symbol
1	Anode	3	
2	Not Connected		 *
3	Cathode	1 🗄 🛱 2	1 2

Absolute Maximum Ratings (T_{amb}=25°C, Unless otherwise specified)

Characteristic	Symbol	Ratings	Unit
Power dissipation 1)	P_{D}	200	mW
Operating junction temperature	Tj	150	°C
Storage temperature range	T _{stg}	-55 ~ 150	°C

¹⁾ Device mounted on FR-4 board with recommended pad layout.

Thermal Characteristics (T_{amb}=25°C, Unless otherwise specified)

Characteristic	Symbol	Ratings	Unit
Thermal resistance, junction to ambient 1)	R _{th(j-a)}	625	°C/W

¹⁾ Device mounted on FR-4 board with recommended pad layout.

Electrical Characteristics (T_{amb}=25°C, Unless otherwise specified)

Characteristic	Symbol	Test Condition	Min.	Тур.	Max.	Unit
Zener voltage	V_{Z}	I _Z =5mA	22.92		25.08	V
Dynamic impedance	Z _{ZT}	I _Z =5mA	1		62	Ω
KNEE dynamic impedance	Z_{ZK}	I _Z =0.25mA		-	600	Ω
Reverse leakage current	I _R	V _R =18V		-	0.1	μА

Rating and Characteristic Curves

Fig. 1) Typical Zener Characteristics

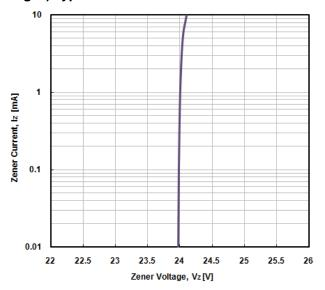


Fig. 2) Zener voltage vs. Ambient Temperature

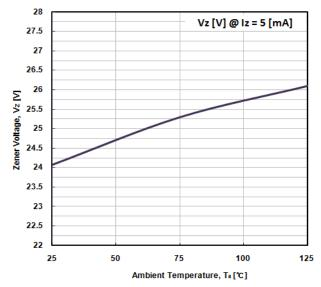


Fig. 3) Typical Capacitance Characteristics

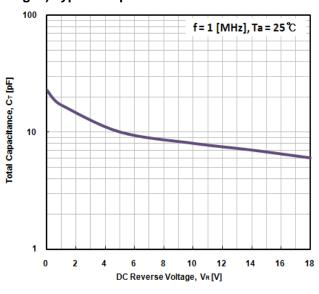
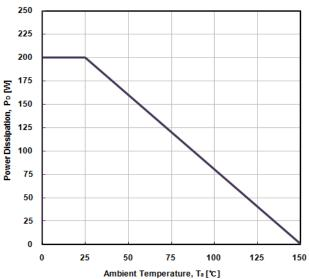
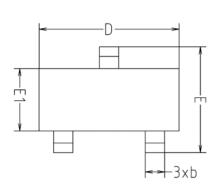
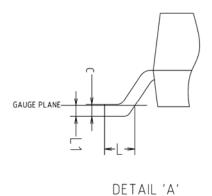


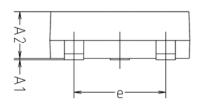
Fig. 4) Power Dissipation vs. Ambient Temperature



Package Outline Dimensions



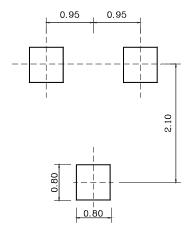






SYMBOL		NOTE		
STITIBUL	MINIMUM	NOMINAL	MAXIMUM	NOTE
A1	0.00	-	0.10	
A2	0.82	-	1.02	
Ь	0.39	0.42	0.45	
С	0.09	0.12	0.15	
D	2.80	2.90	3.00	
E	2.20	2.40	2.60	
E1	1.20	1.30	1.40	
е	1.90BSC			
L	0.20	-	-	
L1	0.12BSC			

X Recommend PCB solder land (Unit : mm)



SDZ24V

The AUK Corp. products are intended for the use as components in general electronic equipment (Office and communication equipment, measuring equipment, home appliance, etc.).

Please make sure that you consult with us before you use these AUK Corp. products in equipments which require high quality and / or reliability, and in equipments which could have major impact to the welfare of human life(atomic energy control, airplane, spaceship, transportation, combustion control, all types of safety device, etc.). AUK Corp. cannot accept liability to any damage which may occur in case these AUK Corp. products were used in the mentioned equipments without prior consultation with AUK Corp..

Specifications mentioned in this publication are subject to change without notice.