

Description: piezo audio transducer

Date: 9/20/2006

Unit: mm

Page No: 1 of 5

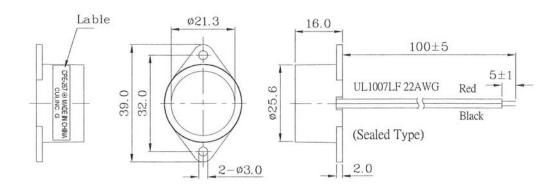


## **Specifications**

Resonant frequency	2.8 KHz ± 0.5		
Operating voltage	6 ~ 14 V dc		
Current consumption	35 mA max.	at 12 V dc	
Sound pressure level	85 db min.	at 30 cm / 12 V dc	
Rated voltage	12 V dc		
Tone	Continuous		
Operating temperature	-30 ~ +85° C		
Storage temperature	-40 ~ +95° C		
Dimensions	ø25.0 x H16.0 mm		
Weight	41 g max.		
Material	ABS UL-94 1/16" HB High Heat (Black)		
Terminal	Wire type		
RoHS	yes		

# **Appearance Drawing**

Tolerance: ±0.5

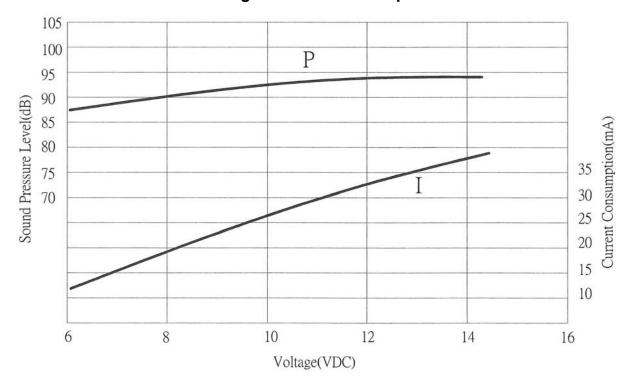


Description: piezo audio transducer

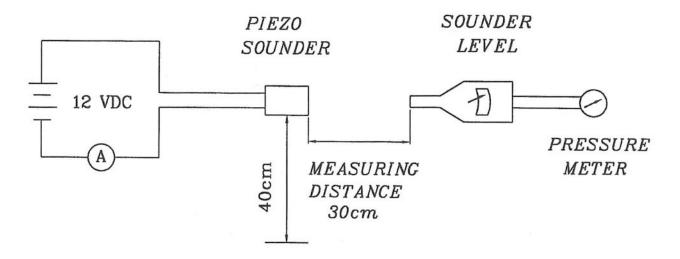
Date: 9/20/2006 Unit: mm

Page No: 2 of 5

## **Voltage: Sound Pressure Level / Voltage: Current Consumption**



### **Measurement Method**



S.P.L. Measuring Circuit

Mic: RION S.P.L. meter UC30 or equivalent

S.G.: Hewlett Packard 3310A Function Generator or equivalent



Description: piezo audio transducer

Date: 9/20/2006 Unit: mm

Page No: 3 of 5

### **Mechanical Characteristics**

Item	Test Condition	Evaluation Standard
Solderability	Lead terminals are immersed in rosin for	90% min. stripped wires should
(Connector Excepted)	5 seconds and then immersed in solder bath	be wet with solder.
	of 270 ±5°C for 3 ±0.5 seconds.	(Except the edge of the terminal)
Lead Wire Pull Strength	The pull force should be applied to double lead	
-	wire:	No damage or cutting off.
	Horizontal 3.0N (0.306kg) for 30 seconds	
	Vertical 2.0N (0.204kg) for 30 seconds	
Vibration	The buzzer shall be measured after applying	The value of oscillation
	a vibration amplitude of 1.5 mm with 10 to	frequency/current consumption
	55 Hz band of vibration frequency to each of	should be ±10% of the initial
	the 3 perpendicular directions for 2 hours.	measurements. The SPL should
Drop Test	The part will be dropped from a height of	be within ±10dB compared with
	75 cm onto a 40 mm thick wooden board 3	the initial measurement.
	times in 3 axes (X, Y, Z) for a total of 9 drops.	

#### **Environment Test**

Item	Test Condition	Evaluation Standard
High temp. test	After being placed in a chamber at +95°C for 240 hours.	
Low temp. test	After being placed in a chamber at -40°C for 240 hours.	The buzzer will be measured after
Humidity test	After being placed in a chamber at +40°C and 90±5% relative humidity for 240 hours.	
Temp. cycle test	The part shall be subjected to 5 cycles. One cycle will consist of:  +25°C  +25°C  +25°C  +25°C  3hours	being placed at +25°C for 4 hours. The value of the oscillation frequency/current consumption should be ±10% compared to the initial measurements. The SPL should be within ±10dB compared to the initial measurements.



Description: piezo audio transducer

Date: 9/20/2006

Unit: mm

Page No: 4 of 5

**Reliability Test** 

Item	Test Condition	<b>Evaluation Standard</b>
Operating (Life Test)	Continuous life test:	The buzzer will be measured after
	The part will be subjected to 48 hours of	being placed at +25°C for 4
	continuous operation at +70°C with rated	hours. The value of the
	voltage applied.	oscillation frequency/current
		consumption should be ±10%
	<ol><li>Intermittent life test:</li></ol>	compared to the initial
	A duty cycle of 1 minute on, 1 minute off, a	measurements. The SPL should
	minimum of 5,000 times at room temp	be within ±13dB compared to
	(+25 ±2°C) with rated voltage applied.	the initial measurements.

#### **Test Conditions**

1001 001141110110			
Standard Test Condition	a) Tempurature: +5 ~ +35°C	b) Humidity: 45 - 85%	c) Pressure: 860-1060 mbar
Judgement Test Condition	a) Tempurature: +25 ±2°C	b) Humidity: 60 - 70%	c) Pressure: 860-1060 mbar

Description: piezo audio transducer

Date: 9/20/2006

Unit: mm

Page No: 5 of 5

# **Packaging**

