MINIATURE TVS ARRAY



DESCRIPTION

The P5V0S1UL is a transient voltage suppressor array (TVS) designed to protect applications such as wireless telecommunication devices and portable electronics. The P5V0S1UL is available in a unidirectional configuration with a working voltage of 5.0V and a minimum breakdown voltage of 6.0V. This device is rated for 150 Watt peak pulse power using the 8/20µs waveform, which is sufficient protection for tertiary type lightning threats at key interface locations.

The P5V0S1UL is also suited to protect data lines against ESD and EFT. This device meets the IEC 61000-4-2 and IEC 61000-4 requirements. At higher operating frequencies or faster edge rates, insertion loss and signal integrity are a major concern. This device in conjunction with passive components integrated into a TVS/filter network can be used for EMI/RFI protection.

FEATURES

- Compatible with IEC 61000-4-2 (ESD): Air 15kV, Contact 8kV
- Compatible with IEC 61000-4-4 (EFT): 40A, 5/50ns
- 150 Watts Peak Pulse Power per Line (tp = 8/20µs)
- ESD Protection > 25 kilovolts
- Cable Discharge Event (CDE) Protection
- Unidirectional Configuration
- Provides 1 Line of Protection
- RoHS Compliant
- REACH Compliant


MECHANICAL CHARACTERISTICS

- Molded JEDEC DFN-2-0402 Package
- Approximate Weight: 0.8 milligrams
- Lead-Free Pure-Tin Plating (Annealed)
- Solder Reflow Temperature:
- Pure-Tin Sn, 100: 260-270°C
- 8mm Tape and Reel Per EIA Standard 481
- Flammability Rating UL 94V-0

APPLICATIONS

- Ethernet 10/100/1000 Base T
- SMART Phones
- Portable Electronics
- USB Interfaces

PIN CONFIGURATION



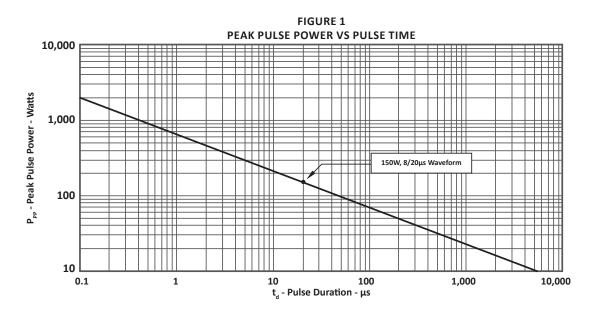
TYPICAL DEVICE CHARACTERISTICS

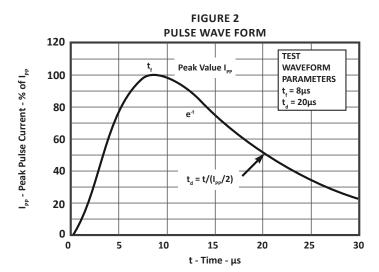
05302

MAXIMUM RATINGS @ 25°C Unless Otherwise Specified								
PARAMETER SYMBOL VALUE								
Operating Temperature	T _A	-55 to 150	°C					
Storage Temperature	T _{stg}	-55 to 150	°C					
Peak Pulse Power (tp = 8/20µs) - See Figure 1	P _{pp}	150	Watts					
Peak Pulse Current (tp = 8/20μs)	I _{PP}	10	А					
Soldering Temperature for 10 seconds	TL	265	°C					
Typical Forward Voltage @ 10mA	V _F	0.8	V					

ELECTRICAL CHARACTERISTICS PER LINE @ 25°C Unless Otherwise Specified								
PART NUMBER	DEVICE MARKING	RATED STAND-OFF VOLTAGE	MINIMUM BREAKDOWN VOLTAGE	MAXIMUM CLAMPING VOLTAGE (Fig. 2)	MAXIMUM LEAKAGE CURRENT	TYPICAL CAPACITANCE		
		V _{WM} VOLTS	@ 1mA V _(BR) VOLTS	@I _p = 1A V _c VOLTS	@V _{wm} Ι _D μΑ	@0V, 1MHz C pF		
P5V0S1UL	5	5.0	6.0	9.8	1.0	70		

TYPICAL DEVICE CHARACTERISTICS





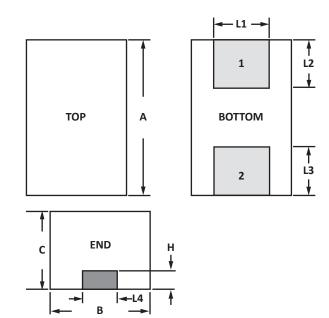
DFN-2-0402 PACKAGE INFORMATION

05302

OUTLINE DIMENSIONS							
DIM	MILLIN	1ETERS	INC	HES			
	MIN	MAX	MIN	MAX			
А	0.99	1.04	0.039	0.041			
В	0.58	0.64	0.023	0.025			
С	0.43	0.48	0.017	0.019			
н	0.13	0.18	0.005	0.007			
L1	0.28	0.33	0.011	0.013			
L2	0.23	0.28	0.009	0.011			
L3	0.23	0.28	0.009	0.011			
L4	0.18	0.23	0.007	0.009			
NOTES							

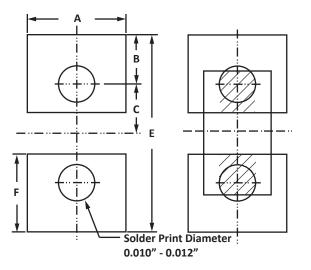
1. Dimensioning and tolerances per ANSI Y14.M, 1985.

2. Controlling dimension: inches.

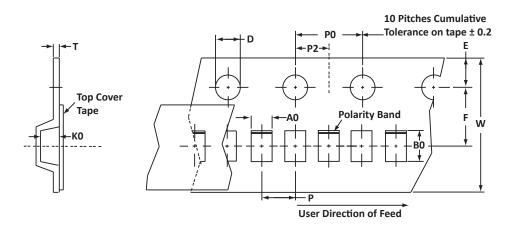


PAD LAYOUT DIMENSIONS								
DIM	MILLIN	IETERS	INCHES					
DIIVI	MIN	MAX	MIN	MAX				
А	0.737	0.787	0.029	0.031				
В	0.331	0.381	0.013	0.015				
С	0.356	0.406	0.014	0.016				
E	1.423	1.523	0.056	0.060				
F	0.534	0.584	0.021	0.023				
NOTES								

Controlling dimension: inches.
 Decimal tolerances for mounting pad: ±0.003" (±0.08 mm).



TAPE AND REEL



SPECIFICATIONS												
REEL DIA.	TAPE WIDTH	A0	В0	ко	D	E	F	w	P0	P2	Р	tmax
178mm (7")	8mm	0.70 ± 0.05	1.15 ± 0.05	0.60 ± 0.003	1.55 ± 0.10	1.75 ± 0.10	3.50 ± 0.05	8.00 ± 0.30	4.00 ± 0.10	2.00 ± 0.05	2.00 ± 0.05	0.25
 Surface mount pr Empty pocket und Polarity Band on u Suffix - T75 = 7" R 												

Package outline, pad layout and tape specifications per document number 06094.R1 3/11 - Option 1.

ORDERING INFORMATION							
BASE PART NUMBER LEADFREE SUFFIX TAPE SUFFIX QTY/REEL REEL SIZE TUBE QTY							
P5V0S1UL	n/a	-T75	5,000	7″	n/a		
This device is only available in a Lead-Free configuration.							

COMPANY INFORMATION

COMPANY PROFILE

In business more than 20 years, ProTek Devices[™] is a privately-held company located in Tempe, Arizona, that offers a product line of transient voltage suppressors (TVS); avalanche breakdown diodes; steering diode TVS arrays and other surge suppressor component products. These TVS devices protect electronic systems from the effects of lightning, electrostatic discharge (ESD), nuclear electromagnetic pulses (NEMP), inductive switching and EMI / RFI. ProTek Devices also offers high performance interface and linear products that include analog switches; multiplexers; LED drivers; audio control ICs; RF and related high frequency products. The analog devices work in a host of consumer; industrial; automotive and other applications.

CONTACT US

Corporate Headquarters

2929 South Fair Lane Tempe, Arizona 85282 USA

By Telephone

General: 602-431-8101 Sales: & Marketing: 602-414-5109 Customer Service: 602-414-5114 Product Technical Support: 602-414-5107

By Fax

General: 602-431-2288

By E-mail:

Sales: <u>sales@protekdevices.com</u> Customer Service: <u>service@protekdevices.com</u> Technical Support: <u>support@protekdevices.com</u>

ProTek Devices (Asia Pacific) Pte. Ltd.

8 Ubi Road 2, #06-19 Zervex Singapore - 408538 Tel: +65-67488312 Fax: +65-67488313

Web www.protekdevices.com

COPYRIGHT © ProTek Devices 2009 - This literature is subject to all applicable copyright laws and is not for resale in any manner.

SPECIFICATIONS: ProTek reserves the right to change the electrical and or mechanical characteristics described herein without notice.

DESIGN CHANGES: ProTek reserves the right to discontinue product lines without notice and that the final judgement concerning selection and specifications is the buyer's and that in furnishing engineering and technical assistance. ProTek assumes no responsibility with respect to the selection or specifications of such products. ProTek makes no warranty, representation or guarantee regarding the suitability of its products for any particular purpose, nor does ProTek assume any liability arising out of the application or use of any product or circuit and specifically disclaims any and all liability without limitation special, consequential or incidental damages.

LIFE SUPPORT POLICY: ProTek Devices products are not authorized for use in life support systems without written consent from the factory.