

SANYO Semiconductors DATA SHEET

An ON Semiconductor Company

N-Channel Junction Silicon FET

MCH3914 — High-Frequency Amplifier, Analog Switch Applications

Features

- · | yfs | is large
- · Ciss is small
- · Small package
- · FBET process
- · Halogen free compliance

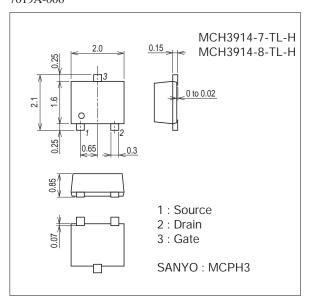
Specifications

Absolute Maximum Ratings at Ta=25°C

Parameter	Symbol	Conditions	Ratings	Unit
Drain-to-Source Voltage	V _{DSX}		15	V
Gate-to-Drain Voltage	V _{GDS}		-15	V
Gate Current	IG		5	mA
Drain Current	ID		50	mA
Allowable Power Dissipation	PD	When mounted on ceramic substrate (600mm ² ×0.8mm)	300	mW
Junction Temperature	Tj		150	°C
Storage Temperature	Tstg		-55 to +150	°C

Package Dimensions

unit : mm (typ) 7019A-006

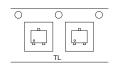


Product & Package Information

• Package : MCPH3

• JEITA, JEDEC : SC-70, SOT-323 • Minimum Packing Quantity : 3,000 pcs./reel

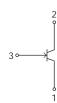
Packing Type: TL



Marking



Electrical Connection



Electrical Characteristics at Ta=25°C

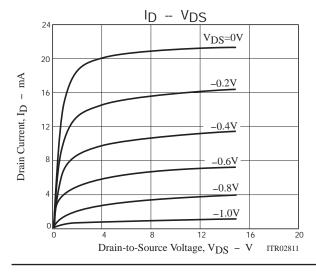
Parameter	Symbol	Conditions	Ratings			Unit	
Falametei	Symbol Conditions		min	typ	max	Utill	
Gate-to-Drain Breakdown Voltage	V(BR)GDS	IG=-10μA, VDS=0V	-15			V	
Gate-to-Source Leakage Current	IGSS	V _{GS} =-10V, V _{DS} =0V			-1.0	nA	
Cutoff Voltage	V _{GS} (off)	V _{DS} =5V, I _D =10μA	-0.6	-1.4	-3.0	V	
Zero-Gate Voltage Drain Current	IDSS	V _{DS} =5V, V _{GS} =0V	16.0*		50.0*	mA	
Forward Transfer Admittance	yfs 1	V _{DS} =5V, I _D =10mA, f=1kHz	14	21		mS	
	yfs 2	V _{DS} =5V, V _{GS} =0V, f=1kHz	14	29		mS	
Input Capacitance	Ciss	Voc EV Voc OV f 1MHz		4.9		pF	
Reverse Transfer Capacitance	Crss	V _{DS} =5V, V _{GS} =0V, f=1MHz		1.4		pF	

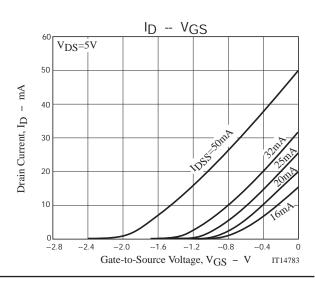
*: The MCH3914 is classified by IDSS as follows: (unit: mA)

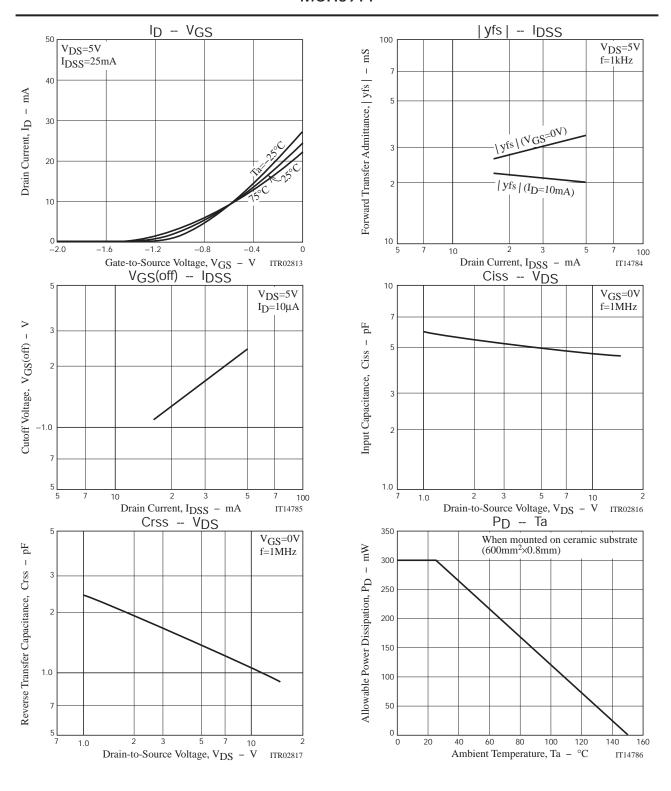
Rank	7	8		
IDSS	16.0 to 32.0	25.0 to 50.0		

Ordering Information

Device	Package	Shipping	memo	
MCH3914-7-TL-H	MCPH3	3,000pcs./reel	Db Free and Hologen Free	
MCH3914-8-TL-H	МСРН3	3,000pcs./reel	Pb Free and Halogen Free	





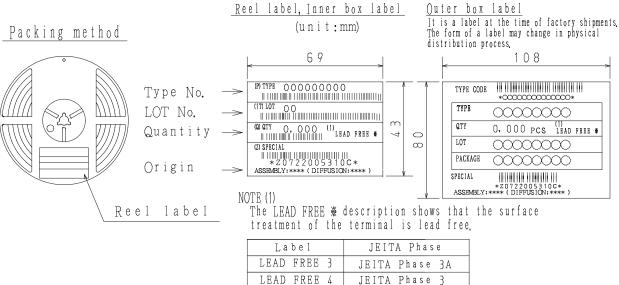


Taping Specification

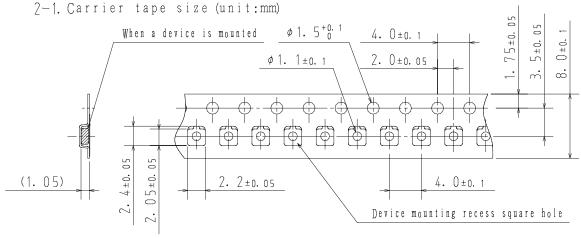
MCH3914-7-TL-H, MCH3914-8-TL-H

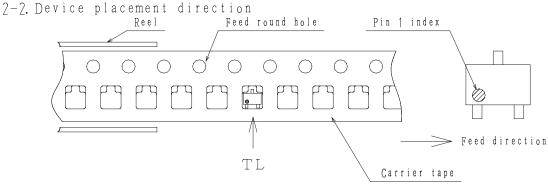
1. Packing Format

Package Name	Carrier Tape	Maximun Number of devices contained (pcs)			Packing format		
	Туре	Reel	Inner box	Outer box	Inner BOX (C-1)	Outer BOX (A-7)	
мсрн3	мсрнз	3,000	15, 000	90,000	5 reels contained	6 inner boxes contained	
					Dimensions:mm (external)	Dimensions:mm (external)	
					183×72×185	440×195×210	



2. Taping configuration



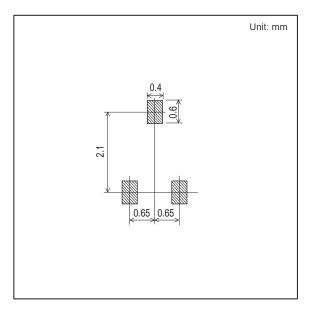


Those with pin 1 index on the feed hole side·····TL

Outline Drawing

MCH3914-7-TL-H, MCH3914-8-TL-H

Land Pattern Example



- Any and all SANYO Semiconductor Co.,Ltd. products described or contained herein are, with regard to "standard application", intended for the use as general electronics equipment. The products mentioned herein shall not be intended for use for any "special application" (medical equipment whose purpose is to sustain life, aerospace instrument, nuclear control device, burning appliances, transportation machine, traffic signal system, safety equipment etc.) that shall require extremely high level of reliability and can directly threaten human lives in case of failure or malfunction of the product or may cause harm to human bodies, nor shall they grant any guarantee thereof. If you should intend to use our products for new introduction or other application different from current conditions on the usage of automotive device, communication device, office equipment, industrial equipment etc., please consult with us about usage condition (temperature, operation time etc.) prior to the intended use. If there is no consultation or inquiry before the intended use, our customer shall be solely responsible for the use.
- Specifications of any and all SANYO Semiconductor Co.,Ltd. products described or contained herein stipulate the performance, characteristics, and functions of the described products in the independent state, and are not guarantees of the performance, characteristics, and functions of the described products as mounted in the customer's products or equipment. To verify symptoms and states that cannot be evaluated in an independent device, the customer should always evaluate and test devices mounted in the customer's products or equipment.
- SANYO Semiconductor Co.,Ltd. assumes no responsibility for equipment failures that result from using products at values that exceed, even momentarily, rated values (such as maximum ratings, operating condition ranges, or other parameters) listed in products specifications of any and all SANYO Semiconductor Co.,Ltd. products described or contained herein.
- Regarding monolithic semiconductors, if you should intend to use this IC continuously under high temperature, high current, high voltage, or drastic temperature change, even if it is used within the range of absolute maximum ratings or operating conditions, there is a possibility of decrease reliability. Please contact us for a confirmation
- SANYO Semiconductor Co.,Ltd. strives to supply high-quality high-reliability products, however, any and all semiconductor products fail or malfunction with some probability. It is possible that these probabilistic failures or malfunction could give rise to accidents or events that could endanger human lives, trouble that could give rise to smoke or fire, or accidents that could cause damage to other property. When designing equipment, adopt safety measures so that these kinds of accidents or events cannot occur. Such measures include but are not limited to protective circuits and error prevention circuits for safe design, redundant design, and structural design.
- In the event that any or all SANYO Semiconductor Co.,Ltd. products described or contained herein are controlled under any of applicable local export control laws and regulations, such products may require the export license from the authorities concerned in accordance with the above law.
- No part of this publication may be reproduced or transmitted in any form or by any means, electronic or mechanical, including photocopying and recording, or any information storage or retrieval system, or otherwise, without the prior written consent of SANYO Semiconductor Co.,Ltd.
- Any and all information described or contained herein are subject to change without notice due to product/technology improvement, etc. When designing equipment, refer to the "Delivery Specification" for the SANYO Semiconductor Co.,Ltd. product that you intend to use.
- Upon using the technical information or products described herein, neither warranty nor license shall be granted with regard to intellectual property rights or any other rights of SANYO Semiconductor Co.,Ltd. or any third party. SANYO Semiconductor Co.,Ltd. shall not be liable for any claim or suits with regard to a third party's intellectual property rights which has resulted from the use of the technical information and products mentioned above.

This catalog provides information as of August, 2012. Specifications and information herein are subject to change without notice.