



# SINGLE-PHASE GLASS PASSIVATED SILICON BRIDGE RECTIFIER

VOLTAGE RANGE 50 to 1000 Volts CURRENT 4.0 Ampere

### FEATURES

- \* Ideal for printed circuit board
- \* Surge overload rating: 200 amperes peak
- \* Mounting position: Any
- \* Weight: 5.15 grams
- \* Molded structure
- \* RoHS product for packing code suffix "G" Halogen free product for packing code suffix "H"

### **MECHANICAL DATA**

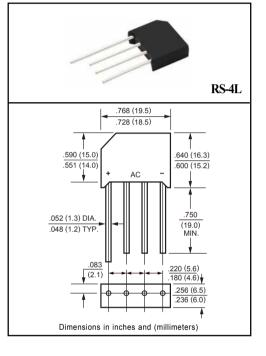
\* UL listed the recognized component directory, file #E195711

MAXIMUM RATINGS AND ELECTRICAL CHARACTERISTICS

Ratings at 25 °C ambient temperature unless otherwise specified.

Single phase, half wave, 60 Hz, resistive or inductive load.

\* Epoxy: Device has UL flammability classification 94V-O



### MAXIMUM RATINGS (At TA = 25°C unless otherwise noted)

For capacitive load, derate current by 20%.

RATINGS	SYMBOL	RS401L	RS402L	RS403L	RS404L	RS405L	RS406L	RS407L	UNITS
Maximum Recurrent Peak Reverse Voltage	VRRM	50	100	200	400	600	800	1000	Volts
Maximum RMS Bridge Input Voltage	Vrms	35	70	140	280	420	560	700	Volts
Maximum DC Blocking Voltage	VDC	50	100	200	400	600	800	1000	Volts
Maximum Average Forward Output Current TA = 75°C	lo	4.0							Amps
Peak Forward Surge Current 8.3 ms single half sine-wave superimposed on rated load (JEDEC method)	IFSM	200						Amps	
Operating Temperature Range	TJ	-55 to + 150							٥C
Storage Temperature Range	Tstg	-55 to + 150							٥C
Typical Junction Capacitance (Note)	Cl	40						pF	

#### ELECTRICAL CHARACTERISTICS (At TA = 25°C unless otherwise noted)

CHARACTERISTICS		SYMBOL	RS401L	RS402L	RS403L	RS404L	RS405L	RS406L	RS407L	UNITS
Maximum Forward Voltage Drop per Bridgeat Element at 4.0A DC		VF	1.1							Volts
Maximum Reverse Current at Rated	@TA = 25°C	IR	5							uAmps
Dc Blocking Voltage per element	@TA = 100°C	iX	1							mAmps

NOTES : Measured at 1 MHz and applied reverse voltage of 4.0 volts

2012.10

# WILLAS ELECTRONIC CORP.



### RATING AND CHARACTERISTIC CURVES (RS401L THRU RS407L)

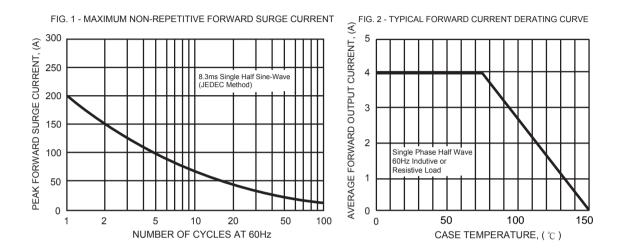
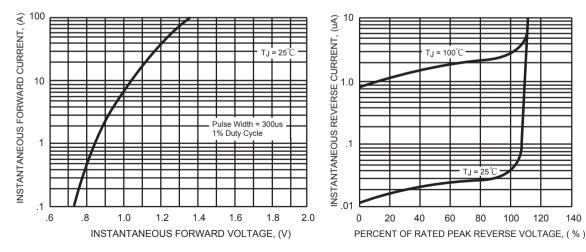


FIG. 3- TYPICAL INSTANTANEOUS FORWARD CHARACTERISTICS

FIG. 4 - TYPICAL REVERSE CHARACTERISTICS



# WILLAS ELECTRONIC CORP.

140

### 2012.10