



**Micro Commercial Components** 

Micro Commercial Components 20736 Marilla Street Chatsworth Chatsworth, CA 91311

Phone: (818) 701-4933 Fax: (818) 701-4939

## ESDA6V1L

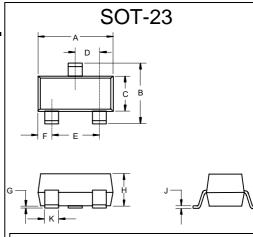
## **Features**

- Dual Transil Array For ESD Protection
- 2 Unidirectional Transil Functions
- Low leakageCurrent: IRmax<20 uA at Vwm</li>
- 300W peak pulse power (8/20 us)
- Epoxy meets UL 94 V-0 flammability rating
- Moisture Sensitivity Level 1

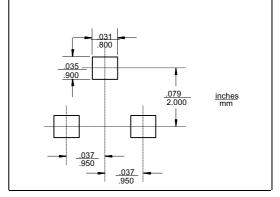
# 6.1Volts ESD Protection Device

## **Maximum Ratings**

Parameter	Symbol	Limits	unit
Electrostatic discharge MIL STD 883C-Method 3015-6 IEC61000-4-2 air discharge IEC61000-4-2 contact discharge	$V_{PP}$	25 16 9	KV KV KV
Peak pulse power 8/20us	P <sub>PP</sub>	300	W
Junction temperature	T <sub>j</sub>	150	°C
Storage temperature range	T <sub>stg</sub>	-55~+150	°C
Maximum lead temperature For soldering during 10s	T <sub>L</sub>	260	°C



	INCHES		MM		
DIM	MIN	MAX	MIN	MAX	NOTE
Α	.110	.120	2.80	3.04	
В	.083	.098	2.10	2.64	
С	.047	.055	1.20	1.40	
D	.035	.041	.89	1.03	
Е	.070	.081	1.78	2.05	
F	.018	.024	.45	.60	
G	.0005	.0039	.013	.100	
Η	.035	.044	.89	1.12	
J	.003	.007	.085	.180	
K	.015	.020	.37	.51	



### **Pin Configuration-Top View**

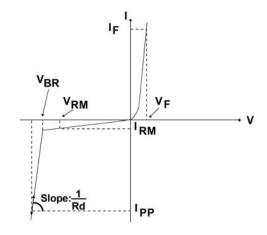


## ESDA6V1L



### **ELECTRICAL CHARACTERISTICS** (T<sub>A</sub> = 25°C unless otherwise noted)

Symbol	Parameter
$V_{WM}$	Stand-off voltage
$V_{BR}$	Breakdown voltage
$V_{CL}$	Clamping voltage
I <sub>RM</sub>	Leakage current
$I_{PP}$	Peak pulse current
αΤ	Voltage temperature coefficient
С	Capacitance
$R_d$	Dynamic resistance
V <sub>F</sub>	Forward voltage drop



Parameter	Test Conditions	Symbol	Min	Тур	Max	Unit
Breakdown voltage	I <sub>R</sub> =1.0mA	$V_{BR}$	6.1	6.65	7.2	V
Leakage current	V <sub>WM</sub> =5.25V	I <sub>R</sub>	-	-	20	μΑ
Capacitance	0V bias	С	-	140	-	pF
Forward voltage drop	I <sub>F</sub> =200mA	V <sub>F</sub>	-	-	1.25	V



100

## ESDA6V1L

#### TYPICAL CHARACTERISTICS

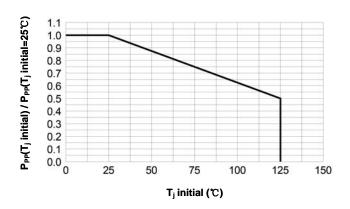


Fig.1: Peak power dissipation vs. initial junction temperature

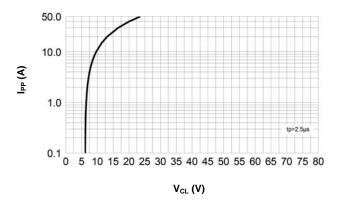


Fig.3: Clamping voltage vs. peak pulse current (Tj initial = 25°C, rectangular waveform tp = 2.5µs)

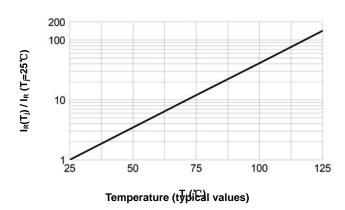


Fig.5: Relative variation of leakage current vs. junction

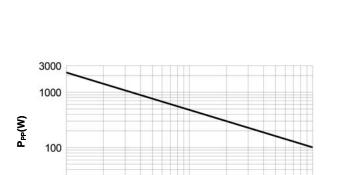


Fig.2: Peak pulse power vs. exponential pulse duration  $(T_j initial = 25 \degree)$ 

10

tp (µs)

10 1

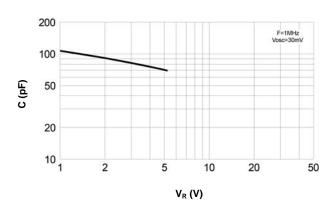


Fig.4: Capacitance vs. reverse applied voltage (typical values)

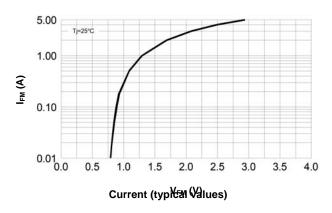


Fig.6: Peak forward voltage drop vs. peak forward



## **Ordering Information:**

Device	Packing
Part Number-TP	Tape&Reel: 3Kpcs/Reel

#### \*\*\*IMPORTANT NOTICE\*\*\*

**Micro Commercial Components Corp.** reserves the right to make changes without further notice to any product herein to make corrections, modifications, enhancements, improvements, or other changes. **Micro Commercial Components Corp.** does not assume any liability arising out of the application or use of any product described herein; neither does it convey any license under its patent rights, nor the rights of others. The user of products in such applications shall assume all risks of such use and will agree to hold **Micro Commercial Components Corp.** and all the companies whose products are represented on our website, harmless against all damages.

#### \*\*\*LIFE SUPPORT\*\*\*

MCC's products are not authorized for use as critical components in life support devices or systems without the express written approval of Micro Commercial Components Corporation.

#### \*\*\*CUSTOMER AWARENESS\*\*\*

Counterfeiting of semiconductor parts is a growing problem in the industry. Micro Commercial Components (MCC) is taking strong measures to protect ourselves and our customers from the proliferation of counterfeit parts. MCC strongly encourages customers to purchase MCC parts either directly from MCC or from Authorized MCC Distributors who are listed by country on our web page cited below. Products customers buy either from MCC directly or from Authorized MCC Distributors are genuine parts, have full traceability, meet MCC's quality standards for handling and storage. MCC will not provide any warranty coverage or other assistance for parts bought from Unauthorized Sources. MCC is committed to combat this global problem and encourage our customers to do their part in stopping this practice by buying direct or from authorized distributors.