1. Scope of Application

These specifications are applied to the chip type LED lamp, model CL-824-U1D-T.

2. Part code

C L -	<u>824</u> -	U 1 D ·	$\cdot \mathrm{T}$

Series

824: White LED for general lighting.

Watt class

U1: Under 1 watt package.

Lighting color

D: Correlated Color Temperature 6300(K)

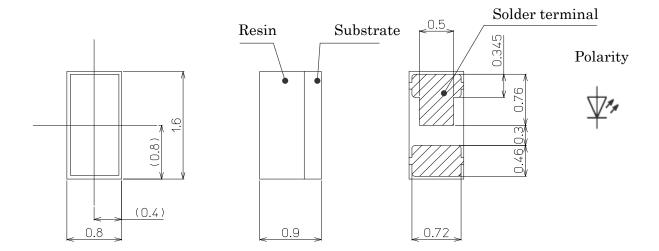
Shipping mode-

Non-coded : Bulk T : Taping (standard)

Symbol	CITILED
Name	CL-824-U1D
CITIZEN	JELECTRONICS CO LTD JAPAN

3. Outline drawing

 $\begin{array}{c} \text{Unit}: mm \\ \text{Tolerance}: \pm 0.1 \end{array}$



4. Performance

(1) Absolute Maximum Rating

Parameter	Symbol	Raiting Value	Unit	
Power Dissipation	P_{D}	105	mW	
Forward Current	${ m I_F}$	30	mA	
Forward Pulse Current	$ m I_{FP}$	100	mA	*1
Reverse Voltage	$V_{ m R}$	5	V	
Operating Temperature	T_{OP}	-30 ∼ +85	C	
Storage Temperature	${ m T_{ST}}$	-40 ∼ +100	C	
Junction Temperature	Tj _{Max}	120	С	*2

^{*1} Forward Current: Duty<=1/10, Pulse Width<=10msec

Pulse Current : $Tj = Tc + Rj-c \times Pw(Power Dissipation / One-Pulse) \times Duty$

*Ts: Temperature of solder terminal(Anode)

Symbol	CITILED	
Name	CL-824-U1D	
CITIZEN ELECTRONICS CO LTD JAPAN		

^{*2} D.C. Current : Tj = Tc + Rj-c \times P_D

(2) Electro-optical Characteristics

Ts=25C

Parameter	Symbol	Condition	Min.	Typ.	Max.	Unit
Forward Voltage	$V_{\rm F}$	I_F =20mA	2.8	3.2	3.5	V
Reverse Current	I_R	$V_R=5V$	-	-	100	μA
Thermal Resistance	Rj-s*2	Junction-solder	-	175	-	C/W
Luminous Intensity*1	Iv	I_F =20mA	1420	2050	-	mcd
Luminous Flux	ϕ_{V}	$I_F=20mA$	-	(5.7)	-	lm
General Color Rendering Index	Ra	$I_F=20mA$	-	70	-	-

^{*1} In accordance with NIST standard

Ranking (Condition: I_F=20mA, Ts=25C)

Parameter	Symbol	Rank	Min.	Max.	Unit
		Q	2.8	3.0	
Forward Voltage	$ m V_{F}$	R	3.0	3.2	V
		S	3.2	3.5	
		В	1420	1611	
Luminous Intensity	Iv	С	1611	2179	mcd
		D	2179	2947	

Chromaticity coordinates (Condition: I_F=20mA, Ts=25C)

Color Rank	X	У	Color Rank	X	У
	0.317	0.327	De -	0.319	0.311
D-	0.317	0.331		0.317	0.327
Dc	0.331	0.353		0.331	0.340
	0.331	0.340		0.331	0.322

Color Rank	X	У
Dd	0.310	0.302
	0.307	0.316
Du	0.317	0.331
	0.319	0.311

Measurement Conditions

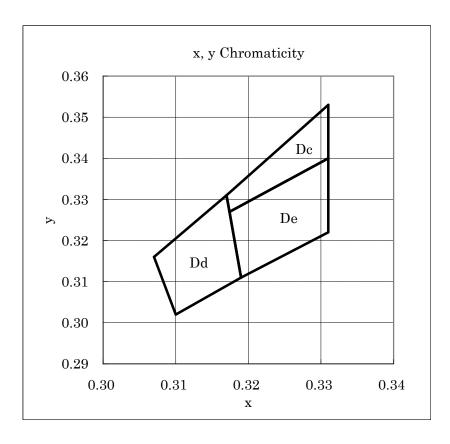
- 1) Chip is mounted on board(size 100mm×40mm)
- 2) Board material is FR-4, covered with green color resist and thickness of copper is $18\mu m$.

Symbol	CITILED
Name	CL-824-U1D
CITIZEN	LELECTRONICS CO. LTD. JAPAN

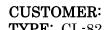
^{*2} Thermal Resistance: Junction - Solder terminal (Anode)

^{*1} The tolerance of measurement at our tester is VF±3% , ϕv ±10% , Chromaticity(x,y)±0.01.

^{*2} For handling ,please apply CMOS LSI or equivalent any electrostatic effect.

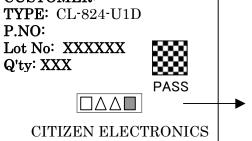


Rank information



P.NO:

Q'ty: XXX



e.g. B Dc Q

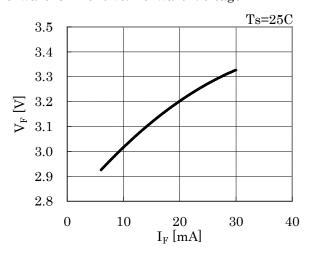
: Ranking by Luminous Intensity $\nabla \nabla$: Ranking by Chromaticity coordinates

Ranking by Forward Voltage

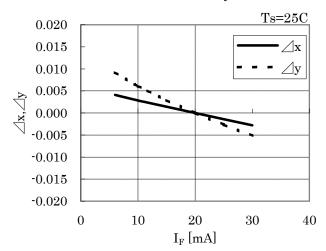
Symbol	CITILED
Name	CL-824-U1D
CITIZEN	LELECTRONICS CO.,LTD. JAPAN

5. Characteristics

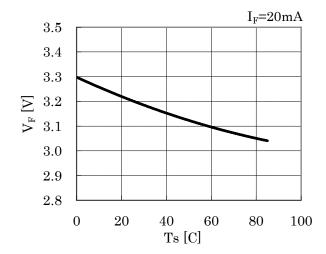
•Forward Current vs. Forward Voltage



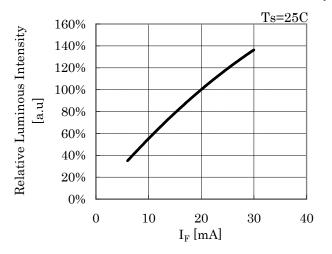
· Forward Current vs. Chromaticity Coordinate



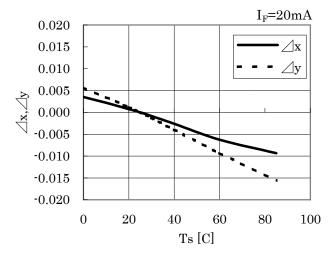
·Solder Temperature vs. Forward Voltage



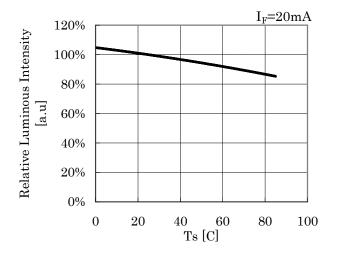
• Forward Current vs. Relative Luminous Intensity



 ${\bf \cdot} Solder\ Temperature\ vs.\ Chromaticity\ Coordinate$

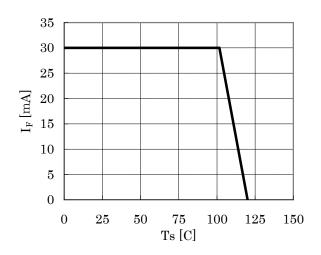


·Solder Temperature vs. Relative Luminous Intensity

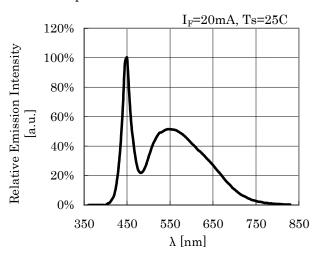


Symbol	CITILED
Name	CL-824-U1D
CITIZEN	FLECTRONICS CO LTD JAPAN

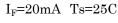
·Solder Temperature vs. Allowable Forward Current

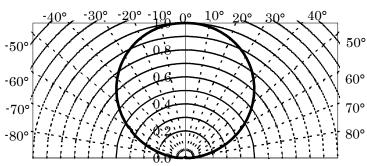


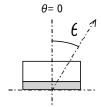
 $\cdot {\rm Spectrum}$

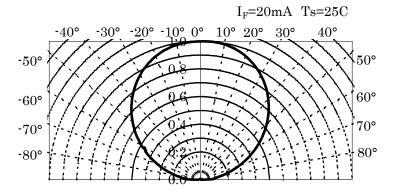


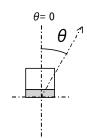
·Directive Characteristic











Symbol	CITILED	
Name	CL-824-U1D	
CITIZEN ELECTRONICS CO. LTD. JAPAN		

^{*}Measurement condition (Directive characteristic) LED chip is mounted on black color PCB.

6. Reliability

(1) Details of the tests

Test Item	Test Condition
	Ta=-30C, I _F =20mA , 1000 hours(with Al-fin)
Continuous Operation Test	$Ta=25C$, $I_F=20mA$, $1000 hours(with Al-fin)$
	$Ta=85C$, $I_F=20mA$, $1000 hours(with Al-fin)$
Low Temperature Storage Test	Ta=-40C , 1000 hours
High Temperature Storage Test	Ta=100C, 1000 hours
Moisture-proof Test	Ta=60C, 90%RH, 1000 hours
Thermal Shock Test	Ta=-40C 30minutes~100C 30minuets, 100cycle
Solder Heat Resistance Test	Recommended temperature profile (reflow soldering) \times 2,
Solder Heat Resistance Test	(2nd test must be started after the samples are stabilized thermally.)

(2) Judgment Criteria of Failure for Reliability Test

Ta=25C

		· · ·	
Measuring Item	Symbol	Measuring Condition	Judgment Criteria for Failure
Forward Voltage	$V_{\rm F}$	$I_F=20 mA$	> U×1.2
Reverse Current	I_R	$V_R=5V$	> U×2
Luminous Intensity	I_{V}	I_F =20mA	< S×0.7

U defines the upper limit of the specified characteristics. S defines the initial value.

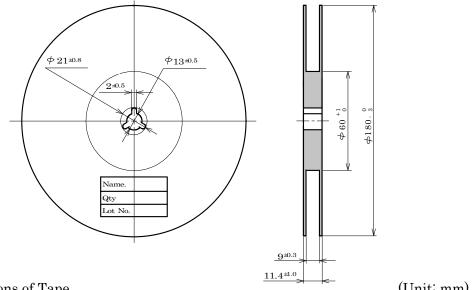
* Measurement shall be taken between 2 hours and 24 hours, and the test pieces should be returned to the normal ambient conditions after the completion of each test.

Symbol	CITILED
Name	CL-824-U1D
CITIZEN ELECTRONICS CO LTD JAPAN	

7. Taping Specifications (in accordance with JIS standard)

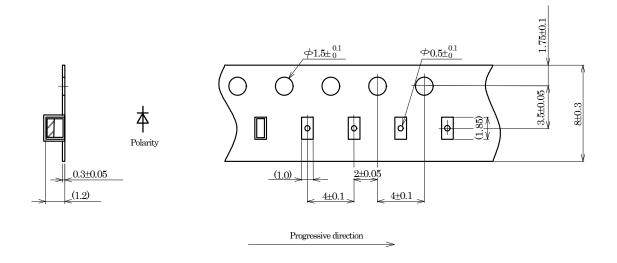
(1) Shape and Dimensions of Reel

(Unit: mm)

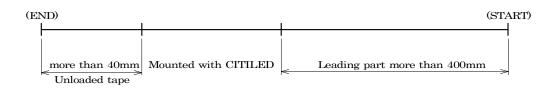


(2) Dimensions of Tape

(Unit: mm)



(3) Configuration of Tape



(4) Quantity: 2500pcs/reel

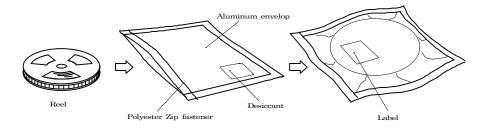
Symbol	CITILED
Name	CL-824-U1D
CITIZEN ELECTRONICS CO LTD JAPAN	

DATA SHEET

8. Packing Specifications

8-1. Moisture-proof Packing

To prevent moisture absorption during transportation and storage, reels are packed in aluminum envelopes which contain a desiccant with a humidity indicator.



8-2. Storage

To prevent moisture absorption, it is strongly recommended that reels (in bulk or taped) should be stored in the dry box (or the desiccator) with a desiccant as the appropriate storage place. If not, the following is recommended.

Temperature: 5~30C Humidity: 60%RH max.

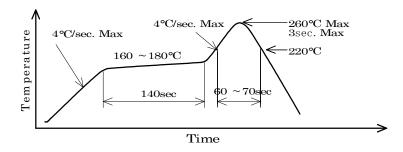
The devices should be mounted as soon as possible after unpacking. If you store the unpacked reels, please store them in the dry box or seal them into the envelop again. MSL 1 (IPC/JEDEC J-STD-020C)

Symbol	CITILED
Name	CL-824-U1D
CITIZEN ELECTRONICS CO.,LTD. JAPAN	

- 9. Precautions
- 9-1. Soldering
- (1) Lead free soldering
 - 1) Following soldering paste is recommended

Melting temperature : 216 ~ 220C. Composition : Sn 3.5Ag 0.75Cu

- 2) The temperature profile at the top surface of the parts is recommended as shown below.
- 3) It is requested that products should be handled after their temperature has dropped down to the normal room temperature



9-2. Washing

- (1) When washing after soldering is needed, following conditions are requested.
 - a) Washing solvent: Pure Water
 - b) Temperature, time: 50C or less × 30 seconds max.
 - c) Ultrasonic washing: 300W or less

9-3. Other directions

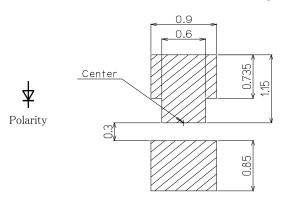
- (1) It is requested to avoid any stress added to the resin portion while it is heated.
- (2) It is requested to avoid any friction by sharp metal nail etc. to the resin portion.

Symbol	CITILED
Name	CL-824-U1D
CITIZEN ELECTRONICS CO LTD JAPAN	

10. Designing precautions

- 1. The current limiting resistor should be placed in the circuit so that is driven within its rating. Also avoid reverse voltage (over-current) applied instantaneously when ON or OFF.
- 2. When pulse driving current is applied, average current consumption should be within the rating. Also avoid reverse voltage applied when put off.
- 3. Recommended soldering pattern

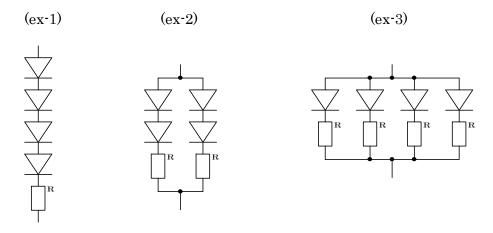
< For reflow soldering >



Unit: mm

The above dimensions are not the one which guarantee the performance of mount ability. The use of the above pattern is recommended to use after deep study at your site.

- 4. When assembling the circuit board into the finished products, care must be taken to avoid the component parts from touching other parts.
- 5. When using multiple LEDs, it is required to connect a current limiting resistor on each path which the current flows to the LEDs.



6. Other

This product complies with RoHS directives.

Symbol	CITILED
Name	CL-824-U1D
CITIZEN ELECTRONICS CO. LTD. JAPAN	

- 11. Precautions with regard to product use
- 1. This document is provided for reference purposes only so that CITIZEN ELECTRONICS' products are used as intended. CITIZEN ELECTRONICS neither makes warranties or representations with respect to the accuracy or completeness of the information contained in this document nor grants any license to any intellectual property rights or any any other rights of CITIZEN ELECTRONICS or any third party with respect to the information in this document.
- 2. All information included in this document such as product data, diagrams, charts, is current as of the date this document is issued. Such information, however, is subject to change without any prior notice. Before purchasing or using any CITIZEN ELECTRONICS' products listed in this document, please confirm the latest product information with a CITIZEN ELECTRONICS' sales office, and formal specifications must be exchanged and signed by both parties prior to mass production.
- 3. CITIZEN ELECTRONICS has used reasonable care in compiling the information included in this document, but CITIZEN ELECTRONICS assumes no liability whatsoever for any damages incurred as a result of errors or omissions in the information included in this document.
- 4. Absent a written signed agreement, except as provided in the relevant terms and conditions of sale for product, and to the maximum extent allowable by law, CITIZEN ELECTRONICS assumes no liability whatsoever, including without limitation, indirect, consequential, special, or incidental damages or loss, including without limitation, loss of profits, loss of opportunities, business interruption and loss of data, and disclaims any and all express or implied warranties and conditions related to sale, use of product, or information, including warranties or conditions of merchantability, fitness for a particular purpose, accuracy of information, or no infringement.
- 5. Though CITIZEN ELECTRONICS works continually to improve products' quality and reliability, products can malfunction or fail. Customers are responsible for complying with safety standards and for providing adequate designs and safeguards to minimize risk and avoid situations in which a malfunction or failure of a product could cause loss of human life, bodily injury or damage to property, including data loss or corruption.

 In addition, customers are also responsible for determining the appropriateness of use of any information contained in this document such as application cases not only with evaluating by their own but also by the entire system.

 CITIZEN ELECTRONICS assumes no liability for customers' product design or applications.
- 6. Please contact CITIZEN ELECTRONICS' sales office if you have any questions regarding the information contained in this document, or if you have any other inquiries.

Symbol	CITILED
Name	CL-824-U1D
CITIZEN	LELECTRONICS CO.,LTD. JAPAN