

**Micro Commercial Components** 



Micro Commercial Components 20736 Marilla Street Chatsworth CA 91311

Phone: (818) 701-4933 Fax: (818) 701-4939

# 1F1 **THRU** 1F7

### Features

- Lead Free Finish/RoHS Compliant(Note 1) ("P" Suffix designates RoHS Compliant. See ordering information) Epoxy meets UL 94 V-0 flammability rating
- Moisture Sensitivity Level 1
- Marking: Cathode band and type number
- Fast Switching for High Efficiency and Low Leakage Halogen free available upon request by adding suffix "-HF"

## num Ratings

- Operating Temperature: -55°C to +150°C
- Storage Temperature: -55°C to +150°C
- For capacitive load. Derate current by 20%
- Typical Thermal Resistance: 67°C/W Junction to Ambient.

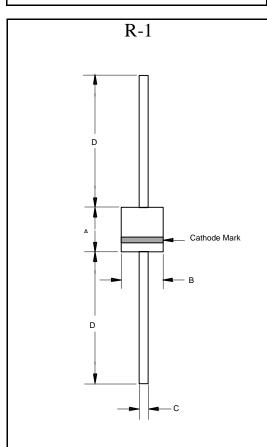
MCC Part Number	Maximum Recurrent Peak Reverse Voltage	Maximum RMS Voltage	Maximum DC Blocking Voltage
1F1	50V	35V	50V
1F2	100V	70V	100V
1F3	200V	140V	200V
1F4	400V	280V	400V
1F5	600V	420V	600V
1F6	800V	560V	800V
1F7	1000V	700V	1000V

Electrical Characteristics @ 25°C Unless Otherwise Specified

Average Forward Current	I <sub>F(AV)</sub>	1.0 A	T <sub>C</sub> = 55°C
Peak Forward Surge Current	I <sub>FSM</sub>	30A	8.3ms, half sine
Maximum Instantaneous Forward Voltage	$V_{F}$	1.3V	I <sub>FM</sub> = 1.0A; T <sub>C</sub> = 25°C
Maximum DC Reverse Current At Rated DC Blocking Voltage	I <sub>R</sub>	5.0μA 500uA	$T_C = 25^{\circ}C$ $T_C = 100^{\circ}C$
Typical Junction Capacitance	C	12pF	Measured at 1.0MHz, V <sub>R</sub> =4.0V
Maximum Reverse Recovery Time 1F1-1F4 1F5 1F6-1F7	t <sub>rr</sub>	150ns 250ns 500ns	I <sub>F</sub> =0.5A, I <sub>R</sub> =1A, I <sub>r</sub> =0.25A

Notes:1.High Temperature Solder Exemption Applied, see EU Directive Annex 7.

# 1.0 Amp Fast **Recovery Plastic Rectifier** 50 to 1000 Volts



DIMENSIONS						
DIM	INCHES		MM		NOTE	
	MIN	MAX	MIN	MAX	NOTE	
Α	0.116	0.140	2.90	3.50		
В	0.091	0.102	2.30	2.60		
С	0.020	0.024	0.50	0.60		
D	0.787		20.00			



## 1F1 thru 1F7

Micro Commercial Components

FIG. 1 - TYPICAL FORWARD CURRENT **DERATING CURVE** AVERAGE FORWARD CURRENT, (A) 1.0 .8 .6 .4 Single Phase Half Wave 60Hz .2 Resistive or Inductive Load 0 75 150 175 0 50 100 125 

FIG. 3 - TYPICAL INSTANTANEOUS FORWARD CHARACTERISTICS

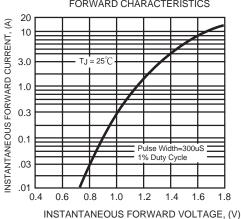


FIG. 5 - TYPICAL JUNCTION CAPACITANCE

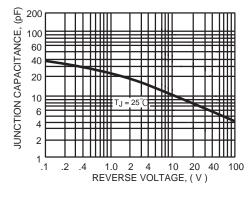


FIG. 2 - MAXIMUM NON-REPETITIVE FORWARD SURGE CURRENT

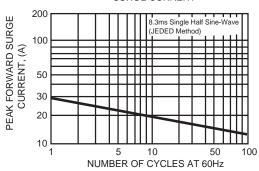


FIG. 4 - TYPICAL REVERSE CHARACTERISTICS

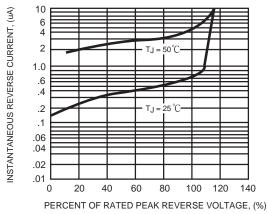
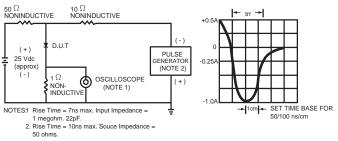


FIG. 6 - TEST CIRCUIT DIAGRAM AND REVERSE RECOVERY TIME CHARACTERISTIC





#### **Micro Commercial Components**

### **Ordering Information:**

Device	Packing	
Part Number-TP	Tape&Reel: 5Kpcs/Reel	
Part Number-AP	Ammo Packing: 3Kpcs/Ammo Box	

Note: Adding "-HF" suffix for halogen free, eg. Part Number-TP-HF

#### \*\*\*IMPORTANT NOTICE\*\*\*

**Micro Commercial Components Corp.** reserves the right to make changes without further notice to any product herein to make corrections, modifications, enhancements, improvements, or other changes. **Micro Commercial Components Corp.** does not assume any liability arising out of the application or use of any product described herein; neither does it convey any license under its patent rights, nor the rights of others. The user of products in such applications shall assume all risks of such use and will agree to hold **Micro Commercial Components Corp.** and all the companies whose products are represented on our website, harmless against all damages.

#### \*\*\*LIFE SUPPORT\*\*\*

MCC's products are not authorized for use as critical components in life support devices or systems without the express written approval of Micro Commercial Components Corporation.

#### \*\*\*CUSTOMER AWARENESS\*\*\*

Counterfeiting of semiconductor parts is a growing problem in the industry. Micro Commercial Components (MCC) is taking strong measures to protect ourselves and our customers from the proliferation of counterfeit parts. MCC strongly encourages customers to purchase MCC parts either directly from MCC or from Authorized MCC Distributors who are listed by country on our web page cited below. Products customers buy either from MCC directly or from Authorized MCC Distributors are genuine parts, have full traceability, meet MCC's quality standards for handling and storage. MCC will not provide any warranty coverage or other assistance for parts bought from Unauthorized Sources. MCC is committed to combat this global problem and encourage our customers to do their part in stopping this practice by buying direct or from authorized distributors.