

SLD302B

Block-type 200mW High Power Laser Diode

Description

The SLD302B is a high power laser diode mounted on a $3 \times 3 \times 5$ mm Copper block.

It is ideal for applications which require a minimal distance between the laser facet and external optical parts.

Features

- Compact size $3 \times 3 \times 5$ mm block
- High power output Po = 200mW
- Hole for thermistor

Applications

- Solid state laser excitation
- Medical use

Structure

GaAlAs double hetero-type laser diode

Operating Lifetime

MTTF 10,000H (effective value) at Po = 180mW, Tc= 25°C

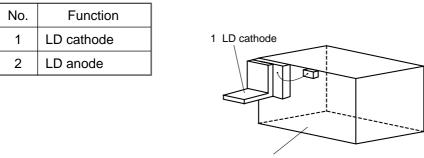
Absolute Maximum Ratings (Tc = 25°C)

 Optical power output 	Pomax	200	mW
 Recommended optical power output 	Po	180	mW
 Reverse voltage 	Vr LD	2	V
 Operating temperature 	Topr	-10 to +50	°C
 Storage temperature 	Tstg	-40 to +85	°C

Warranty

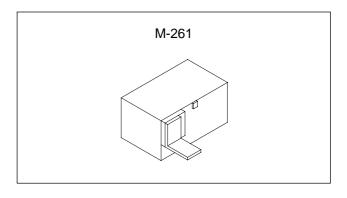
Reliability assurance does not apply to this product.

Pin Configuration



2 LD anode

Sony reserves the right to change products and specifications without prior notice. This information does not convey any license by any implication or otherwise under any patents or other right. Application circuits shown, if any, are typical examples illustrating the operation of the devices. Sony cannot assume responsibility for any problems arising out of the use of these circuits.

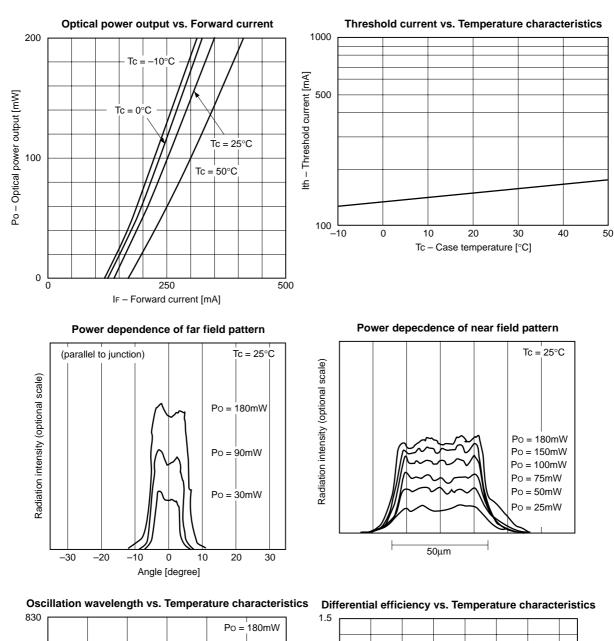


Electrical and Optical Characteristics

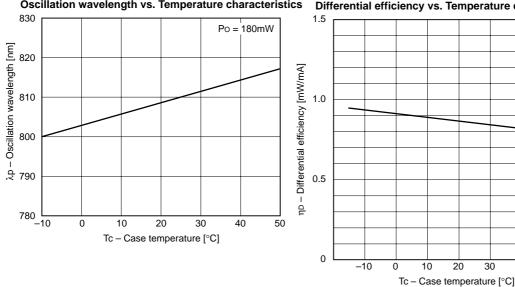
(Tc = 25°C)

	Item	Symbol	Conditions	Min.	Тур.	Max.	Unit
Threshold currer	nt	lth			150	200	mA
Operating currer	nt	Іор	Po = 180mW		350	500	mA
Operating voltag	e	Vop	Po = 180mW		1.9	3.0	V
Wavelength		λρ	Po = 180mW	770		840	nm
Radiation angle (F. W. H. M.*)	Perpendicular to junction	θ⊥	Po = 180mW		28	40	degree
	Parallel to junction	θ//			12	17	
Positional accuracy	Decition	ΔΧ				±300	
	Position	ΔΥ, ΔΖ	Po = 180mW			±100	μm
	Angle	$\Delta \phi \perp$				±3	degree
Differential efficient	ency	ηD	Po = 180mW	0.5	0.8		mW/mA

* F. W. H. M. : Full Width at Half Maximum



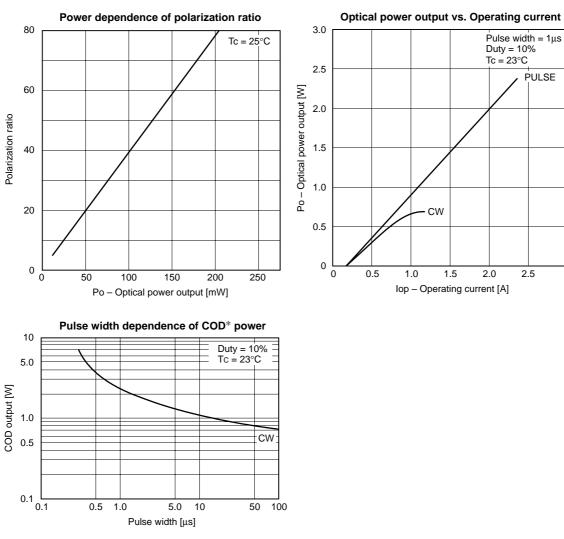
Example of Representative Characteristics



- 3 -

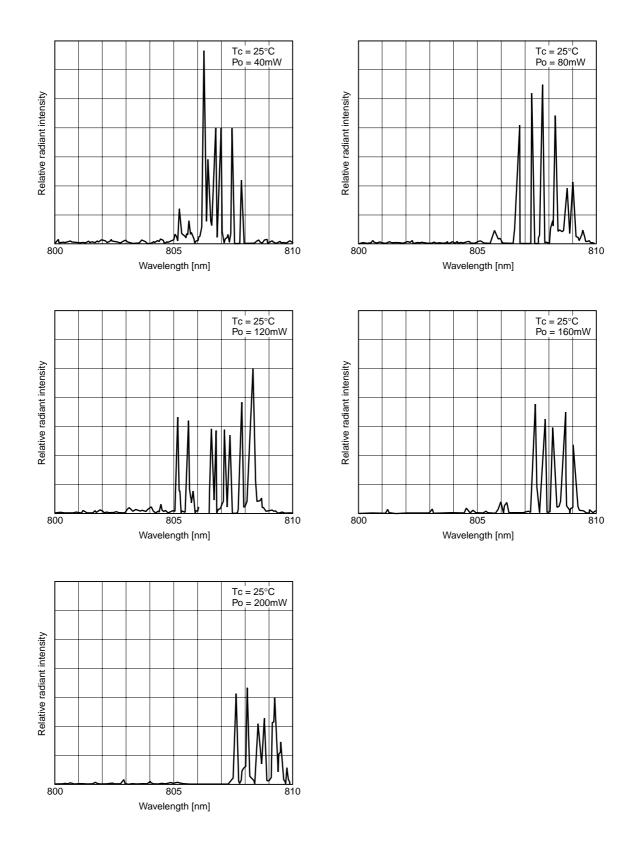
40

50

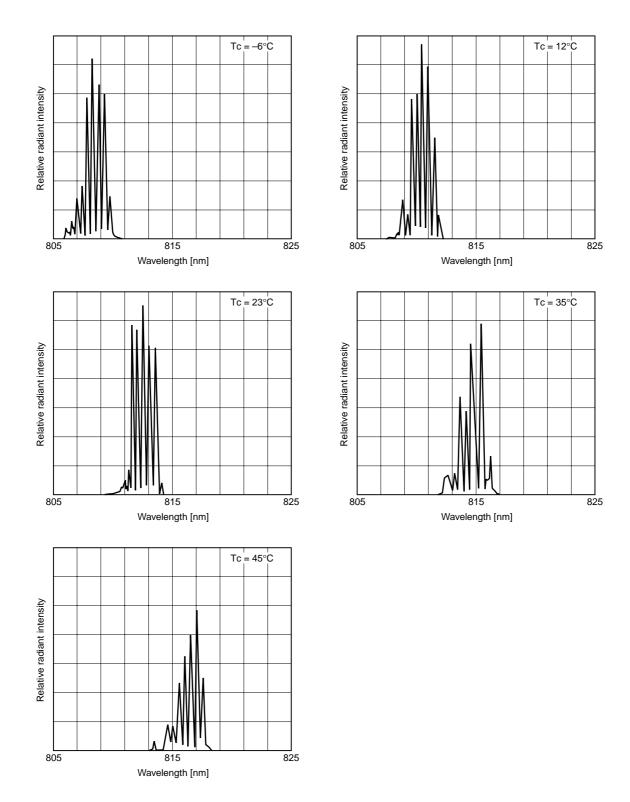


* COD (Catastrophic Optical Damage)

Power Dependence of Wavelength



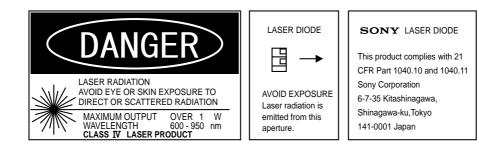
Temperature Dependence of Wavelength (Po = 180mW)



Notes on Operation

Care should be taken for the following points when using this product.

(1) This product corresponds to a Class 4 product under IEC60825-1 and JIS standard C6802 "Laser Product Emission Safety Standards".



(2) Eye protection against laser beams

Take care not to allow laser beams to enter your eyes under any circumstances.

For observing laser beams, ALWAYS use safety goggles that block laser beams. Usage of IR scopes, IR cameras and fluorescent plates is also recommended for monitoring laser beams safely.

(3) Gallium Arsenide

This product uses gallium arsenide (GaAs). This is not a problem for normal use, but GaAs vapors may be potentially hazardous to the human body. Therefore, never crush, heat to the maximum storage temperature or higher, or place the product in your mouth.

In addition, the following disposal methods are recommended when disposing of this product.

- 1. Engaging the services of a contractor certified in the collection, transport and intermediate treatment of items containing arsenic.
- 2. Managing the product through to final disposal as specially managed industrial waste which is handled separately from general industrial waste and household waste.

(4) Prevention of surge current and electrostatic discharge

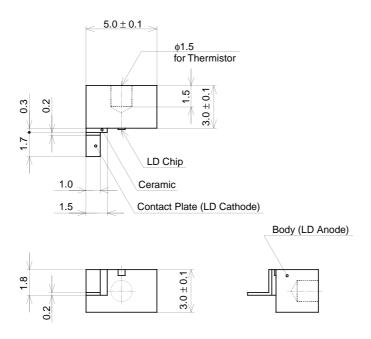
Laser diodes are most sensitive to electrostatic discharge among semiconductors. When a large current is passed through the laser diode for even an extremely short time, the strong light emitted from the laser diode promotes deterioration and then destruction of the laser diode. Therefore, note that surge current should not flow to the laser diode driving circuit from switches and others. Also, if the laser diode is handled carelessly, it may be destroyed instantly because electrostatic discharge is easily applied by a human body. Therefore, be extremely careful about overcurrent and electrostatic discharge.

(5) Use for special applications

This product is not designed or manufactured for use in equipment used under circumstances where failure may pose a risk to life and limb, or result in significant material damage, etc.

Consult your Sony sales representative when investigating use for medical, vehicle, nuclear power control or other special applications. Also, use the power supply that was designed not to exceed the optical power output specified at the absolute maximum ratings.

Package Outline Unit: mm



M-261

SONY CODE	M-261
EIAJ CODE	
JEDEC CODE	

PACKAGE STRUCTURE

PACKAGE MASS	1g	