Advance Information

Overvoltage Transient Suppressors

... designed for applications requiring a low voltage rectifier with reverse avalanche characteristics for use as reverse power transient suppressors. Developed to suppress transients in the automotive system, these devices operate in the forward mode as standard rectifiers or reverse mode as power avalanche rectifier and will protect electronic equipment from overvoltage conditions.

- Avalanche Voltage 24 to 32 Volts
- · High Power Capability
- Economical
- Increased Capacity by Parallel Operation

Mechanical Characteristics

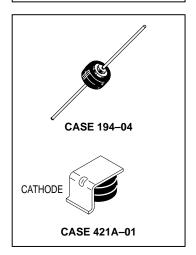
- · Case: Epoxy, Molded
- Weight: 2.5 grams (approximately)
- Finish: All External Surfaces Corrosion Resistant and Terminal Leads are Readily Solderable
- Lead Temperature for Soldering Purposes: 260°C Max. for 10 Seconds
- · Polarity: cathode polarity band
- MR2535L shipped 1000 units per plastic bag. Available Tape and Reeled, 800 units per reel by adding a "RL" suffix to the part number.
- MR2535S shipped pocket tape and reeled, 500 per 13" reel
- Marking: MR2535L, MR2535S

MAXIMUM RATINGS

www.DataSheet4U.com

MR2535L MR2535S

MEDIUM CURRENT OVERVOLTAGE TRANSIENT SUPPRESSORS



Rating	Symbol	Value	Unit
DC Peak Repetitive Reverse Voltage Working Peak Reverse Voltage DC Blocking Voltage	VRRM VRWM VR	20	Volts
Repetitive Peak Reverse Surge Current (Time Constant = 10 ms, Duty Cycle ≤ 1%, T _C = 25°C) (See Figure 1)	IRSM	110	Amps
Average Rectified Forward Current (Single Phase, Resistive Load, 60 Hz, T _C = 150°C)	Ю	35	Amps
Non–Repetitive Peak Surge Current Surge Supplied at Rated Load Conditions Halfwave, Single Phase	IFSM	600	Amps
Operating and Storage Junction Temperature Range	T _J , T _{stg}	-65 to +175	°C

THERMAL CHARACTERISTICS

Characteristic	Lead Length	Symbol	Max	Unit
Thermal Resistance, Junction to Lead @ Both Leads to Heat Sink, Equal Length	1/4" 3/8" 1/2"	R _θ JL	7.5 10 13	°C/W
Thermal Resistance Junction to Case		$R_{\theta JC}$	0.8*	°C/W

^{*}Typical

This document contains information on a new product. Specifications and information herein are subject to change without notice.



ELECTRICAL CHARACTERISTICS

Characteristic	Symbol	Min	Max	Unit
Instantaneous Forward Voltage (1) (iF = 100 Amps, T _C = 25°C)	٧F	_	1.1	Volts
Reverse Current (V _R = 20 Vdc, T _C = 25°C)	IR	_	200	nAdc
Breakdown Voltage (1) (I _R = 100 mAdc, T _C = 25°C)	V _(BR)	24	32	Volts
Breakdown Voltage (1) (I _R = 90 Amp, T _C = 150°C, PW = 80 μs)	V _(BR)	_	40	Volts
Breakdown Voltage Temperature Coefficient	V _(BR) TC	_	0.096*	%/°C
Forward Voltage Temperature Coefficient @ I _F = 10 mA	V _{FTC}	_	2*	mV/°C

⁽¹⁾ Pulse Test: Pulse Width \leq 300 μ s, Duty Cycle \leq 2%. *Typical

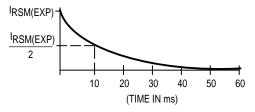
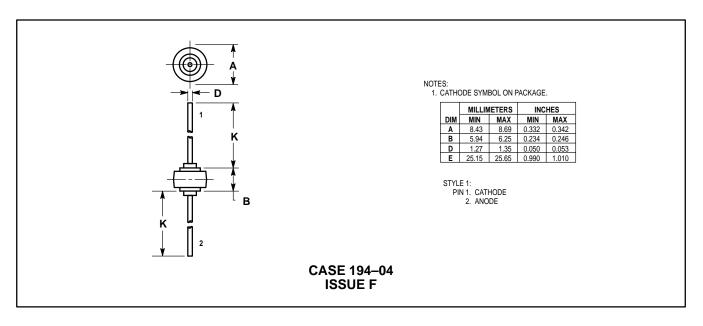
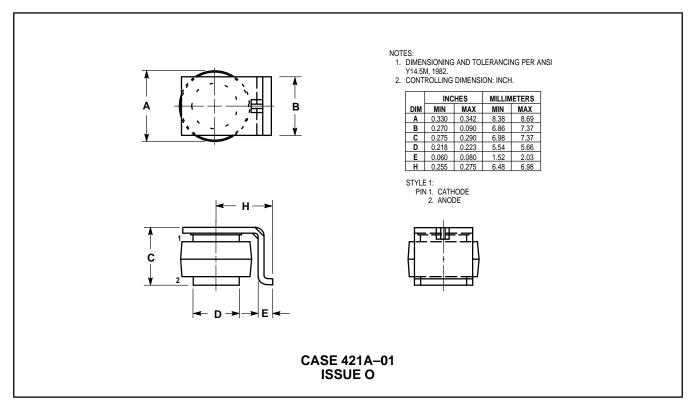


Figure 1. Surge Current Characteristics

2 Rectifier Device Data

PACKAGE DIMENSIONS





Rectifier Device Data 3

Motorola reserves the right to make changes without further notice to any products herein. Motorola makes no warranty, representation or guarantee regarding the suitability of its products for any particular purpose, nor does Motorola assume any liability arising out of the application or use of any product or circuit, and specifically disclaims any and all liability, including without limitation consequential or incidental damages. "Typical" parameters which may be provided in Motorola data sheets and/or specifications can and do vary in different applications and actual performance may vary over time. All operating parameters, including "Typical parameters, including or death may occur. Should Buyer purchase or use Motorola products for any such unintended or unauthorized application, Buyer shall indemnify and hold Motorola and its officers, employees, subsidiaries, affiliates, and distributors harmless against all claims, costs, damages, and expenses, and reasonable attorney fees arising out of, directly or indirectly, any claim of personal injury or death associated with such unintended or unauthorized use, even if such claim alleges that Motorola was negligent regarding the design or manufacture of the part. Motorola and (M) are registered trademarks of Motorola, Inc. Motorola, Inc. is an Equal Opportunity/Affirmative Action Employer.

USA/EUROPE/Locations Not Listed: Motorola Literature Distribution; P.O. Box 5405, Denver, Colorado 80217. 303-675-2140 or 1-800-441-2447

 $\textbf{Mfax}^{\text{\tiny{TM}}}\text{: RMFAX0@email.sps.mot.com} - \text{TOUCHTONE } 602-244-6609$

JAPAN: Nippon Motorola Ltd.: SPD, Strategic Planning Office, 4-32-1, Nishi-Gotanda, Shinagawa-ku, Tokyo 141, Japan. 81-3-5487-8488

ASIA/PACIFIC: Motorola Semiconductors H.K. Ltd.; 8B Tai Ping Industrial Park, US & Canada ONLY 1-800-774-1848 51 Ting Kok Road, Tai Po, N.T., Hong Kong. 852-26629298

Mfax is a trademark of Motorola. Inc.

INTERNET: http://motorola.com/sps



MR2535L/D