



3.5mm Female Bulkhead Connector Clamp/Solder Attachment For PE-SR402AL, PE-SR402FL, RG402

TECHNICAL DATA SHEET

PE4985

3.5mm Female Bulkhead Connector Clamp/Solder Attachment For PE-SR402AL, PE-SR402FL, RG402

Configuration

Connector 3.5mm Female

Connector Interface Type PE-SR402AL,PE-SR402FL,RG402

Cable Attachment Method (Shield/Contact)

Body Style

Mount Method

Clamp/Solder

Straight

Bulkhead

Electrical Specifications

Impedance, Ohms 5

Mechanical Specifications

Size

 Length, in [mm]
 0.865 [21.97]

 Width/Dia., in [mm]
 0.438 [11.13]

 Weight, lbs [g]
 0.013 [5.9]

Connector

Type 3.5mm Female

Contact Material and Plating Gold

Body Material and Plating Passivated Stainless Steel

Dielectric Type PT

Compliance Certifications (visit www.Pasternack.com for current document)

RoHS Compliant Yes

Plotted and Other Data

Notes: Values at 25 °C, sea level

3.5mm Female Bulkhead Connector Clamp/Solder Attachment For PE-SR402AL, PE-SR402FL, RG402 from Pasternack Enterprises has same day shipment for domestic and International orders. Our RF, microwave and fiber optic products maintain a 99% availability and are part of the broadest selection in the industry.

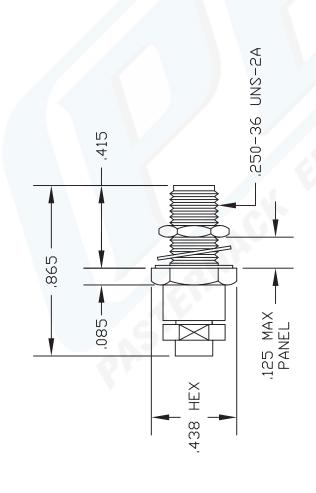
Click the following link (or enter part number in "SEARCH" on website) to obtain additional part information including price, inventory and certifications: 3.5mm Female Bulkhead Connector Clamp/Solder Attachment For PE-SR402AL, PE-SR402FL, RG402 PE4985

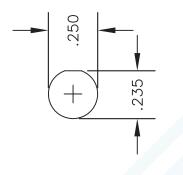
URL: http://www.pasternack.com/3.5mm-female-standard-pe-sr402al-pe-sr402fl-rg402-connector-pe4985-p.aspx

The information contained in this document is accurate to the best of our knowledge and representative of the part described herein. It may be necessary to make modifications to the part and/or the documentation of the part, in order to implement improvements. Pasternack reserves the right to make such changes as required. Unless otherwise stated, all specifications are nominal.

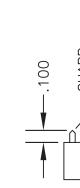


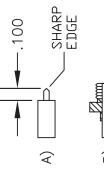
PASSIVATED STAINLESS STEEL
GOLD PLAIED
STAINLESS STEEL GOLD PLATED
빌





MOUNTING HOLE





 $\widehat{\mathbb{B}}$

ASSEMBLY PROCEDURES

- 1. STRIP CABLE AS SHOWN IN (A). DO NOT NICK CENTER CONDUCTOR.
- 2. INSERT CABLE THROUGH CLAMP NUT AS SHOWN IN (B). SOLDER OUTER CONDUCTOR TO CLAMP NUT.
- SCREW ASSEMBLY INTO BODY & TIGHTEN. М.



PASTERNACK ENTERPRISES, INC.

P.O BOX 16759, IRVINE, CA 92623 PHONE (949) 261-1920 FAX (949) 261-7451

WEB ADDRESS: www.pasternack.com E-MAIL ADDRESS: sales@pasternack.com

	S	
al la	Ħ	
hase	RO	
23(6)	BE	
. 34	⊗ II	
2	IAL	
MAIL ADDIALOG, sales@pasterliach.or	COAXIAL & FIBER OPTICS	
1	ŏ	
ì		

	3.5mm FEMALE, BULKHEAD, SOLDER/CLA	ATTACHMENT FOR RG402, PE-SR402AL &	PE-SR402FL
ı			

MΡ

127

SCALE N/A

CAD FILE 061702

SIZE A FSCM NO. 53919

PE4985

DWG TITLE

DES.

3.5mm FEMALE, BULKHEAD, SOLDER/CI ATTACHMENT FOR RG402, PE-SR402AL PE-SR402FL
35 AT

- NOTES:
 1. UNLESS OTHERWISE SPECIFIED ALL DIMENSIONS ARE NOMINAL.
 2. ALL SPECIFICATIONS ARE SUBJECT TO CHANGE WITHOUT NOTICE AT ANY TIME.