## RSX501L-20

20V 5.0A

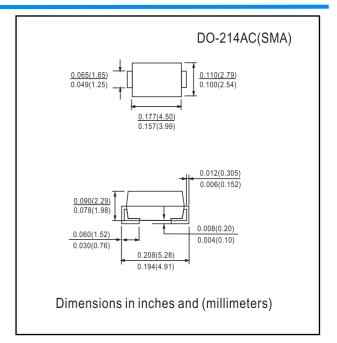
#### **FEATURES**

- Small power mold type
- Low forward voltage
- Low reverse current
- High reliability

### **MECHANICAL DATA**

Case: SMA (DO-214AC), molded plastic
Epoxy: UL 94V-0 rate flame retardant
Lead: Lead formed for surface mount
Polarity: Color band denotes cathode end

• Mounting Position: Any



## MAXIMUM RATINGS AND ELECTRICAL CHARACTERISTICS

Ratings at 25 °C ambient temperature unless otherwise specified. Single phase, half wave 60 Hz, resistive or inductive load. For capacitive load, derate current by 20%.

Parameter	Symbol	Value	Unit
Maximum Repetitive Peak Reverse Voltage	$V_{RM}$	25	V
Maximum Reverse Voltage	$V_R$	20	V
Maximum Average Forward Current 1)	I <sub>F(AV)</sub>	5	А
Maximum Peak Forward Surge Current (60 Hz, One Cycle)	I <sub>FSM</sub>	70	А
Maximum Forward Voltage at 3 A	V <sub>F</sub>	0.39	V
Maximum Reverse Current at 20 V	I <sub>R</sub>	500	μΑ
Junction Temperature	T <sub>J</sub>	125	°C
Storage Temperature Range	Ts	- 40 to + 125	°C

<sup>&</sup>lt;sup>1)</sup>  $T_C = 90$  °C max. mounted on epoxy board. 180 ° half sine wave.

# SURFACE MOUNT SCHOTTKY BARRIER DIODE

20V 5.0A

#### RATINGS AND CHARACTERISTIC CURVES RSX501L-20

FIG.1 - DERATING CURVE ( $I_{F(AV)}$  -  $T_C$ )

AVERAGE FORWARD CURRENT, (A)

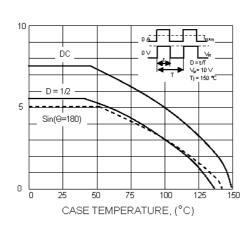


FIG.2 - I<sub>FSM</sub> - CYCLE CHARACTERISTICS

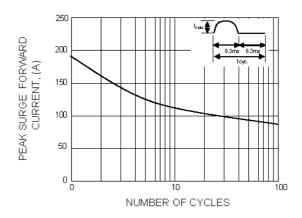


FIG.3 - VF - IF CHARACTERISTICS

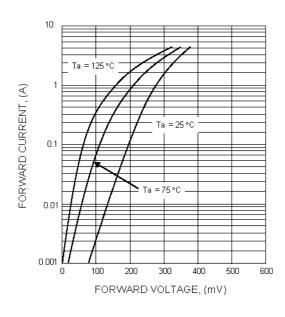
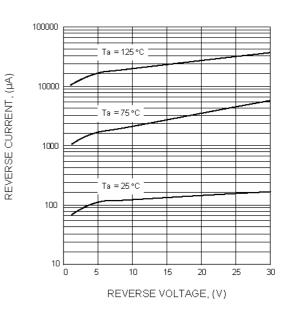


FIG.4 - VR - IR CHARACTERISTICS



2 of 2