7.4 x 3.4 x 1.8 mm SMD CERAMIC RESONATOR

AWSZT-MGD

Pb in ceramic (exempt per RoHS 2002/95/EC Annex (7)) Compliant





FEATURES:

- Low resonant impedance
- IR reflow capable
- Low cost

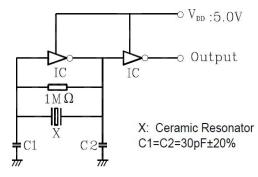
> APPLICATIONS:

- Remote controls, Microprocessor clocks, Mobile phones, DVD & CD-Roms, Electric appliances
- Consumer electronics

ELECTRICAL CHARACTERISTICS:

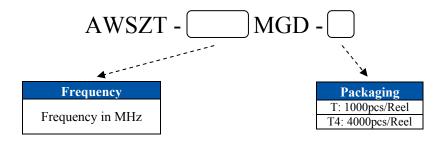
| Parameters | | Minimum | Typical | Maximum | Units | Notes |
|---|------------------|---------|---------|---------|-------|---------------------|
| Frequency Range | | 2.00 | | 8.00 | MHz | |
| Resonant Impedance (Ro) | | | | 100 | | 2.00 MHz - 2.99 MHz |
| | | | | 50 | Ω | 3.00 MHz - 3.49 MHz |
| | | | | 30 | | 3.50 MHz - 8.00 MHz |
| Load Capacitance for Test Circuit (C1=C2) | | 24 | 30 | 36 | pF | |
| Frequency Tolerance | | -0.5 | | +0.5 | % | |
| Frequency Stability | | -0.3 | | +0.3 | % | -25°C to +85°C |
| Withstanding Voltage | | | 50 | | V | DC, 1 min |
| Rating Voltage | (1) D.C. Voltage | | | 6 | V | |
| | (2) A.C. Voltage | | | 15 | Vp-p. | |
| Insulation Resistance | | 100 | | | ΜΩ | 10V, 1min |
| Operation Temperature | | -25 | | 85 | °C | |
| Storage Temperature | | -55 | | 85 | °C | |
| Aging Rate (Fosc) (10 years) | | -0.3 | | 0.3 | % | |

TEST CONDITION AND TEST CIRCUIT:



Parts shall be measured under a condition (Temp.: 20±15°C, Humidity: 65±20% R.H.) unless the standard condition (Temp: 25±3°C, Humidity: 65±10% R.H.) is regulated to measure

OPTIONS & PART







7.4 x 3.4 x 1.8 mm SMD CERAMIC RESONATOR

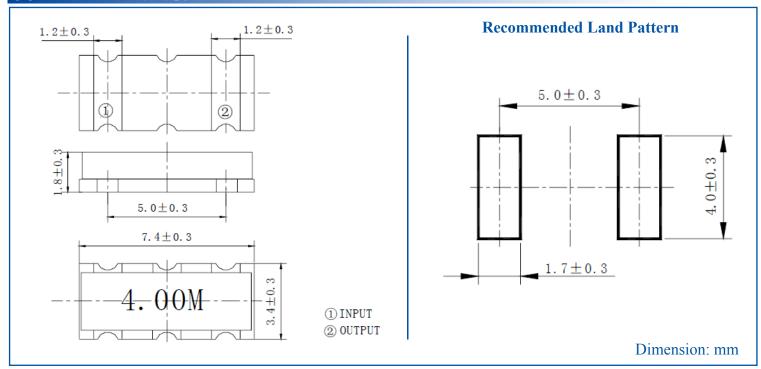
AWSZT-MGD

Pb in ceramic (exempt per RoHS 2002/95/EC Annex (7)) Compliant

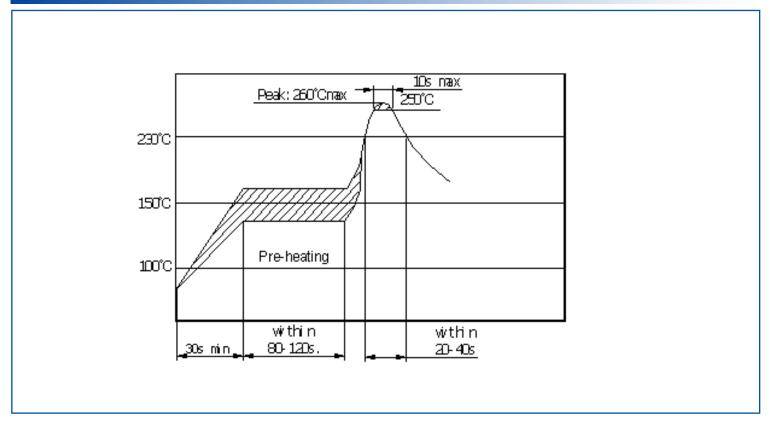




OUTLINE DRAWING:



REFLOW PROFILE:







7.4 x 3.4 x 1.8 mm SMD CERAMIC RESONATOR

AWSZT-MGD

Pb in ceramic (exempt per RoHS 2002/95/EC Annex (7))

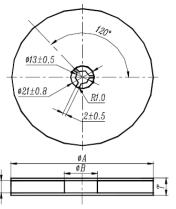




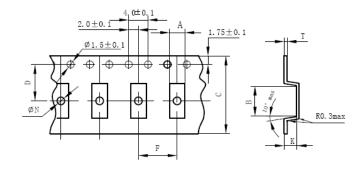
Dimensions: mm

TAPE & REEL:





| | | 1 | 1 | | | |
|---------------|-------|---------|----------|----------|-----------------|-------------------|
| Reel Quantity | ФА | ΦВ | W | T | Pieces per reel | Carrier tape size |
| 1000 (T) | 179±2 | 60 typ. | 16.4 min | 22.4 max | 1000 typ. | 16 |
| 4000 (T4) | 330+3 | 80 min | 16.4 min | 22.4 max | 4000 typ | 16 |



| A | В | С | D | F | ØN | K | T |
|---------|---------|----------|---------|---------|-----------|---------|----------|
| 3.8±0.2 | 7.8±0.2 | 16.0±0.2 | 7.5±0.1 | 8.0±0.1 | 1.55±0.05 | 2.1±0.1 | 0.3±0.05 |

CAUTION:

- (1) Do not apply excess mechanical stress to the component body or terminations. Do not attempt to re-form or bend the components as this will cause damage to the component.
- (2) This component is not hermetically sealed. Do not clean or wash the component.
- (3) Reflow Soldering: Do not use strong acidity flux, such as flux with chlorine content of greater than 0.2wt% during Reflow Soldering.
- (4) Do not expose the component to open flame.
- (5) This specification applies to the functionality of the component as a single unit.
- (6) Shelf Life: The warranted Shelf Life of this product is Six Months after the Delivery Date under the conditions of sealed, unopened, original packaging.
- (7) Storage Conditions: If the product is to be stored for a period greater than Six Months after the Delivery Date, it is recommended that customers confirm the solderability and characteristics for the product prior to use.
- (8) This product is not recommended for use in the following applications: Automotive, Medical, Military, Safety, or any other high-reliability, life dependant applications. Contact Abracon Corporation prior to using this product when in doubt.

ATTENTION: Abracon Corporation's products are COTS – Commercial-Off-The-Shelf products; suitable for Commercial, Industrial and, where designated, Automotive Applications. Abracon's products are not specifically designed for Military, Aviation, Aerospace, Life-dependant Medical applications or any application requiring high reliability where component failure could result in loss of life and/or property. For applications requiring high reliability and/or presenting an extreme operating environment, written consent and authorization from Abracon Corporation is required. Please contact Abracon Corporation for more information.



