COILTRONICS®





Description


- Low profile 4.0 mm max
- Inductance range from 1.5 uH to 330 uH
- Current range from 10.0 to 0.70 Amps
- Ferrite Shielded, low EMI
- RoHS compliant (-R option)

Applications

- Computer and portable power devices
- LCD panels, DVD players
- DC-DC converters
- · Buck, boost, forward, and resonant converters
- Noise filtering and filter chokes

Environmental Data

- Storage temperature range: -40°C to +125°C
- Operating ambient temperature range: -40°C to +85°C (range is application specific)
- Infrared reflow temperature: +260°C for 10 seconds



Packaging

• Supplied in tape and reel packaging, 600 parts per 13" reel

Part Number	Rated Inductance (µH)	OCL nominal (1) ± 30% (µH)	Irms (2) Amperes	Isat (3) Amperes	DCR (mΩ) Max. @ 20°C
CD1-1R5	1.5	1.5	8.30	10.00	8.1
CD1-2R5	2.5	2.5	7.30	7.50	10.0
CD1-3R8	3.8	3.8	6.55	6.00	13.0
CD1-5R2	5.2	5.2	5.05	5.50	22.0
CD1-7R0	7.0	7.0	4.55	4.80	27.0
CD1-100	10.0	10.0	4.00	4.40	35.0
CD1-150	15.0	15.0	3.35	3.60	50.0
CD1-220	22.0	22.0	2.77	2.90	73.0
CD1-330	33.0	33.0	2.45	2.30	93.0
CD1-470	47.0	47.0	2.09	2.10	128
CD1-680	68.0	68.0	1.62	1.50	213
CD1-101	100	100	1.36	1.35	304
CD1-151	150	150	1.05	1.15	506
CD1-221	220	220	0.86	0.92	756
CD1-331	330	330	0.72	0.70	1090

¹⁾ Test Parameters: 100kHz, 0.25 Vrms

OPTION CODE			
Option Code	Description		
-R	RoHS compliant version		

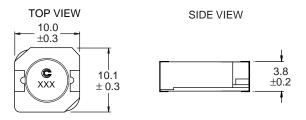
Part number definition:

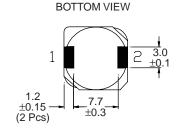
First 3 characters = Product code and size. Last 3 characters = Inductance in µH.

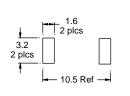
R = decimal point.

If no R is present third character = # of zeros.

Mechanical Diagrams







RECOMMENDED PCB LAYOUT

Dimensions in Millimeters

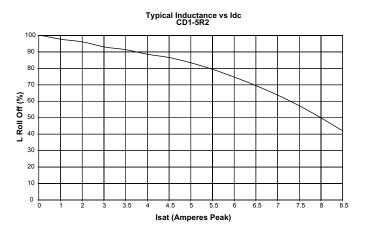
²⁾ Irms Amperes for approximately ΔT of 40°C above 85°C ambient 3) Isat Amperes Peak for 35% max. rolloff (@20°C)

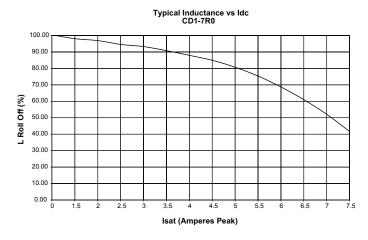


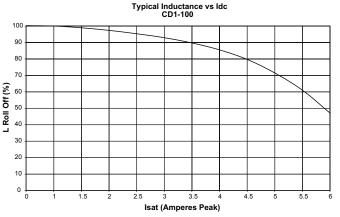
COILTRONICS®



Isat (Amperes Peak)









PM-4117 7/05

Visit us on the Web at www.cooperET.com

© Cooper Electronic Technologies 2005 3601 Quantum Boulevard Boynton Beach, Florida 33426-8638 Tel: +1-561-752-5000 Toll Free: +1-888-414-2645 Fax: +1-561-742-1178

This bulletin is intended to present product design solutions and technical information that will help the end user with design applications. Cooper Electronic Technologies reserves the right, without notice, to change design or construction of any products and to discontinue or limit distribution of any products. Cooper Electronic Technologies also reserves the right to change or update, without notice, any technical information contained in this bulletin. Once a product has been selected, it should be tested by the user in all possible applications.

Life Support Policy: Cooper Electronic Technologies does not authorize the use of any of its products for use in life support devices or systems without the express written approval of an officer of the Company. Life support systems are devices which support or sustain life, and whose failure to perform, when properly used in accordance with instructions for use provided in the labeling, can be reasonably expected to result in significant injury to the user.