

## LES SERIES - 15 WATT

#### DESCRIPTION

LES DC/DC converters provide up to 15 Watts of output power in an industry standard package and footprint. With a maximum case temperature of 100°C, the LES is well suited for the most demanding telecom, networking, and industrial applications. The LES features 1500 VDC isolation, short circuit, and overtemperature protection, as well as six-sided shielding. The LES is available with optional enable and voltage trim. Please see the IAD series for dual-output applications.

# AL PORT OF THE PARTY OF THE PAR

#### **TECHNICAL SPECIFICATIONS**

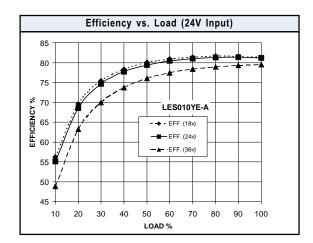
	Input
Voltage Range	
24 VDC Nominal	18 - 36 VDC
48 VDC Nominal	36 - 75 VDC
Reflected Ripple	50 mA

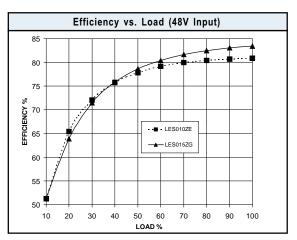
Output	
Setpoint Accuracy	±1%
Line Regulation V <sub>in</sub> Min V <sub>in</sub> Max., I <sub>out</sub> Rated	0.2% V <sub>out</sub>
Load Regulation I <sub>out</sub> Min I <sub>out</sub> Max., V <sub>in</sub> Nom.	0.5% V <sub>out</sub>
Minimum Output Current	10% I <sub>out</sub> Rated
Dynamic Regulation, Loadstep	25% I <sub>out</sub>
Pk Deviation	2% V <sub>out</sub>
Settling Time	500 μs
Voltage Trim Range	±10%
Short Circuit / Overcurrent Protection	Shutdown / Hiccup
Current Limit Threshold Range, % of I Rated	110 - 150%
Short Circuit Current Max.	200% I <sub>out</sub>
OVP Trip Range	115 -140% V <sub>out</sub> Nom.
OVP Type	Second Control Loop

General			
Turn-On Time	10 ms		
Remote Shutdown	Positive/Negative Logic		
Switching Frequency	400 kHz		
Isolation			
Input - Output	1500 VDC		
Output - Case	500 VDC		
Temperature Coefficient	0.02 ppm/°C		
Case Temperature			
Operating Range	-40 To +100°C		
Storage Range	-40 To +125°C		
Humidity Max., Non-Condensing	95%		
Vibration, 3 Axes, 5 Min Each	5 g, 10 - 55 Hz		
MTBF† (Bellcore TR-NWT-000332)	2.5 X 10 <sup>6</sup> hrs		
Safety	UL, cUL, TUV		

#### **FEATURES**

- Industry Standard Package
- Industry Standard Pinout
- 85°C Case Operation
- Short Circuit Protection
- 24V and 48V Inputs
- Input Pi Filter and 6-Sided Shielding
- · Regulated Outputs
- 1500V Isolation





# Notes † MTBF predictions may vary slightly from model to model. Specifications typically at 25°C, normal line, and full load, unless otherwise stated. Soldering Conditions: I/O pins, 260°C, ten seconds; fully compatible with commercial wave-soldering equipment. Safety: Agency approvals may vary from model to model. Please consult factory for specific model information. Units are water-washable and fully compatible with commercial spray or immersion post wave-solder washing equipment.



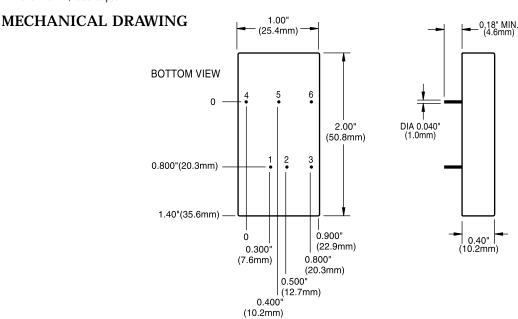
# LES SERIES - 15 WATT

MODELS - (See the last page of this file for options.)

Vin (Volts)	Vin Range (Volts)	lin Max* (Amps)	Vout (Volts)	lout Rated (Amps)	Ripple & Noise Pk-Pk (mV)	Efficiency Typ. **	Model
24	18 - 36	1.00	15	1.00	150	86%	LES015YJ
24	18 - 36	1.00	12	1.25	120	83%	LES015YH †
24	18 - 36	1.10	5	3.00	100	82%	LES015YG
24	18 - 36	0.80	3.3	3.00	100	79%	LES010YE
24	18 - 36	0.60	2.5	3.00	75	77%	LES008YD †
48	36 - 75	0.50	15	1.00	150	87%	LES015ZJ †
48	36 - 75	0.50	12	1.25	120	85%	LES015ZH †
48	36 - 75	0.60	5	3.00	100	82%	LES015ZG
48	36 - 75	0.40	3.3	3.00	100	79%	LES010ZE
48	36 - 75	0.35	2.5	3.00	75	77%	LES008ZD †

<sup>†</sup> Denotes advanced product release. Consult factory for product availability.

<sup>\*\*</sup> At nominal Vin, rated output.



Thermal Impedance			
Natural Convection 100 LFM 200 LFM 300 LFM 400 LFM	15.4 °C/W 12.2 °C/W 9.3 °C/W 7.4 °C/W 6.4 °C/W		
Note: Thermal impedance data is dependent on many environmental factors. The exact thermal performance should be validated for specific application.			

P	in	Function
	1 2 3	+V <sub>in</sub> -V <sub>in</sub> No Pin
	4 5	(Shutdown) +V out No Pin
	6	(Trim) -V <sub>out</sub>

Tolerances		
Inches: .XX ± 0.020 .XXX ± 0.010	(Millimeters) .X ± 0.5 .XX ± 0.25	
Pin: ± 0.002	± 0.05	
Case: + 0.04, - 0.00	+ 1.0, - 0.00	
( Dimensions as listed unless otherwise specified.)		

<sup>\*</sup> Maximum input current at minimum input voltage, maximum rated output power.



### **OPTIONS**

When ordering equipment options, use the following suffix information. Select the option(s) that you prefer and add them to the model number. Example ordering options are located below the options table.

OPTION	SUFFIX	APPLICABLE SERIES	REMARKS
Negative Logic	N	HAS, HBD, HBS, HES, LES, QBS, QES, TES, TQD	TTL "Low" Turns Module ON TTL "High" Turns Module OFF
Lucent Compatible Trim	Т	HAS, HBD, HBS, HES, QBS, QES	
Terminal Strip	TS	xws	
Trim	1	IAS, LES	
Enable	2	IAD, IAS, LES, SMS	
Trim and Enable	3	IAS, LES	
Current Share	4	SMS	
Headerless	Y	Encapsulated EWS, IWS, OWS	
PIN LENGTH AND HEATSINK OPTIONS			Standard Pin Length is 0.180" (4.6mm)
0.110" (2.8mm) Pin Length	8	All Units (Except SMS)	
0.150" (3.8mm) Pin Length	9	All Units (Except SMS)	
0.24" (6.1mm) Horizontal Heatsink	1H	All Units (Except DIP, SIP, and SM Packages)	Includes Thermal Pad
0.24" (6.1mm) Vertical Heatsink	1V	All Units (Except DIP, SIP, and SM Packages)	Includes Thermal Pad
0.45" (11.4mm) Horizontal Heatsink	2H	All Units (Except DIP, SIP, and SM Packages)	Includes Thermal Pad
0.45" (11.4mm) Vertical Heatsink	2V	All Units (Except DIP, SIP, and SM Packages)	Includes Thermal Pad
0.95" (24.1mm) Horizontal Heatsink	ЗН	All Units (Except DIP, SIP, and SM Packages)	Includes Thermal Pad
0.95" (24.1mm) Vertical Heatsink	3V	All Units (Except DIP, SIP, and SM Packages)	Includes Thermal Pad

Example Options: HBS050ZG-ANT3V = HBS050ZG-A with negative logic, Lucent compatible trim, and 0.95" vertical heatsink.

LES015YJ-3N = LES015YJ with optional trim and enable, negative logic. QBS066ZG-AT8 = QBS066ZG-A with Lucent compatible trim and 0.110" pin length.

NUCLEAR AND MEDICAL APPLICATIONS Power-One products are not authorized for use as critical components in life support systems, equipment used in hazardous environments, or nuclear control systems without the express written consent of the President of Power-Once, Inc.

TECHNICAL REVISIONS The appearance of products, including safety agency certifications pictured on labels, may change depending on the date manufactured. Specifications are subject to change without notice.