

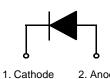
Ultrafast Rectifier

FFPF10UP60S

Features

- · Ultrafast with soft recovery $(@ I_F = 1A), < 40ns$
- Reverse Voltage, 600V
- Forward Voltage (@ $T_C = 60^{\circ}C$), < 2V
- Enhanced Avalanche Energy

TO-220F-2L



2. Anode

Applications

- General purpose
- Switching mode power supply
- · Free-wheeling diode for motor application
- Power switching circuits

Absolute Maximum Ratings T_C=25°C unless otherwise noted

Symbol	Parameter	Value	Units
V _{RRM}	Peak Repetitive Reverse Voltage	600	V
I _{F(AV)}	Average Rectified Forward Current @ T _C = 60°C	10	Α
I _{FSM}	Non-repetitive Peak Surge Current 60Hz Single Half-Sine Wave	50	А
T _{J,} T _{STG}	Operating Junction and Storage Temperature	- 65 to +150	°C

Thermal Characteristics

Symbol	Parameter	Value	Units
$R_{\theta JC}$	Maximum Thermal Resistance, Junction to Case	4.5	°C/W

Electrical Characteristics T_C=25 °C unless otherwise noted

Symbol	Parameter			Тур.	Max.	Units
V _{FM} *	Maximum Instantaneous Forward Voltage					V
	I _F = 10A	$T_{C} = 25 ^{\circ}\text{C}$ $T_{C} = 100 ^{\circ}\text{C}$	-	-	2.2	
	I _F = 10A	T _C = 100 °C	-	-	2.0	
I _{RM} *	Maximum Instantaneous Reverse Current					μΑ
	@ rated V _R	$T_C = 25 ^{\circ}C$ $T_C = 100 ^{\circ}C$	-	-	100	
		T _C = 100 °C	-	-	500	
t _{rr}	Reverse Recovery Time		-	34	40	ns
I _{rr}	Reverse Recovery Current			1.0	1.5	Α
Q _{rr}	Reverse Recovery Charge		-	17	30	nC
	$(I_F = 1A, di/dt = 100A/\mu s)$					
t _{rr}	Maximum Reverse Recovery Time		-	58	-	ns
	$(I_F = 10A, di/dt = 200A/\mu s)$					
W _{AVL}	Avalanche Energy (L=40mH)		20	-	-	mJ

 $^{^{\}star}$ Pulse Test: Pulse Width=300µs, Duty Cycle=2%

Typical Characteristics

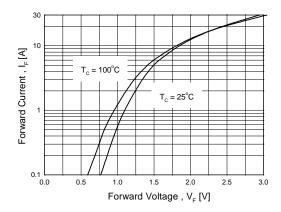
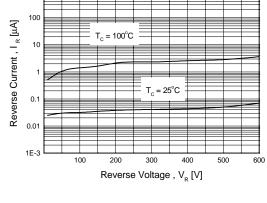


Figure 1. Typical Forward Voltage Drop vs. Forward Current



1000

Figure 2. Typical Reverse Current vs. Reverse Voltage

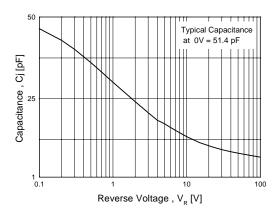


Figure 3. Typical Junction Capacitance

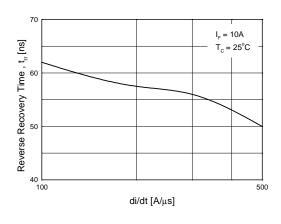


Figure 4. Typical Reverse Recovery Time vs. di/dt

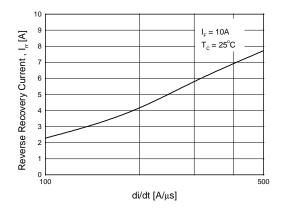


Figure 5. Typical Reverse Recovery Current vs. di/dt

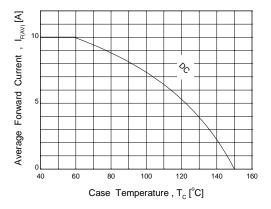
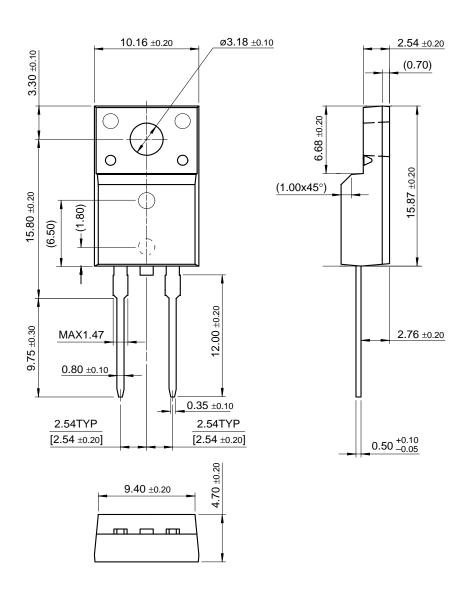


Figure 6. Forward Current Derating Curve

©2004 Fairchild Semiconductor Corporation Rev. A, May 2004

Package Dimensions

TO-220F-2L



Dimensions in Millimeters

TRADEMARKS

The following are registered and unregistered trademarks Fairchild Semiconductor owns or is authorized to use and is not intended to be an exhaustive list of all such trademarks.

$ACEx^{TM}$	FAST [®]	ISOPLANAR™	Power247™	SuperFET™
ActiveArray™	FASTr™	LittleFET™	PowerSaver™	SuperSOT™-3
Bottomless™	FPS™	MICROCOUPLER™	PowerTrench [®]	SuperSOT™-6
CoolFET™	FRFET™	MicroFET™	QFET™	SuperSOT™-8
CROSSVOLT™	GlobalOptoisolator™	MicroPak™	QS™	SyncFET™
DOME™	GTO™	MICROWIRE™	QT Optoelectronics™	TinyLogic [®]
EcoSPARK™	HiSeC™	MSX™	Quiet Series™	TINYOPTO™
E ² CMOS™	I ² C™	MSXPro™	RapidConfigure™	TruTranslation™
EnSigna™	i-Lo™	OCX™	RapidConnect™	UHC™
FACT™	ImpliedDisconnect™	OCXPro™	μSerDes™	UltraFET [®]
FACT Quiet series™		OPTOLOGIC [®]	SILENT SWITCHER®	VCX™
Across the board. Around the world.™		OPTOPLANAR™	SMART START™	
The Power Franchise	3	PACMAN™	SPM™	
Programmable Active	Droop™	POP™	Stealth™	

DISCLAIMER

FAIRCHILD SEMICONDUCTOR RESERVES THE RIGHT TO MAKE CHANGES WITHOUT FURTHER NOTICE TO ANY PRODUCTS HEREIN TO IMPROVE RELIABILITY, FUNCTION OR DESIGN. FAIRCHILD DOES NOT ASSUME ANY LIABILITY ARISING OUT OF THE APPLICATION OR USE OF ANY PRODUCT OR CIRCUIT DESCRIBED HEREIN; NEITHER DOES IT CONVEY ANY LICENSE UNDER ITS PATENT RIGHTS, NOR THE RIGHTS OF OTHERS.

LIFE SUPPORT POLICY

FAIRCHILD'S PRODUCTS ARE NOT AUTHORIZED FOR USE AS CRITICAL COMPONENTS IN LIFE SUPPORT DEVICES OR SYSTEMS WITHOUT THE EXPRESS WRITTEN APPROVAL OF FAIRCHILD SEMICONDUCTOR CORPORATION.

As used herein:

- 1. Life support devices or systems are devices or systems which, (a) are intended for surgical implant into the body, or (b) support or sustain life, or (c) whose failure to perform when properly used in accordance with instructions for use provided in the labeling, can be reasonably expected to result in significant injury to the user.
- 2. A critical component is any component of a life support device or system whose failure to perform can be reasonably expected to cause the failure of the life support device or system, or to affect its safety or effectiveness.

PRODUCT STATUS DEFINITIONS

Definition of Terms

Datasheet Identification	Product Status	Definition			
Advance Information	Formative or In Design	This datasheet contains the design specifications for product development. Specifications may change in any manner without notice.			
Preliminary	First Production	This datasheet contains preliminary data, and supplementary data will be published at a later date. Fairchild Semiconductor reserves the right to make changes at any time without notice in order to improve design.			
No Identification Needed	Full Production	This datasheet contains final specifications. Fairchild Semiconductor reserves the right to make changes at any time without notice in order to improve design.			
Obsolete	Not In Production	This datasheet contains specifications on a product that has been discontinued by Fairchild semiconductor. The datasheet is printed for reference information only.			

Home >> Find products >>

FFPF10UP60S

10A/600V UltraFast Rectifier

Contents

Features

Qualification Support

- Applications
- Product status/pricing/packaging
- Order Samples

Features

- Ultrafast with soft recovery (@ I_F = 1A), < 40ns
- Reverse Voltage, 600V
- Forward Voltage (@ T_C = 60°C), < 2V
- Enhanced Avalanche Energy

back to top

Applications

- General purpose
- Switching mode power supply
- Free-wheeling diode for motor application
- Power switching circuits

back to top

Product status/pricing/packaging

BUY

BUY

Datasheet
Download this
datasheet



e-mail this datasheet



This page Print version

Related Links

Request samples

How to order products

Product Change Notices (PCNs)

Support

Sales support

Quality and reliability

Design center

Product	Product status	Pb-free Status	Pricing*	Package type	Leads	Packing method	Package Marking Convention**
FFPF10UP60STU	Full Production	Full Production	\$0.56	TO-220F	2	RAIL	Line 1: \$Y (Fairchild logo) & Z (Asm. Plant Code) & 4 (4-Digit Date Code)

^{*} Fairchild 1,000 piece Budgetary Pricing

^{**} A sample button will appear if the part is available through Fairchild's on-line samples program. If there is no sample button, please

contact a Fairchild distributor to obtain samples



Indicates product with Pb-free second-level interconnect. For more information click here.

Package marking information for product FFPF10UP60S is available. Click here for more information.

back to top

Qualification Support

Click on a product for detailed qualification data



back to top

© 2007 Fairchild Semiconductor



Products | Design Center | Support | Company News | Investors | My Fairchild | Contact Us | Site Index | Privacy Policy | Site Terms & Conditions | Standard Terms & Conditions |