

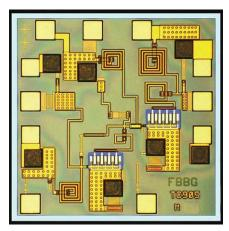
Agilent HMMC-5618 6–20 GHz Medium Power Amplifier

1GG6-8002

Data Sheet

Features

- High efficiency:
 11% @ P_{-1 dB} typical
- Output power, P_{-1 dB}:
 18 dBm typical
- High gain: 14 dB typical
- Flat gain response: ±0.5 dB typical
- Low input/output VSWR:
 < 1.7:1 typical
- Single supply bias: 5 volts (@ 115 mA typical) with optional gate bias



Chip size: 920 x 920 µm (36.2 x 36.2 mils)

Chip size tolerance: $\pm 10 \mu m (\pm 0.4 mils)$

Chip thickness: $127 \pm 15 \mu m (5.0 \pm 0.6 \text{ mils})$ Pad dimensions: $80 \times 80 \mu m (3.2 \times 3.2 \text{ mils})$

Description

The HMMC-5618 66 to 20 GHz MMIC is an efficient two-stage medium-power amplifier that is designed to be used as a cascadable intermediate gain block for EW applications. In communication systems, it can be used as an amplifier for a local oscillator or as a transmit amplifier. It is fabricated using a PHEMT integrated circuit structure that provides exceptional efficiency and flat gain performance. During typical operation, with a single 5-volt DC power supply, each gain stage is biased for Class-A operation for optimal power output with minimal distortion. The RF input and RF output has matching circuitry for use in 50 Ω environments.

The backside of the chip is both RF and DC ground. This helps simplify the assembly process and reduces assembly related performance variations and costs.

Absolute maximum ratings¹

Symbol	Parameters/conditions	Minimum	Maximum	Units
V_{D1}, V_{D2}	Drain supply voltage		5.5	Volts
V_{G1}	Optional gate supply voltage	– 5	+1	Volts
V_{G2}	Optional gate supply voltage	-10	+1	Volts
I _{D1}	Drain supply current		70	mA
I _{D2}	Drain supply current		84	mA
P _{in}	RF input power ²		20	dBm
T _{ch}	Channel temperature ³		160	°C
T _A	Backside ambient temperature	– 55	+100	°C
T _{st}	Storage temperature	-65	+150	°C
T _{max}	Maximum assembly temperature		300	°C

- 1 Absolute maximum ratings for continuous operation unless otherwise noted.
- Operating at this power level for extended (continuous) periods is not recommended.
- Refer to *DC specifications/physical properties* table for derating information.



DC specifications/physical properties¹

Symbol	Parameters/conditions	Minimum	Typical	Maximum	Units
V_{D1}, V_{D2}	Drain supply voltage	3.0	5.0	5.5	Volts
I _{D1}	Stage-one drain supply current (V _{D1} = 5 V, V _{G1} = open or ground)		50		mA
I _{D2}	Stage-two drain supply current ($V_{D2} = 5 \text{ V}$, $V_{G2} = \text{open or ground}$)		65		mA
I _{D1} + I _{D2}	Total drain supply current $(V_{D1} = V_{D2} = 5 \text{ V, } V_{G1} = V_{G2} = \text{open or ground})$		115	140	mA
V _{P1}	Optional input-stage gate supply pinch-off voltage ($V_{D1}=5~V,~I_{D1}<3~mA$: input stage OFF 2)	-4	-2.8		Volts
I _{G1}	Gate supply current (input stage OFF ²)		0.9		mA
V _{P2}	Optional output-stage gate supply pinch-off voltage ($V_{D2}=5$ V, $I_{D2}<3.6$ mA: output stage OFF ²)	-7.5	-5.3		Volts
I _{G2}	Gate supply current (output stage OFF ²)		1.7		mA
$\theta_{\text{ch-bs}}$	Thermal resistance ³ (channel-to-backside at T _{ch} = 50°C)		87		°C/Watt
T _{ch}	Channel temperature ⁴ ($T_A = 100$ °C, MTTF > 10^6 hrs, $V_{D1} = V_{D2} = 5$ V, $V_{G1} = V_{G2} = open$)		150		°C

RF specifications

$$(T_A = 25^{\circ}C, V_{D1} = V_{D2} = 5 \text{ V}, V_{G1} = V_{G2} = \text{open or ground}, Z_0 = 50 \Omega)$$

Symbol		Typical	6 to 18 GHz		5.9 to 20 GHz		
	Parameters/conditions		Minimum	Maximum	Minimum	Maximum	Units
Gain	Small signal gain	14	12		11.5		dB
Δ Gain	Gain flatness	±0.5					dB
$\Delta S_{21}/\Delta T$	Temperature coefficient of gain	-0.025					dB/°C
(RL _{in}) _{MIN}	Minimum input return loss	12	10		9		dB
(RL _{out}) _{MIN}	Minimum output return loss	12	10		10		dB
Isolation	Reverse isolation	40					dB
P _{-1 dB}	Output power at 1 dB gain compression	18	17		17		dBm
P _{SAT}	Saturated output power (P _{in} = 10 dBm)	20	18.5		18.5		dBm
NF	Noise figure	5.5		7		7	dB

Backside ambient operating temperature T_A = 25°C unless otherwise noted.

The specified FET stage is in the OFF state when biased with a gate voltage level that is sufficient to pinch off the drain current.

Thermal resistance (in °C/Watt) at a channel temperature T(°C) can be *estimated* using the equation: _θ(T) ≅ ₈₇ × [T(°C)+273] / [150 °C+273].

Derate MTTF by a factor of two for every 8°C above T_{ch}.

Applications

The HMMC-5618 is a GaAs MMIC medium-power amplifier designed for optimum Class-A efficiency and flat gain performance from 6 GHz to 20 GHz. It has applications as a cascadable gain stage for EW amplifier, buffer stages, LO-port driver, phased-array radar, and transmitter amplifiers used in commercial communication systems. The MMIC solution is a cost effective alternative to hybrid assemblies.

Biasing and operation

The MMIC amplifier is normally biased with a single positive drain supply connected to both V_{D1} and V_{D2} bond pads as shown in Figures 10 and 11. The recommended drain supply voltage is 3 to 5 volts. If desired, the first stage drain bonding pad can be biased separately to provide a small amount of gain slope control or bandwidth extension as demonstrated in Figure 2.

No ground wires are required because all ground connections are made with plated through-holes to the backside of the device.

Gate bias pads (V_{G1} and V_{G2}) are also provided to allow adjustments in gain, RF output power, and DC power dissipation, if necessary. No connection to the gate pads is needed for single drain-bias operation. However, for custom applications, the DC current flowing through the input and/or output gain stage may be adjusted by applying a voltage to the gate bias pad(s) as shown in Figure 11. A negative gate-pad voltage will decrease the drain current. The gate-pad voltage is approximately zero volts during operation with no DC gate supply. Refer to the "Absolute maximum ratings" table for allowed DC and thermal conditions.

Assembly techniques

It is recommended that the RF input, RF output, and DC supply connections be made using 0.7 mil diameter gold wire. The device has been designed so that optimum performance is realized when the RF input and RF output bond-wire inductance is approximately 0.2 nH (10 mils) as demonstrated in Figures 4, 6, and 7.

GaAs MMICs are ESD sensitive. ESD preventive measures must be employed in all aspects of storage, handling, and assembly.

MMIC ESD precautions, handling considerations, die attach and bonding methods are critical factors in successful GaAs MMIC performance and reliability.

Agilent application note #54, "GaAs MMIC ESD, Die Attach and Bonding Guidelines" provides basic information on these subjects.

Additional references

AN #49, "HMMC-5618 (6-20 GHz) Amplifier"

PN #14, "HMMC-5618 Driven by an HMMC-5020"

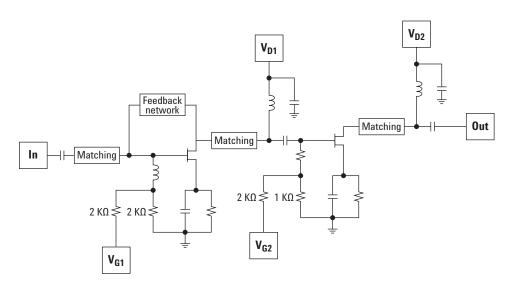


Figure 1. Simplified schematic diagram

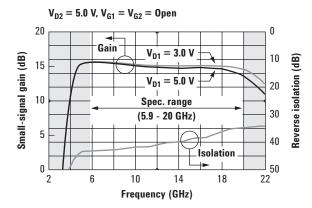


Figure 2. Gain and isolation vs. frequency

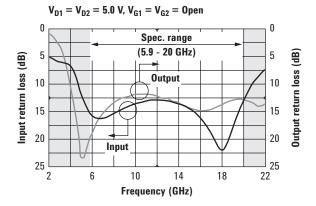


Figure 3. Input and output return loss vs. frequency

S-Parameters 1 (T $_{\!A}=25^{\circ}\text{C},\,\text{V}_{\text{D1}}=\text{V}_{\text{D2}}=5.0\,\,\text{V},\,\text{V}_{\text{G1}}=\text{V}_{\text{G2}}=0\,\text{pen},\,\text{Z}_0=50\,\,\Omega)$

CH C	Frequency	S11			S12			S21			S22		
2.5 -5.6 0.526 -166.9 -74.4 0.000 -12.0 -25.3 0.0544 -113.7 -1.6 0.835 -99.7 3.0 -6.0 0.501 166.4 -73.6 0.000 -41.3 -8.0 0.9891 -124.1 -3.3 0.687 -127.0 4.0 -6.7 0.461 98.3 -49.4 0.003 -94.9 10.4 3.3208 156.1 -61.1 0.018 171.1 4.5 -8.8 0.333 60.6 -45.5 0.005 -14.0 1.22 15331 104.5 -16.7 0.147 133.8 5.5 -14.4 0.190 10.9 -43.8 0.006 152.8 15.6 6.039 3.6 -22.0 0.079 21.3 6.0 -15.8 0.163 -3.8 -43.4 0.007 132.6 15.6 6.039 8.8 -18.9 0.114 -5.5 5.5 -16.0 0.153 -38.0 -43.1 0.007 10.18	(GHz)	dB	mag	ang	dB	mag	ang	dB	mag	ang	dB	mag	ang
	2.0	-4.8	0.574	-140.8	-71.2	0.000	-73.5	-43.0	0.0070	117.3	-0.9	0.901	-75.4
3.5 -6.2 0.492 136.2 -55.9 0.002 -51.8 2.9 1.4008 -15.1 -6.1 0.498 -166.7 4.0 -6.7 0.461 99.3 -49.4 0.003 -94.9 10.4 3.3208 154.4 -10.3 0.305 171.1 4.5 -8.8 0.363 60.6 -45.5 0.006 -179.4 15.4 5.9052 62.9 -23.2 0.009 78.1 5.5 -14.4 0.190 10.9 -43.8 0.006 152.8 15.6 6.0339 31.6 -22.0 0.079 21.3 6.0 -15.8 0.152 -16.0 0.153 -3.3 -43.4 0.007 118.8 15.5 6.0633 3.6 -18.0 0.144 -15.5 7.0 -16.3 0.153 -27.4 -43.1 0.007 118.8 15.5 5.0689 -32.7 -15.4 0.171 -43.2 7.5 -16.0 0.159 -38.0 -43.	2.5	-5.6	0.526	-166.9	-74.4	0.000	-12.0	-25.3	0.0544	-113.7	-1.6	0.835	-99.7
	3.0	-6.0	0.501	166.4	-73.6	0.000	-41.3	-8.0	0.3981	-124.1	-3.3	0.687	-127.0
4.5 —8.8 0.363 60.6 —45.5 0.005 —14.6 14.2 5.1331 104.5 —16.7 0.147 13.8 5.0 —11.9 0.255 30.7 —43.8 0.006 —17.94 15.4 5.9052 62.9 —23.2 0.069 76.1 5.5 —14.4 0.190 10.9 —43.8 0.006 —15.8 0.6 6.0339 31.6 —22.0 0.079 21.3 6.0 —15.8 0.163 —3.8 —43.4 0.007 116.8 15.6 6.0319 6.8 —14.9 0.114 —5.5 7.0 —16.3 0.153 —27.4 —43.1 0.007 101.8 15.5 5.5669 9.2.7 —14.3 0.171 —3.0 —3.0 —40.1 0.007 71.1 5.0 —42.7 0.007 8.9 15.4 5.6659 9.2.7 —14.3 0.13 9.2 —42.7 0.007 79.1 15.4 5.6657 —13.5 0.212 9.2	3.5	-6.2	0.492	136.2	-55.9	0.002	- 51.8	2.9	1.4008	-159.1	-6.1	0.498	-156.7
50 -11.9 0.255 30.7 -43.8 0.006 -17.94 15.4 5.9052 62.9 -23.2 0.069 76.1 5.5 -14.4 0.190 10.9 -43.8 0.006 152.8 15.6 6.0539 31.6 -22.0 0.079 21.3 6.0 -15.8 0.163 -3.8 -43.4 0.007 116.8 15.6 6.0319 6.8 -16.8 0.144 -15.6 7.0 -16.3 0.153 -27.4 -43.1 0.007 116.8 15.5 5.9669 -32.7 -15.4 0.171 -30.5 7.5 -16.0 0.159 -38.0 -42.8 0.007 79.1 15.4 5.8635 -65.4 -13.5 0.122 -47.1 8.0 -15.4 0.171 -48.2 -42.8 0.007 79.1 15.4 5.8657 -80.4 -13.5 0.212 -47.5 0.007 88.9 15.3 5.8232 -94.2 -12.5 0.237 <	4.0	-6.7	0.461	99.3	-49.4	0.003	-94.9	10.4	3.3208	154.4	-10.3	0.305	171.1
5.5 -14.4 0.190 10.9 -43.8 0.006 152.8 15.6 6.0539 31.6 -22.0 0.079 21.3 6.0 -15.8 0.163 -3.8 -43.4 0.007 132.6 15.6 6.0319 6.8 -18.9 0.114 -5.6 6.5 -16.4 0.152 -16.2 -43.4 0.007 101.8 15.5 5.9669 -32.7 -15.4 0.171 -30.5 7.5 -16.0 0.159 -38.0 -43.0 0.007 79.1 15.4 5.8635 -65.4 -13.5 0.212 -47.1 8.0 -15.4 0.171 -48.2 -42.8 0.007 79.1 15.4 5.8657 -65.4 -13.5 0.212 -47.1 8.5 -14.9 0.180 -55.5 -42.7 0.007 89.9 15.3 5.8657 -80.0 -12.9 0.227 -54.4 9.0 -14.5 0.189 -75.8 -42.3 0.008 8	4.5	-8.8	0.363	60.6	-45.5	0.005	-140.6	14.2	5.1331	104.5	-16.7	0.147	133.8
6.0 -15.8 0.163 -3.8 -43.4 0.007 132.6 15.6 6.0319 6.8 -18.9 0.114 -5.5 6.5 -16.4 0.152 -16.2 -43.4 0.007 116.8 15.6 6.0062 -14.1 -16.8 0.144 -19.6 7.0 -16.3 0.153 -27.4 -43.1 0.007 87.6 15.5 5.9318 -49.7 -14.3 0.193 -39.4 8.0 -15.4 0.171 -48.2 -42.8 0.007 79.1 15.4 5.8637 -69.7 -14.3 0.193 -39.4 8.5 -14.9 0.180 -58.5 -42.7 0.008 88.9 15.3 5.8232 -94.2 -12.5 0.237 -61.4 9.0 -14.5 0.189 -67.5 -42.3 0.008 80.2 15.2 5.7755 -107.8 -12.2 0.237 -61.4 10.0 -13.7 0.204 -83.6 -42.0 0.008 <	5.0	-11.9	0.255	30.7	-43.8	0.006	-179.4	15.4	5.9052	62.9	-23.2	0.069	76.1
6.5 -16.4 0.152 -16.2 -43.4 0.007 116.8 15.6 6.0062 -14.1 -16.8 0.144 -19.6 7.0 -16.3 0.183 -27.4 -43.1 0.007 101.8 15.5 5.9669 -32.7 -15.4 0.171 -30.5 7.5 -16.0 0.159 -38.0 -43.0 0.007 87.6 15.5 5.9318 -49.7 -14.3 0.193 -39.4 8.0 -15.4 0.180 -58.5 -42.7 0.007 78.1 15.4 5.8635 -60.0 -12.9 0.227 -54.4 9.0 -14.5 0.189 -67.5 -42.5 0.008 58.9 15.3 5.8232 -94.2 -12.5 0.237 -61.4 9.5 -14.1 0.188 -75.8 -42.3 0.008 58.9 15.3 5.8232 -94.2 -12.5 0.237 -61.4 9.5 -14.1 0.188 -75.8 -42.0 0.008	5.5	-14.4	0.190	10.9	-43.8	0.006	152.8	15.6	6.0539	31.6	-22.0	0.079	21.3
7.0 -16.3 0.153 -27.4 -43.1 0.007 101.8 15.5 5.9668 -32.7 -15.4 0.171 -30.5 7.5 -18.0 0.159 -38.0 -43.0 0.007 87.6 15.5 5.9318 -49.7 -14.3 0.193 -39.4 8.0 -15.4 0.171 -48.2 -42.8 0.007 79.1 15.4 5.8635 -65.4 -13.5 0.212 -47.1 9.0 -14.5 0.189 -67.5 -42.5 0.008 88.9 15.3 5.8232 -94.2 -12.5 0.237 -61.4 9.0 -14.1 0.198 -75.8 -42.3 0.008 50.2 15.2 5.7757 -107.8 -12.2 <t>0.246 -67.8 10.0 -13.7 0.206 -83.6 -42.0 0.008 33.7 15.1 5.7385 -121.0 -12.0 0.252 -73.9 10.0 -13.4 0.214 -91.5 -42.0 0.008</t>	6.0	-15.8	0.163	-3.8	-43.4	0.007	132.6	15.6	6.0319	6.8	-18.9	0.114	-5.5
7.5 -16.0 0.159 -38.0 -43.0 0.007 87.6 15.5 5.9318 -49.7 -14.3 0.193 -39.4 8.0 -15.4 0.171 -48.2 -42.8 0.007 79.1 15.4 5.8635 -65.4 -13.5 0.212 -47.1 8.5 -14.9 0.180 -58.5 -42.5 0.008 58.9 15.3 5.8232 -94.2 -12.5 0.237 -61.4 9.5 -14.1 0.198 -75.8 -42.3 0.008 85.9 15.2 5.7385 -12.0 -12.0 0.262 -67.8 10.0 -13.7 0.206 -83.6 -42.0 0.008 41.0 15.2 5.7385 -12.0 -12.0 0.252 -73.9 10.5 -13.4 0.214 -91.2 -42.0 0.008 27.5 15.1 5.6180 -146.2 -11.9 0.252 -73.9 11.0 -13.2 0.219 -88.3 -42.0 0.008	6.5	-16.4	0.152	-16.2	-43.4	0.007	116.8	15.6	6.0062	-14.1	-16.8	0.144	-19.6
8.0 -15.4 0.171 -48.2 -42.8 0.007 79.1 15.4 5.8635 -65.4 -13.5 0.212 -47.1 8.5 -14.9 0.180 -58.5 -42.7 0.007 68.9 15.4 5.8567 -80.0 -12.9 0.227 -54.4 9.0 -14.5 0.189 -67.5 -42.5 0.008 58.9 15.3 5.8232 -94.2 -12.5 0.237 -61.4 9.5 -14.1 0.198 -75.8 -42.0 0.008 40.2 15.2 5.7785 -121.0 -12.0 0.252 -73.9 10.0 -13.7 0.206 -83.6 -42.0 0.008 33.7 15.1 5.7085 -121.0 -12.0 0.252 -73.9 11.0 -13.2 0.214 -91.2 -42.0 0.008 33.7 15.1 5.6618 -146.2 -11.9 0.253 -85.2 11.5 -13.0 0.224 -111.4 -41.3 0.009	7.0	-16.3	0.153	-27.4	-43.1	0.007	101.8	15.5	5.9669	-32.7	-15.4	0.171	-30.5
8.5 -14.9 0.180 -58.5 -42.7 0.007 68.9 15.4 5.8567 -80.0 -12.9 0.227 -54.4 9.0 -14.5 0.189 -67.5 -42.5 0.008 58.9 15.3 5.8232 -94.2 -12.5 0.237 -61.4 9.5 -14.1 0.198 -75.8 -42.3 0.008 50.2 15.2 5.7757 -107.8 -12.2 0.246 -67.8 10.0 -13.7 0.206 -83.6 -42.0 0.008 31.7 15.1 5.7043 -13.3 -11.9 0.254 -79.6 11.0 -13.2 0.219 -98.3 -42.0 0.008 27.5 15.1 5.6043 -14.2 -11.9 0.253 -85.2 11.0 -13.0 0.223 -105.1 -41.7 0.008 18.8 15.0 5.6180 -158.4 -12.0 0.250 -90.0 12.0 -13.0 0.224 -111.4 -41.7 0.008	7.5	-16.0	0.159	-38.0	-43.0	0.007	87.6	15.5	5.9318	-49.7	-14.3	0.193	-39.4
9.0 -14.5 0.189 -67.5 -42.5 0.008 58.9 15.3 5.8232 -94.2 -12.5 0.237 -61.4 9.5 -14.1 0.198 -75.8 -42.3 0.008 50.2 15.2 5.7757 -107.8 -12.2 0.246 -67.8 10.0 -13.7 0.206 -83.6 -42.0 0.008 31.7 15.1 5.7385 -121.0 -12.0 0.252 -73.9 11.0 -13.2 0.219 -98.3 -42.0 0.008 27.5 15.1 5.6618 -146.2 -11.9 0.253 -85.2 11.5 -13.0 0.223 -105.1 -41.7 0.008 19.8 15.0 5.6180 -158.4 -12.0 0.250 -85.2 12.0 -13.0 0.224 -111.4 -41.3 0.009 13.9 14.9 5.5265 177.7 -12.5 0.238 -98.2 13.0 -13.1 0.221 -123.2 -40.8 0.009 <td>8.0</td> <td>-15.4</td> <td>0.171</td> <td>-48.2</td> <td>-42.8</td> <td>0.007</td> <td>79.1</td> <td>15.4</td> <td>5.8635</td> <td>-65.4</td> <td>-13.5</td> <td>0.212</td> <td>-47.1</td>	8.0	-15.4	0.171	-48.2	-42.8	0.007	79.1	15.4	5.8635	-65.4	-13.5	0.212	-47.1
9.5 -14.1 0.198 -75.8 -42.3 0.008 50.2 15.2 5.7757 -107.8 -12.2 0.246 -67.8 10.0 -13.7 0.206 -83.6 -42.0 0.008 41.0 15.2 5.7385 -121.0 -12.0 0.252 -73.9 10.5 -13.4 0.214 -91.2 -42.0 0.008 33.7 15.1 5.7043 -133.8 -11.9 0.254 -79.6 11.0 -13.2 0.219 -98.3 -42.0 0.008 27.5 15.1 5.6618 -146.2 -11.9 0.253 -85.2 11.5 -13.0 0.224 -111.4 -41.3 0.009 18.8 15.0 5.6180 -158.4 -12.0 0.250 -90.0 12.0 -13.0 0.224 -117.5 -40.9 0.009 6.2 14.9 5.5525 177.7 -12.5 0.238 -98.2 13.0 -13.1 0.221 -123.2 -40.8 0.009 </td <td>8.5</td> <td>-14.9</td> <td>0.180</td> <td>-58.5</td> <td>-42.7</td> <td>0.007</td> <td>68.9</td> <td>15.4</td> <td>5.8567</td> <td>-80.0</td> <td>-12.9</td> <td>0.227</td> <td>-54.4</td>	8.5	-14.9	0.180	-58.5	-42.7	0.007	68.9	15.4	5.8567	-80.0	-12.9	0.227	-54.4
10.0	9.0	-14.5	0.189	-67.5	-42.5	0.008	58.9	15.3	5.8232	-94.2	-12.5	0.237	-61.4
10.5 -13.4 0.214 -91.2 -42.0 0.008 33.7 15.1 5.7043 -13.8 -11.9 0.254 -79.6 11.0 -13.2 0.219 -98.3 -42.0 0.008 27.5 15.1 5.6618 -146.2 -11.9 0.253 -85.2 11.5 -13.0 0.223 -105.1 -41.7 0.008 19.8 15.0 5.6180 -158.4 -12.0 0.250 -90.0 12.0 -13.0 0.224 -111.4 -41.3 0.009 13.9 14.9 5.5801 -170.4 -12.2 0.245 -94.3 12.5 -13.0 0.224 -117.5 -40.9 0.009 6.2 14.9 5.5255 177.7 -12.5 0.238 -98.2 13.0 -13.1 0.221 -123.2 -40.8 0.009 -6.7 14.8 5.5138 154.2 -13.1 0.221 -104.3 14.0 -13.5 0.210 -134.1 -40.2 0.010	9.5	-14.1	0.198	-75.8	-42.3	0.008	50.2	15.2	5.7757	-107.8	-12.2	0.246	-67.8
11.0 -13.2 0.219 -98.3 -42.0 0.008 27.5 15.1 5.6618 -146.2 -11.9 0.253 -85.2 11.5 -13.0 0.223 -105.1 -41.7 0.008 19.8 15.0 5.6180 -158.4 -12.0 0.250 -90.0 12.0 -13.0 0.224 -111.4 -41.3 0.009 13.9 14.9 5.5801 -170.4 -12.2 0.245 -94.3 12.5 -13.0 0.224 -117.5 -40.9 0.009 6.2 14.9 5.5256 177.7 -12.5 0.238 -98.2 13.0 -13.1 0.221 -123.2 -40.8 0.009 1.0 14.9 5.5276 166.0 -12.8 0.230 -101.6 13.5 -13.3 0.217 -128.7 -40.5 0.009 -6.7 14.8 5.5138 154.2 -13.1 0.221 -104.3 14.0 -13.5 0.210 -134.1 -40.2 0.01	10.0	-13.7	0.206	-83.6	-42.0	0.008	41.0	15.2	5.7385	-121.0	-12.0	0.252	-73.9
$\begin{array}{cccccccccccccccccccccccccccccccccccc$	10.5	-13.4	0.214	-91.2	-42.0	0.008	33.7	15.1	5.7043	-133.8	-11.9	0.254	-79.6
12.0 -13.0 0.224 -111.4 -41.3 0.009 13.9 14.9 5.5801 -170.4 -12.2 0.245 -94.3 12.5 -13.0 0.224 -117.5 -40.9 0.009 6.2 14.9 5.5525 177.7 -12.5 0.238 -98.2 13.0 -13.1 0.221 -123.2 -40.8 0.009 1.0 14.9 5.5276 166.0 -12.8 0.230 -101.6 13.5 -13.3 0.217 -128.7 -40.5 0.009 -6.7 14.8 5.5138 154.2 -13.1 0.221 -104.3 14.0 -13.5 0.210 -134.1 -40.2 0.010 -12.5 14.8 5.5069 142.3 -13.5 0.211 -106.2 14.5 -13.9 0.201 -138.9 -40.0 0.010 -17.5 14.8 5.4997 130.5 -13.9 0.201 -107.1 15.0 -14.5 0.188 -143.4 -39.2 0	11.0	-13.2	0.219	-98.3	-42.0	0.008	27.5	15.1	5.6618	-146.2	-11.9	0.253	-85.2
12.5 -13.0 0.224 -117.5 -40.9 0.009 6.2 14.9 5.5525 177.7 -12.5 0.238 -98.2 13.0 -13.1 0.221 -123.2 -40.8 0.009 1.0 14.9 5.5276 166.0 -12.8 0.230 -101.6 13.5 -13.3 0.217 -128.7 -40.5 0.009 -6.7 14.8 5.5138 154.2 -13.1 0.221 -104.3 14.0 -13.5 0.210 -134.1 -40.2 0.010 -12.5 14.8 5.5069 142.3 -13.5 0.211 -106.2 14.5 -13.9 0.201 -138.9 -40.0 0.010 -17.5 14.8 5.5069 142.3 -13.9 0.201 -106.2 14.5 -13.8 -40.0 0.010 -17.5 14.8 5.5050 118.6 -14.4 0.191 -106.2 15.0 -14.5 0.188 -143.4 -39.2 0.011 -25.3 1	11.5	-13.0	0.223	-105.1	-41.7	0.008	19.8	15.0	5.6180	-158.4	-12.0	0.250	-90.0
13.0 -13.1 0.221 -123.2 -40.8 0.009 1.0 14.9 5.5276 166.0 -12.8 0.230 -101.6 13.5 -13.3 0.217 -128.7 -40.5 0.009 -6.7 14.8 5.5138 154.2 -13.1 0.221 -104.3 14.0 -13.5 0.210 -134.1 -40.2 0.010 -12.5 14.8 5.5069 142.3 -13.5 0.211 -106.2 14.5 -13.9 0.201 -138.9 -40.0 0.010 -17.5 14.8 5.5069 142.3 -13.9 0.201 -107.1 15.0 -14.5 0.188 -143.4 -39.2 0.011 -25.3 14.8 5.5050 118.6 -14.4 0.191 -106.8 15.5 -15.2 0.174 -147.2 -39.1 0.011 -31.8 14.8 5.5050 118.6 -14.7 0.184 -105.4 16.0 -16.2 0.155 -150.0 -38.6 <	12.0	-13.0	0.224	-111.4	-41.3	0.009	13.9	14.9	5.5801	-170.4	-12.2	0.245	-94.3
13.5 -13.3 0.217 -128.7 -40.5 0.009 -6.7 14.8 5.5138 154.2 -13.1 0.221 -104.3 14.0 -13.5 0.210 -134.1 -40.2 0.010 -12.5 14.8 5.5069 142.3 -13.5 0.211 -106.2 14.5 -13.9 0.201 -138.9 -40.0 0.010 -17.5 14.8 5.5069 142.3 -13.9 0.201 -106.2 15.0 -14.5 0.188 -143.4 -39.2 0.011 -25.3 14.8 5.5050 118.6 -14.4 0.191 -106.8 15.5 -15.2 0.174 -147.2 -39.1 0.011 -31.8 14.8 5.5089 106.3 -14.7 0.184 -105.4 16.0 -16.2 0.155 -150.0 -38.6 0.012 -38.9 14.8 5.5103 93.8 -14.9 0.180 -103.4 16.5 -17.5 0.133 -150.7 -38.4	12.5	-13.0	0.224	-117.5	-40.9	0.009	6.2	14.9	5.5525	177.7	-12.5	0.238	-98.2
14.0 -13.5 0.210 -134.1 -40.2 0.010 -12.5 14.8 5.5069 142.3 -13.5 0.211 -106.2 14.5 -13.9 0.201 -138.9 -40.0 0.010 -17.5 14.8 5.4997 130.5 -13.9 0.201 -107.1 15.0 -14.5 0.188 -143.4 -39.2 0.011 -25.3 14.8 5.5050 118.6 -14.4 0.191 -106.8 15.5 -15.2 0.174 -147.2 -39.1 0.011 -31.8 14.8 5.5089 106.3 -14.7 0.184 -105.4 16.0 -16.2 0.155 -150.0 -38.6 0.012 -38.9 14.8 5.5013 93.8 -14.9 0.180 -103.4 16.5 -17.5 0.133 -150.7 -38.4 0.012 -45.8 14.8 5.5013 80.9 -14.9 0.180 -103.4 17.0 -19.2 0.110 -147.8 -37.8	13.0	-13.1	0.221	-123.2	-40.8	0.009	1.0	14.9	5.5276	166.0	-12.8	0.230	-101.6
14.5 -13.9 0.201 -138.9 -40.0 0.010 -17.5 14.8 5.4997 130.5 -13.9 0.201 -107.1 15.0 -14.5 0.188 -143.4 -39.2 0.011 -25.3 14.8 5.5050 118.6 -14.4 0.191 -106.8 15.5 -15.2 0.174 -147.2 -39.1 0.011 -31.8 14.8 5.5089 106.3 -14.7 0.184 -105.4 16.0 -16.2 0.155 -150.0 -38.6 0.012 -38.9 14.8 5.5103 93.8 -14.9 0.180 -103.4 16.5 -17.5 0.133 -150.7 -38.4 0.012 -45.8 14.8 5.5013 80.9 -14.9 0.180 -103.4 17.0 -19.2 0.110 -147.8 -37.8 0.013 -52.1 14.8 5.4892 67.9 -14.6 0.186 -97.4 17.5 -21.1 0.088 -138.0 -37.3 <t< td=""><td>13.5</td><td>-13.3</td><td>0.217</td><td>-128.7</td><td>-40.5</td><td>0.009</td><td>-6.7</td><td>14.8</td><td>5.5138</td><td>154.2</td><td>-13.1</td><td>0.221</td><td>-104.3</td></t<>	13.5	-13.3	0.217	-128.7	-40.5	0.009	-6.7	14.8	5.5138	154.2	-13.1	0.221	-104.3
15.0 -14.5 0.188 -143.4 -39.2 0.011 -25.3 14.8 5.5050 118.6 -14.4 0.191 -106.8 15.5 -15.2 0.174 -147.2 -39.1 0.011 -31.8 14.8 5.5089 106.3 -14.7 0.184 -105.4 16.0 -16.2 0.155 -150.0 -38.6 0.012 -38.9 14.8 5.5103 93.8 -14.9 0.180 -103.4 16.5 -17.5 0.133 -150.7 -38.4 0.012 -45.8 14.8 5.5013 80.9 -14.9 0.180 -100.3 17.0 -19.2 0.110 -147.8 -37.8 0.013 -52.1 14.8 5.4892 67.9 -14.6 0.186 -97.4 17.5 -21.1 0.088 -138.0 -37.3 0.014 -60.7 14.7 5.4475 54.4 -14.3 0.194 -95.6 18.0 -22.1 0.079 -117.7 -36.7	14.0	-13.5	0.210	-134.1	-40.2	0.010	-12.5	14.8	5.5069	142.3	-13.5	0.211	-106.2
15.5 -15.2 0.174 -147.2 -39.1 0.011 -31.8 14.8 5.5089 106.3 -14.7 0.184 -105.4 16.0 -16.2 0.155 -150.0 -38.6 0.012 -38.9 14.8 5.5103 93.8 -14.9 0.180 -103.4 16.5 -17.5 0.133 -150.7 -38.4 0.012 -45.8 14.8 5.5013 80.9 -14.9 0.180 -100.3 17.0 -19.2 0.110 -147.8 -37.8 0.013 -52.1 14.8 5.4892 67.9 -14.6 0.186 -97.4 17.5 -21.1 0.088 -138.0 -37.3 0.014 -60.7 14.7 5.4475 54.4 -14.3 0.194 -95.6 18.0 -22.1 0.079 -117.7 -36.7 0.015 -69.6 14.7 5.4016 40.5 -13.7 0.206 -95.1 18.5 -20.7 0.092 -96.6 -35.9 0.0	14.5	-13.9	0.201	-138.9	-40.0	0.010	-17.5	14.8	5.4997	130.5	-13.9	0.201	-107.1
16.0 -16.2 0.155 -150.0 -38.6 0.012 -38.9 14.8 5.5103 93.8 -14.9 0.180 -103.4 16.5 -17.5 0.133 -150.7 -38.4 0.012 -45.8 14.8 5.5013 80.9 -14.9 0.180 -100.3 17.0 -19.2 0.110 -147.8 -37.8 0.013 -52.1 14.8 5.4892 67.9 -14.6 0.186 -97.4 17.5 -21.1 0.088 -138.0 -37.3 0.014 -60.7 14.7 5.4475 54.4 -14.3 0.194 -95.6 18.0 -22.1 0.079 -117.7 -36.7 0.015 -69.6 14.7 5.4016 40.5 -13.7 0.206 -95.1 18.5 -20.7 0.092 -96.6 -35.9 0.016 -74.8 14.5 5.3231 26.1 -13.3 0.217 -96.0 19.0 -18.2 0.123 -83.9 -35.4 0.017 -85.0 14.3 5.2168 11.2 -13.0 0.224 -98.0 <td>15.0</td> <td>-14.5</td> <td>0.188</td> <td>-143.4</td> <td>-39.2</td> <td>0.011</td> <td>-25.3</td> <td>14.8</td> <td>5.5050</td> <td>118.6</td> <td>-14.4</td> <td>0.191</td> <td>-106.8</td>	15.0	-14.5	0.188	-143.4	-39.2	0.011	-25.3	14.8	5.5050	118.6	-14.4	0.191	-106.8
16.5 -17.5 0.133 -150.7 -38.4 0.012 -45.8 14.8 5.5013 80.9 -14.9 0.180 -100.3 17.0 -19.2 0.110 -147.8 -37.8 0.013 -52.1 14.8 5.4892 67.9 -14.6 0.186 -97.4 17.5 -21.1 0.088 -138.0 -37.3 0.014 -60.7 14.7 5.4475 54.4 -14.3 0.194 -95.6 18.0 -22.1 0.079 -117.7 -36.7 0.015 -69.6 14.7 5.4016 40.5 -13.7 0.206 -95.1 18.5 -20.7 0.092 -96.6 -35.9 0.016 -74.8 14.5 5.3231 26.1 -13.3 0.217 -96.0 19.0 -18.2 0.123 -83.9 -35.4 0.017 -85.0 14.3 5.2168 11.2 -13.0 0.224 -98.0 19.5 -15.4 0.169 -80.3 -35.0 0.018 <td>15.5</td> <td>-15.2</td> <td>0.174</td> <td>-147.2</td> <td>-39.1</td> <td>0.011</td> <td>-31.8</td> <td>14.8</td> <td>5.5089</td> <td>106.3</td> <td>-14.7</td> <td>0.184</td> <td>-105.4</td>	15.5	-15.2	0.174	-147.2	-39.1	0.011	-31.8	14.8	5.5089	106.3	-14.7	0.184	-105.4
17.0 -19.2 0.110 -147.8 -37.8 0.013 -52.1 14.8 5.4892 67.9 -14.6 0.186 -97.4 17.5 -21.1 0.088 -138.0 -37.3 0.014 -60.7 14.7 5.4475 54.4 -14.3 0.194 -95.6 18.0 -22.1 0.079 -117.7 -36.7 0.015 -69.6 14.7 5.4016 40.5 -13.7 0.206 -95.1 18.5 -20.7 0.092 -96.6 -35.9 0.016 -74.8 14.5 5.3231 26.1 -13.3 0.217 -96.0 19.0 -18.2 0.123 -83.9 -35.4 0.017 -85.0 14.3 5.2168 11.2 -13.0 0.224 -98.0 19.5 -15.4 0.169 -80.3 -35.0 0.018 -95.7 14.0 5.0371 -4.3 -12.9 0.226 -99.4 20.0 -13.0 0.224 -81.8 -34.8 0.018	16.0	-16.2	0.155	-150.0	-38.6	0.012	-38.9	14.8	5.5103	93.8	-14.9	0.180	-103.4
17.5 -21.1 0.088 -138.0 -37.3 0.014 -60.7 14.7 5.4475 54.4 -14.3 0.194 -95.6 18.0 -22.1 0.079 -117.7 -36.7 0.015 -69.6 14.7 5.4016 40.5 -13.7 0.206 -95.1 18.5 -20.7 0.092 -96.6 -35.9 0.016 -74.8 14.5 5.3231 26.1 -13.3 0.217 -96.0 19.0 -18.2 0.123 -83.9 -35.4 0.017 -85.0 14.3 5.2168 11.2 -13.0 0.224 -98.0 19.5 -15.4 0.169 -80.3 -35.0 0.018 -95.7 14.0 5.0371 -4.3 -12.9 0.226 -99.4 20.0 -13.0 0.224 -81.8 -34.8 0.018 -105.6 13.7 4.8240 -19.9 -13.0 0.225 -100.9 20.5 -11.1 0.278 -85.7 -34.7 0.018 <td>16.5</td> <td>-17.5</td> <td>0.133</td> <td>-150.7</td> <td>-38.4</td> <td>0.012</td> <td>-45.8</td> <td>14.8</td> <td>5.5013</td> <td>80.9</td> <td>-14.9</td> <td>0.180</td> <td>-100.3</td>	16.5	-17.5	0.133	-150.7	-38.4	0.012	-45.8	14.8	5.5013	80.9	-14.9	0.180	-100.3
18.0 -22.1 0.079 -117.7 -36.7 0.015 -69.6 14.7 5.4016 40.5 -13.7 0.206 -95.1 18.5 -20.7 0.092 -96.6 -35.9 0.016 -74.8 14.5 5.3231 26.1 -13.3 0.217 -96.0 19.0 -18.2 0.123 -83.9 -35.4 0.017 -85.0 14.3 5.2168 11.2 -13.0 0.224 -98.0 19.5 -15.4 0.169 -80.3 -35.0 0.018 -95.7 14.0 5.0371 -4.3 -12.9 0.226 -99.4 20.0 -13.0 0.224 -81.8 -34.8 0.018 -105.6 13.7 4.8240 -19.9 -13.0 0.225 -100.9 20.5 -11.1 0.278 -85.7 -34.7 0.018 -114.9 13.2 4.5580 -36.4 -13.3 0.217 -99.8 21.0 -9.6 0.332 -91.2 -34.2 0.020 <td>17.0</td> <td>-19.2</td> <td>0.110</td> <td>-147.8</td> <td>-37.8</td> <td>0.013</td> <td>-52.1</td> <td>14.8</td> <td>5.4892</td> <td>67.9</td> <td>-14.6</td> <td>0.186</td> <td>-97.4</td>	17.0	-19.2	0.110	-147.8	-37.8	0.013	-52.1	14.8	5.4892	67.9	-14.6	0.186	-97.4
18.5 -20.7 0.092 -96.6 -35.9 0.016 -74.8 14.5 5.3231 26.1 -13.3 0.217 -96.0 19.0 -18.2 0.123 -83.9 -35.4 0.017 -85.0 14.3 5.2168 11.2 -13.0 0.224 -98.0 19.5 -15.4 0.169 -80.3 -35.0 0.018 -95.7 14.0 5.0371 -4.3 -12.9 0.226 -99.4 20.0 -13.0 0.224 -81.8 -34.8 0.018 -105.6 13.7 4.8240 -19.9 -13.0 0.225 -100.9 20.5 -11.1 0.278 -85.7 -34.7 0.018 -114.9 13.2 4.5580 -36.4 -13.3 0.217 -99.8 21.0 -9.6 0.332 -91.2 -34.2 0.020 -126.3 12.5 4.2135 -52.5 -13.8 0.205 -97.5 21.5 -8.3 0.384 -97.7 -34.3 0.019 -137.2 11.7 3.8489 -68.9 -14.0 0.199 -90.2 <td>17.5</td> <td>-21.1</td> <td>0.088</td> <td>-138.0</td> <td>-37.3</td> <td>0.014</td> <td>-60.7</td> <td>14.7</td> <td>5.4475</td> <td>54.4</td> <td>-14.3</td> <td>0.194</td> <td>-95.6</td>	17.5	-21.1	0.088	-138.0	-37.3	0.014	-60.7	14.7	5.4475	54.4	-14.3	0.194	-95.6
19.0 -18.2 0.123 -83.9 -35.4 0.017 -85.0 14.3 5.2168 11.2 -13.0 0.224 -98.0 19.5 -15.4 0.169 -80.3 -35.0 0.018 -95.7 14.0 5.0371 -4.3 -12.9 0.226 -99.4 20.0 -13.0 0.224 -81.8 -34.8 0.018 -105.6 13.7 4.8240 -19.9 -13.0 0.225 -100.9 20.5 -11.1 0.278 -85.7 -34.7 0.018 -114.9 13.2 4.5580 -36.4 -13.3 0.217 -99.8 21.0 -9.6 0.332 -91.2 -34.2 0.020 -126.3 12.5 4.2135 -52.5 -13.8 0.205 -97.5 21.5 -8.3 0.384 -97.7 -34.3 0.019 -137.2 11.7 3.8489 -68.9 -14.0 0.199 -90.2	18.0	-22.1	0.079	-117.7	-36.7	0.015	-69.6	14.7	5.4016	40.5	-13.7	0.206	-95.1
19.5 -15.4 0.169 -80.3 -35.0 0.018 -95.7 14.0 5.0371 -4.3 -12.9 0.226 -99.4 20.0 -13.0 0.224 -81.8 -34.8 0.018 -105.6 13.7 4.8240 -19.9 -13.0 0.225 -100.9 20.5 -11.1 0.278 -85.7 -34.7 0.018 -114.9 13.2 4.5580 -36.4 -13.3 0.217 -99.8 21.0 -9.6 0.332 -91.2 -34.2 0.020 -126.3 12.5 4.2135 -52.5 -13.8 0.205 -97.5 21.5 -8.3 0.384 -97.7 -34.3 0.019 -137.2 11.7 3.8489 -68.9 -14.0 0.199 -90.2	18.5	-20.7	0.092	-96.6	-35.9	0.016	-74.8	14.5	5.3231	26.1	-13.3	0.217	-96.0
20.0 -13.0 0.224 -81.8 -34.8 0.018 -105.6 13.7 4.8240 -19.9 -13.0 0.225 -100.9 20.5 -11.1 0.278 -85.7 -34.7 0.018 -114.9 13.2 4.5580 -36.4 -13.3 0.217 -99.8 21.0 -9.6 0.332 -91.2 -34.2 0.020 -126.3 12.5 4.2135 -52.5 -13.8 0.205 -97.5 21.5 -8.3 0.384 -97.7 -34.3 0.019 -137.2 11.7 3.8489 -68.9 -14.0 0.199 -90.2	19.0	-18.2	0.123	-83.9	-35.4	0.017	-85.0	14.3	5.2168	11.2	-13.0	0.224	-98.0
20.5 -11.1 0.278 -85.7 -34.7 0.018 -114.9 13.2 4.5580 -36.4 -13.3 0.217 -99.8 21.0 -9.6 0.332 -91.2 -34.2 0.020 -126.3 12.5 4.2135 -52.5 -13.8 0.205 -97.5 21.5 -8.3 0.384 -97.7 -34.3 0.019 -137.2 11.7 3.8489 -68.9 -14.0 0.199 -90.2	19.5	-15.4	0.169	-80.3	-35.0	0.018	-95.7	14.0	5.0371	-4.3	-12.9	0.226	-99.4
21.0 -9.6 0.332 -91.2 -34.2 0.020 -126.3 12.5 4.2135 -52.5 -13.8 0.205 -97.5 21.5 -8.3 0.384 -97.7 -34.3 0.019 -137.2 11.7 3.8489 -68.9 -14.0 0.199 -90.2	20.0	-13.0	0.224	-81.8	-34.8	0.018	-105.6	13.7	4.8240	-19.9	-13.0	0.225	-100.9
21.5 -8.3 0.384 -97.7 -34.3 0.019 -137.2 11.7 3.8489 -68.9 -14.0 0.199 -90.2	20.5	-11.1	0.278	-85.7	-34.7	0.018	-114.9	13.2	4.5580	-36.4	-13.3	0.217	-99.8
	21.0	-9.6	0.332	-91.2	-34.2	0.020	-126.3	12.5	4.2135	-52.5	-13.8	0.205	-97.5
22.0 -7.3 0.432 -284.7 -34.2 0.020 -328.3 10.8 3.4671 -85.5 -13.4 0.214 -80.1	21.5	-8.3	0.384	-97.7	-34.3	0.019	-137.2	11.7	3.8489	-68.9	-14.0	0.199	-90.2
	22.0	-7.3	0.432	-284.7	-34.2	0.020	-328.3	10.8	3.4671	-85.5	-13.4	0.214	-80.1

¹ Data obtained from on-wafer measurements.

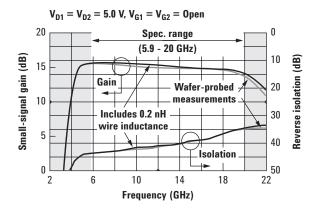


Figure 4. Effects of input/output bond wire inductance on gain and isolation

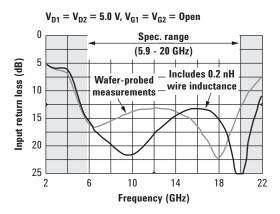


Figure 6. Effects of input/output bond wire inductance on input return loss

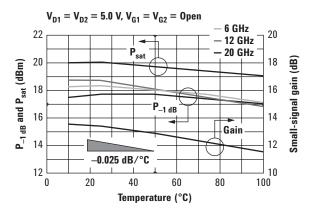


Figure 8. Power and gain vs. backside temperature

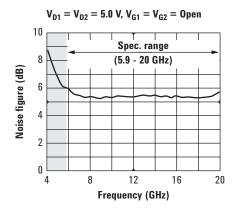


Figure 5. Noise figure vs. frequency

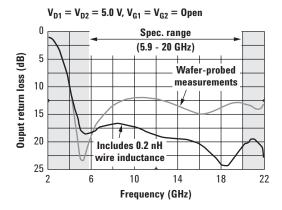


Figure 7. Effects of input/output bond wire inductance on output return loss

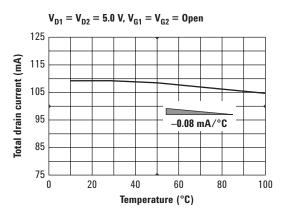


Figure 9. Drain current vs. backside temperature

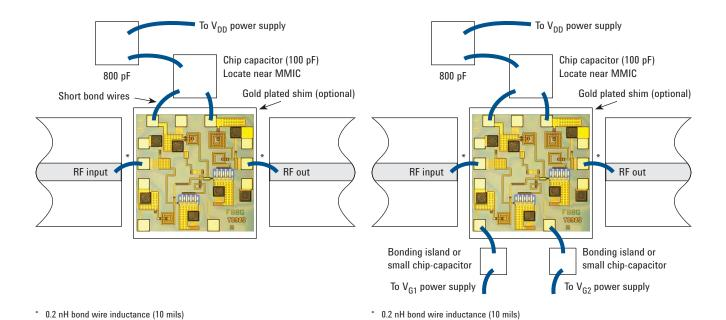


Figure 10. Assembly for single drain-bias operation

Figure 11. Assembly with gate bias connections

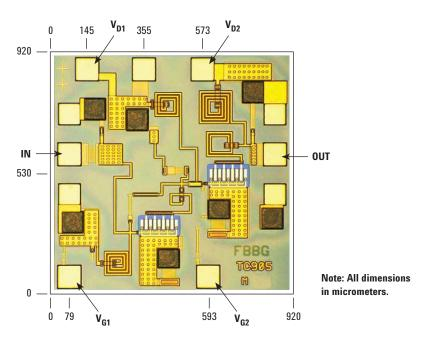


Figure 12. Bonding pad positions

This data sheet contains a variety of *typical* and guaranteed performance data. The information supplied should not be interpreted as a complete list of circuit specifications. Customers

considering the use of this, or other Agilent TCA GaAs ICs, for their design should obtain the current production specifications from Agilent TCA Marketing. In this data sheet the term typical refers to the 50th percentile performance. For additional information contact Agilent TCA Marketing at 707-577-4482.

Agilent Email Updates

www.agilent.com/find/emailupdates

Get the latest information on the products and applications you select.



www.agilent.com/find/agilentdirect

Quickly choose and use your test equipment solutions with confidence.





www.agilent.com/find/open

Agilent Open simplifies the process of connecting and programming test systems to help engineers design, validate and manufacture electronic products. Agilent offers open connectivity for a broad range of system-ready instruments, open industry software, PC-standard I/O and global support, which are combined to more easily integrate test system development.

www.agilent.com

For more information on Agilent Technologies' products, applications or services, please contact your local Agilent office. The complete list is available at:

www.agilent.com/find/contactus

Phone or Fax

United States:

(tel) 800 829 4444 (fax) 800 829 4433

Canada:

(tel) 877 894 4414 (fax) 800 746 4866

China:

(tel) 800 810 0189 (fax) 800 820 2816

Europe:

(tel) 31 20 547 2111

Japan:

(tel) (81) 426 56 7832 (fax) (81) 426 56 7840

Korea:

(tel) (080) 769 0800 (fax) (080) 769 0900

Latin America:

(tel) (305) 269 7500

Taiwan:

(tel) 0800 047 866 (fax) 0800 286 331

Other Asia Pacific Countries:

(tel) (65) 6375 8100 (fax) (65) 6755 0042 Email: tm_ap@agilent.com Revised: February 5, 2007

Product specifications and descriptions in this document subject to change without notice.

© Agilent Technologies, Inc. 2007 Printed in USA, March 16, 2007 5989-6212EN

