## 292 Series - Low Coil Power - Square Base SPDT - 3PDT, 5 Amp



The 292 series is a square base, bladed version of DC sensitive relay. Single pole versions operate on as little as 125mW and are capable of switching 5 amps. Power requirements increase by 125mW per pole up to 3 poles. Operating current can be as low as 11.1mA. The 292 series can withstand wide voltage ranges of up to almost 4X minimum voltage without overheating. The package on this series is typically socket mounted. It can also be panel mounted allowing direct connections to terminals with quick-connects or soldering.

#### **GENERAL SPECIFICATIONS (@ 25° C)**

2	nta	ctc	

Contact Configuration Up to 3PDT
Contact Material Silver
Contact Rating

120 / 240VAC Resistive 5 Amp 28VDC Resistive 5 Amp

Contact Resistance, Initial 100 milliohms max @ 6VDC

#### Coil:

Coils Available AC and DC

Minimum Coil Power

Single Pole 125mW

Double Pole 250mW

3 Pole 4 Pole 375mW

Duty Continuous

#### Timing:

Operate Time (max) 20mS Release Time (max) 15mS

#### Dielectric Strength:

Across Open Contacts 500Vrms
Between Mutally Insulated Points 1500Vrms
Insulation Resistance 1,000 Mohms min @ 500VDC

#### Temperature:

Operating -20 to 70°C (-4 to 158°F) Storage -40 to 105°C (-40 to 221°F)

#### Life Expectancy:

Electrical (full load operations) 100,000 Mechanical (no load operations) 10,000,000

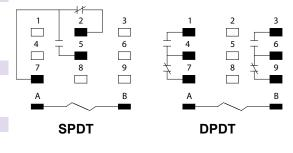
#### Miscellaneous:

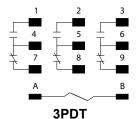
Mounting Position
Mating Socket
SK-SQB11-DS
Enclosure
Clear Polycarbonate
Weight
3.2oz (90 grams)



**Socket Mount** 

#### 292 Wire Diagram





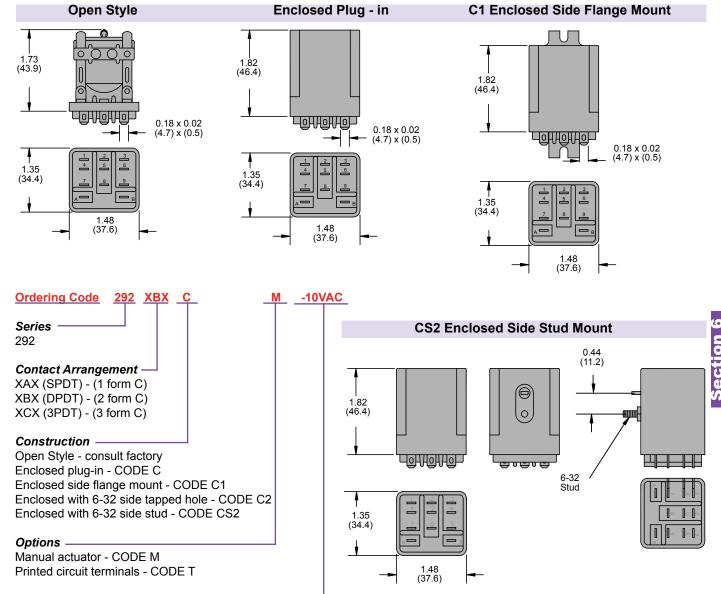


# Section 6

### **Sensitive - Low Input Power Relays** 2 - 5 Amp

#### **Outline Dimensions**

Dimensions Shown in inches & (millimeters)



#### Coil Current -

XAX: 11.7, 7.0, 5.0, 3.5 (Add mADC) XBX: 15.8, 10.0, 7.0, 5.0 (Add mADC) XCX: 19.3, 12.0, 8.5, 6.0 (Add mADC)

#### 292 Coils

Resistance	SPDT		<sub> </sub> DPDT		<sub>l</sub> 3PDT	
	292XAX		292XBX		292XCX	
	(125mW)		(250mW)		(375mW)	
Ohms	Minimum	Voltage	Minimum	Voltage	Minimum	Voltage
±10%	milliamps	range	milliamps	range	voltage	range
1000.0	11.1	11.0-44.0	15.8	15.8-44.0	19.3	19.3-44.0
2500.0	7.0	17.5-68.0	10.0	25.0-68.0	12.0	30.0-68.0
5000.0	5.0	25.0-97.0	7.0	35.0-97.0	8.5	42.5-97.0
10000.0	3.5	35.0-139.0	5.0	50.0-139.0	6.0	60.0-139.0

Change in coil resistance due to temperature will effect pull-in voltage, but will not change pull-in current

