"ORANGE LINE" INDUSTRIAL RELAY Features and Ratings

■ FEATURES

NEW SH SERIES EXPANDABLE INDUSTRIAL RELAY APPLICATIONS (U.S. Catalog No.4SH and 4GH Series)

High contact reliability that accommodates electronic devices.

 All contacts are bifurcated, providing high contact reliability (minimum operational voltage and current: 5V and 3mA DC) and enabling direct input to an electronic control circuit.

A wide variety of optional units.

 In addition to an auxiliary contact block (two or four poles), many function units such as a coil surge suppression unit and terminal covers can be installed on standard industrial relays. This allows for flexibility and easy modification in the field.

Snap-on mounting on an IEC or DIN rail.

• All models can be mounted on an IEC or DIN Standard 35mm rail.

Meets International Standards.


• The SH Series industrial relays conform to the following International Standards: IEC, NEMA, BS and VDE. They are also UL, CSA, BV and Lloyd approved.

Compatible with conventional models.

 SH Series industrial relays are compatible with the discontinued Fuji SRCa50-3/X, SRCa50-3F/X, and SRC50-05/X



U.S. Catalog No.	Aux. Contact	Fuji Type
4SH440# 4SH431# 4SH422#	4NO 3NO+1NC 2NO+2NC	SH-4 4 POLE
4SH880# 4SH871# 4SH862# 4SH853# 4SH844#	8NO 7NO+1NC 6NO+2NC 5NO+3NC 4NO+4NC	SH-4 8 POLE
4SH550# 4SH541# 4SH532# 4SH523# 4SH514# 4SH505#	5NO 4NO+1NC 3NO+2NC 2NO+3NC 1NO+4NC 5NC	SH-5 5 POLE



industrial relays. In addition to the mounting holes needed for the compatibility, mounting holes based on the IEC Standard are also provided.

Terminal numbers conforming to IEC Standards.

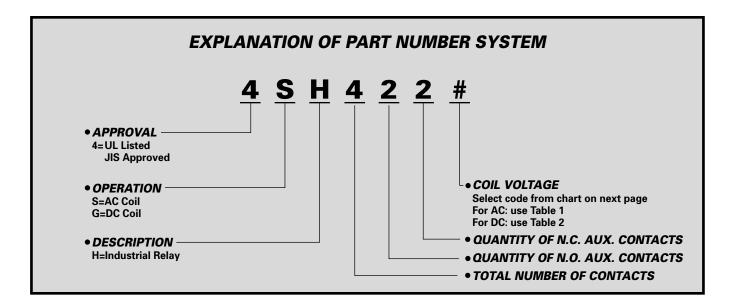
• Terminal numbers are based on IEC Standards.

New design.

• The arc extinguishing cover is ivory colored with orange accents, providing a new look to the conventional industrial relay.

DC OPERATED INDUSTRIAL RELAYS

U.S. Catalog No.	Aux. Contact	Fuji Type
4GH440# 4GH431# 4GH422#	4NO 3NO+1NC 2NO+2NC	SH-4/G 4 POLE
4GH880# 4GH871# 4GH862# 4GH853# 4GH844#	8NO 7NO+1NC 6NO+2NC 5NO+3NC 4NO+4NC	SH-4/G 8 POLE
4GH550# 4GH541# 4GH532# 4GH523# 4GH514# 4GH505#	5NO 4NO+1NC 3NO+2NC 2NO+3NC 1NO+4NC 5NC	SH-5/G 5 POLE



"ORANGE LINE" INDUSTRIAL RELAY Coil and Operating Characteristics, and Performance Data

AVAILABLE COILS

■ TABLE 1: AC Coils

Code Letter	AC coil 60Hz	AC coil 50Hz
E	24–26V	24V
F	48–52V	48V
A	100–110V	100V
1	110–120V	100–110V
G	120–130V	110–120V
B	200–220V	200V
2	220-240V	200–220V
4	440–480V	415–440V
5	550–600V	500–650V

■ TABLE 2: DC Coils

Code Letter	DC coil
т	12V
М	24V
Ν	48V
1	100V
R	110V
2	200V
S	220V

■ COIL CHARACTERISTICS

Power Co	nsumption	Pick-Up Voltage (V)		Drop-Out Voltage (V)		Watt Loss (W)	
Inrush (VA)	Sealed (VA)	200V, 50Hz.	220V, 60Hz.	200V, 50Hz.	220V, 60Hz.	200V, 50Hz.	220V, 60Hz.
95	9	108–128	120–144	62–90	74–100	2.7	2.8

■ OPERATING CHARACTERISTICS

			Pick-Up Tir	ne (m sec.)	Drop-Out Time (m sec.)		
Coil Type	Voltage	Frequency (Hz)	No Contact ON	NC Contact OFF	NO Contact OFF	NC Contact ON	
AC	200V AC	50	9–20	5–15	5–15	9–20	
DC	200V DC	_	45–50	35–40	20–25	20–30	

RATINGS UL File No. E44592, CSA File No. LR20479

Continuous	Rated Operational Current (A)							Code	
Current (A)	AC Volts	Make	Break	DC Volts	Make	Break	AC	DC	
10	120 240 480 600	60 30 15 12	6 3 1.5 1.2	125 250	0.55 0.27	0.55 0.27	A600	Q300	

■ PERFORMANCE DATA (AC11) Life Expectancy (Conforming to JIS C4531, JEM1230)

On another a Oracles	Mashuisellife	Electrical Life (Operations)						
Operating Cycles Per Hour	Mechnical Life (Operations)	AC11		AC	:13	DC11, 14		
		220V 440V		220V	440V	24V~220V		
1,800	10 Million	500,000	500,000	250,000	250,000	500,000		

COMBINATION OF INDUSTRIAL RELAY AND AUXILIARY CONTACT BLOCK

The standard type industrial relays can be used with a combination of the auxiliary contact blocks shown below.

Inductri			Auxiliary Contact Block							
muustri	al Relay			Front M	ounting			Side Mounting		
Type (U.S. Cat. No.)	Contact Arrangement	SZ-A40 4NO	SZ-A31 3NO + 1NC	SZ-A22 2NO + 2NC	SZ-A20 2NO	SZ-A11 1NO + 1NC	SZ-A02 2NC	SZ-AL+SZ-AR 2NO + 2NC	SZ-AL 1NO + 1NC	SZ-AR 1NO + 1NC
SH-4 (4SH4) • SH-4/G (4GH4)	4NO 3NO + 1NC 2NO + 2NC	8NO 7NO + 1NC 6NO + 2NC	7NO + 1NC 6NO + 2NC 5NO + 3NC	6NO + 2NC 5NO + 3NC 4NO + 4NC	6NO 5NO + 1NC 4NO + 2NC	5NO + 1NC 4NO + 2NC 3NO + 3NC	4NO + 2NC 3NO + 3NC 2NO + 4NC	5NO + 3NC	5NO + 1NC 4NO + 2NC 3NO + 3NC	5NO + 1NC 4NO + 2NC 3NO + 3NC
SH-5 (4SH5) SH-5/G (4GH5)	5NO 4NO + 1NC 3NO + 2NC 2NO + 3NC 1NO + 4NC 5NC	9NO 8NO + 1NC 7NO + 2NC 6NO + 3NC 5NO + 4NC 4NO + 5NC	8NO + 1NC 7NO + 2NC 6NO + 3NC 5NO + 4NC - -	7NO + 2NC 6NO + 3NC 5NO + 4NC - - -	7NO 6NO + 1NC 5NO + 2NC 4NO + 3NC 3NO + 4NC 2NO + 5NC	6NO + 1NC 5NO + 2NC 4NO + 3NC 3NO + 4NC - -	5NO + 2NC 4NO + 3NC 3NO + 4NC - - -	6NO + 3NC	6NO + 1NC 5NO + 2NC 4NO + 3NC 3NO + 4NC - -	6NO + 1NC 5NO + 2NC 4NO + 3NC 3NO + 4NC - -

Note: Auxiliary contact blocks cannot be mounted both front mounting and side mounting at the same time.

CONTACT ARRANGEMENT

U.S. Catalog No.	Fuji Type	ငင NO NC ျ	ontact Arrangement
4SH440# 4GH440#	SH-4 4-Pole • SH-4/G	4NO	$ \begin{array}{c ccccccccccccccccccccccccccccccccccc$
4SH431# 4GH431#	4-Pole	3NO + 1NC	$ \begin{array}{cccccccccccccccccccccccccccccccccccc$
4SH422# 4GH422#		2NO + 2NC	$ \begin{array}{cccccccccccccccccccccccccccccccccccc$
4SH880# 4GH880#	* SH-4 8-Pole • SH-4/G	8NO	$\begin{array}{c ccccccccccccccccccccccccccccccccccc$
4SH871# 4GH871#	8-Pole	7NO + 1NC	13 23 33 43 53 61 73 83 A1 A2 0 0 0 0 0 0 0 0 0 0 0 0 14 24 34 44 54 62 74 84
4SH862# 4GH862#		6NO + 2NC	13 23 33 43 53 61 71 83 A1 A2 0 0 0 0 0 0 0 0 0 0 0 0 0 0 0 0 0 0 0
4SH853# 4GH853#		5NO + 3NC	13 21 31 43 53 61 73 83 A1 A2 $\begin{array}{c} 0 \\ 0 \\ 0 \\ 0 \\ 0 \\ \end{array}$ $\begin{array}{c} 0 \\ \end{array}$ $\begin{array}{c} 0 \\ 0 \\ \end{array}$ $\begin{array}{c} 0 \\ \end{array}$ $\begin{array}{c} 0 \\ 0 \\ \end{array}$ $\begin{array}{c} 0 \end{array}$ $\begin{array}{c} 0 \\ \end{array}$ $\begin{array}{c} 0 \end{array}$ \end{array} $\begin{array}{c} 0 \end{array}$ $\begin{array}{c} 0 \end{array}$ $\begin{array}{c} 0 \end{array}$ \end{array} $\begin{array}{c} 0 \end{array}$ $\begin{array}{c} 0 \end{array}$ $\begin{array}{c} 0 \end{array}$ \end{array} $\begin{array}{c} 0 \end{array}$ \end{array} $\begin{array}{c} 0 \end{array}$ \end{array} $\begin{array}{c} 0 \end{array}$ $\begin{array}{c} 0 \end{array}$ $\begin{array}{c} 0 \end{array}$ \end{array} \end{array} $\begin{array}{c} 0 \end{array}$ \end{array} $\begin{array}{c} 0 \end{array}$ \end{array} \end{array} $\begin{array}{c} 0 \end{array}$ \end{array} \end{array} $\begin{array}{c} 0 \end{array}$ \end{array} \end{array} \end{array} \end{array} \end{array} \end{array} \end{array} \end{array} \end{array}
4SH844# 4GH844#		4NO + 4NC	13 21 31 43 53 61 71 83 A1 A2 o p p o o o p p o o o o o b b o o o b b o o 14 22 32 44 54 62 72 84

U.S. Catalog No.	Fuji Type	NO NC	Contact Arrangement
4SH550# 4GH550#	SH-5 5-Pole • SH-5/G	5NO	$\begin{array}{cccccccccccccccccccccccccccccccccccc$
4SH541# 4GH541#	5-Pole	4NO + 1NC	$\begin{array}{c ccccccccccccccccccccccccccccccccccc$
4SH532# 4GH532#		3NO + 2NC	$\begin{array}{cccccccccccccccccccccccccccccccccccc$
4SH523# 4GH523#		2NO + 3NC	$\begin{array}{cccccccccccccccccccccccccccccccccccc$
4SH514# 4GH514#		1NO + 4NC	$\begin{array}{c} 03 & 11 & 21 & 31 & 41 \\ 0 & 0 & 0 \\ 0 & 0 & 0 \\ 0 & 0 & 0 \\ 0 & 0 &$
4SH505# 4GH505#		5NC	$\begin{array}{cccccccccccccccccccccccccccccccccccc$

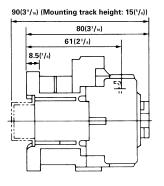
*Note: 8 pole units are made from standard 4 pole frames with 4 pole Aux. contacts added. The 5 available configurations are made as follows:

4_H880# (8NO, no NC) = 4_H440# Base + SZ-A40 Aux.
4_H871# (7NO + 1 NC) = 4_H440# Base + SZ-A31 Aux.
4_H862# (6NO + 2 NC) = 4_H440# Base + SZ-A22 Aux.
4_H853# (5NO + 3 NC) = 4_H422# Base + SZ-A31 Aux.
4_H844# (4NO + 4 NC) = 4_H422# Base + SZ-A22 Aux.

"ORANGE LINE" INDUSTRIAL RELAY **Dimensions**

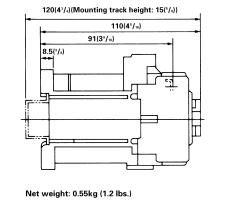
DIMENSIONS: mm (inches)

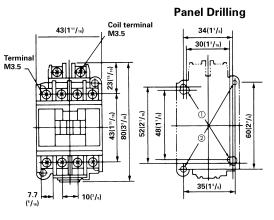
SH-4/4-Pole (U. S. Catalog No. 4SH4)



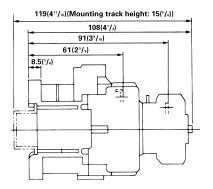
Net weight: 0.32kg (.71 lbs.)

SH-4/G, 4-Pole (U. S. Catalog No. 4GH4)



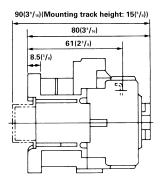


SH-4/8-Pole (U. S. Catalog No. 4SH8)



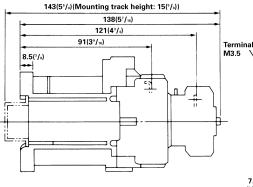
Net weight: 0.36kg (.8 lbs.)

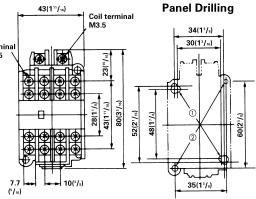
SH-5/5-Pole (U. S. Catalog No. 4SH5)

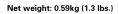


Net weight: 0.34kg (.75 lbs.)

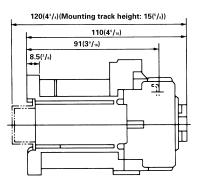
SH-4/G, 8-Pole (U. S. Catalog No. 4GH8)

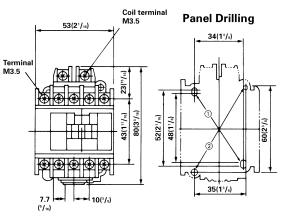






SH-5/G, 5-Pole (U. S. Catalog No. 4GH5)





Net weight: 0.58kg (1.3 lbs.)

Notes: Panel Drilling -

- Use the two mounting holes on a diagonal line to mount a relay.
 Mounting holes indicated by ① are compatible with those of SRC type.
 Mounting holes indicated by ② conform to IEC Standards.