

# Cree® 5-mm Round LED C503C-WAS/WAN Data Sheet

Round LEDs offer superior light output for excellent readability in sunlight and dependable performance. They provide extremely stable light output over long periods of time.

These lamps are made with an advanced optical-grade epoxy offering superior high-temperature and high-moisture-resistance performance in lighting and illumination applications. This product utilizes an epoxy containing a UV inhibitor. It therefore provides a UV resistance and can be used in outdoor applications.



#### **FEATURES**

- Size (mm): 5
- Color Temperatures (K):
  - » Cool White: Min. (4600) / Typical (9000)
- Luminous Intensity (mcd)
  - » C503C-WAS/WAN (16800-46100)
- Viewing Angle: 15 degree
- Lead-Free
- RoHS-Compliant

#### **APPLICATIONS**

- Torch
- Light Strip
- Channel Letter
- Retail Display Lighting



# Absolute Maximum Ratings $(T_A = 25^{\circ}C)$

Items	Symbol	Absolute Maximum Rating	Unit	
Forward Current	$I_{_{\rm F}}$	30	mA	
Peak Forward Current Note	$I_{_{FP}}$	100	mA	
Reverse Voltage	$V_R$	5	V	
Power Dissipation	$P_{_{\mathrm{D}}}$	120	mW	
Operation Temperature	$T_{opr}$	-40 ~ +95	°C	
Storage Temperature	$T_{stg}$	-40 ~ +100	°C	
Lead Soldering Temperature	$T_{sol}$	Max. 260°C for 3 sec. max. (3 mm from the base of the epoxy bulb)		

**Note:** Pulse width  $\leq 0.1$  msec, duty  $\leq 1/10$ .

# Typical Electrical & Optical Characteristics $(T_A = 25^{\circ}C)$

Characteristics		Symbol	Condition	Unit	Minimum	Typical	Maximum
Forward Voltage	WAS/WAN	$V_{\scriptscriptstyle F}$	$I_F = 20 \text{ mA}$	V		3.2	4.0
Reverse Current	WAS/WAN	$I_R$	$V_R = 5 V$	μА			100
Luminous Intensity	WAS/WAN	$I_{\vee}$	$I_F = 20 \text{ mA}$	mcd	16800	35000	
Chromaticity Coordinates	MAC (MAN)	х	$I_F = 20 \text{ mA}$			0.2895	
	WAS/WAN	У	$I_F = 20 \text{ mA}$			0.2905	
50% Power Angle	WAS/WAN	201/2	$I_F = 20 \text{ mA}$	deg		15	



## Intensity Bin Limit ( $I_F = 20 \text{ mA}$ )

#### Cool White(C503C-WAS/WAN)

Bin Code	Min. (mcd)	Max. (mcd)
Ва	16800	20150
Bb	20150	23500
Ca	23500	28200
Cb	28200	32900
Da	32900	39500
Db	39500	46100

Tolerance of measurement of luminous intensity is  $\pm 15\%$ .

у

0.2480

0.2410

0.2245

0.2410

0.2340

0.2200

0.2245

0.2480 0.2670

0.2575

0.2410

0.2410

0.2575

0.2480

0.2340

0.2670

0.2860

0.2740

0.25750.2575

0.2740

0.2620

0.2480

0.2860

0.3050

0.2905

0.2740

0.2740

0.2905

0.2760

0.2620

# Color Bin Limit ( $I_F = 20 \text{ mA}$ )

0.2545

0.2633

0.2545

0.24500.2633

0.2720

0.2640

0.2545

0.2545

0.2640

0.2720

0.2633

0.2633

0.2720

0.2800

0.2720

0.2640

0.2735

0.2808

0.2720

0.27200.2808

0.2880

0.2800

0.2735

0.2830

0.2895

0.2808

0.2808

0.2895

0.2960

0.2880

Sub-

bin

Wa

Wb

Wc

Wd

We

Wf

Wg

Wh

W2

Code

W1

Bin Code	Sub- bin	x	У
	\A/÷	0.2830	0.3050
		0.2950	0.3210
	Wj	0.2998	0.3028
		0.2895	0.2905
	Wk	0.2895	0.2905
		0.2998	0.3028
	VVK	0.3045	0.2865
W3		0.2960	0.2760
VVS		0.2950	0.3210
	Wm	0.3070	0.3370
		0.3100	0.3150
		0.2998	0.3028
	Wn	0.2998	0.3028
		0.3100	0.3150
		0.3130	0.2970
		0.3045	0.2865
	Wp	0.3070	0.3370
		0.3185	0.3485
		0.3200	0.3270
		0.3100	0.3150
	Wq	0.3100	0.3150
		0.3200	0.3270
		0.3215	0.3075
W4		0.3130	0.2970
VV-		0.3185	0.3485
		0.3300	0.3600

Wr

Ws

0.3300

0.3200

0.3200

0.3300

0.3300

0.3215

0.3390

0.3270

0.3270

0.3390

0.3180

0.3075

# VF Bin Limit ( $I_F = 20 \text{ mA}$ )

Cool White (C503C-WAS/WAN)

Bin Code	Min. (V)	Max. (V)
27	2.8	3.0
28	3.0	3.2
29	3.2	3.4
2a	3.4	3.6
2b	3.6	3.8
2c	3.8	4.0

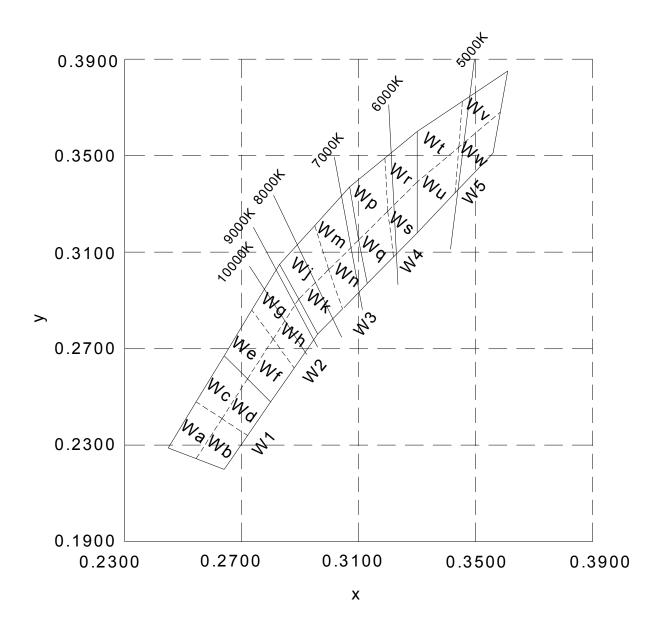
Tolerance of measurement of VF is  $\pm 0.05$  V.

Bin Code	Sub- bin	x	у			
	Wt	0.3300	0.3600			
		0.3455	0.3725			
		0.3443	0.3535			
		0.3300	0.3535 0.3390 0.3390 0.3535 0.3345 0.3180			
	Wu 0.3443 0.31 0.3430 0.33	0.3300	0.3390			
		0.3443	0.3535			
		0.3430	0.3345			
W5		0.3180				
VVJ		0.3455	0.3725			
	Wv	0.3610	0.3850			
	VVV	0.3585	0.3680			
		0.3443	0.3535			
	Ww	0.3443	0.3535			
		0.3585	0.3680			
	VVVV	0.3560	0.3510			
		0.3430	0.3345			

Tolerance of measurement of the color coordinates is  $\pm 0.01$ .



# **CIE Chromaticity Diagram**





#### **Order Code Table\***

Color Kit Number	Viewine Anala	Luminous Intensity (mcd)		Color Bin Code	Danilla III	Standoff	
Color	Kit Number	Viewing Angle	Min.	Max.	Color Bin Code	Package	Stalldoll
Cool White	C503C-WAS-CBaDb151	15	16800	46100	W1,W2,W3,W4,W5	Bulk	Yes
Cool White	C503C-WAS-CBbDb151	15	20150	46100	W1,W2,W3,W4,W5	Bulk	Yes
Cool White	C503C-WAS-CBbDb231	15	20150	46100	W2,W3	Bulk	Yes
Cool White	C503C-WAS-CCaDb231	15	23500	46100	W2,W3	Bulk	Yes
Cool White	C503C-WAN-CBaDb151	15	16800	46100	W1,W2,W3,W4,W5	Bulk	No
Cool White	C503C-WAN-CBbDb151	15	20150	46100	W1,W2,W3,W4,W5	Bulk	No
Cool White	C503C-WAN-CBbDb231	15	20150	46100	W2,W3	Bulk	No
Cool White	C503C-WAN-CCaDb231	15	23500	46100	W2,W3	Bulk	No
Cool White	C503C-WAS-CBaDb152	15	16800	46100	W1,W2,W3,W4,W5	Ammo	Yes
Cool White	C503C-WAS-CBbDb152	15	20150	46100	W1,W2,W3,W4,W5	Ammo	Yes
Cool White	C503C-WAS-CBbDb232	15	20150	46100	W2,W3	Ammo	Yes
Cool White	C503C-WAS-CCaDb232	15	23500	46100	W2,W3	Ammo	Yes
Cool White	C503C-WAN-CBaDb152	15	16800	46100	W1,W2,W3,W4,W5	Ammo	No
Cool White	C503C-WAN-CBbDb152	15	20150	46100	W1,W2,W3,W4,W5	Ammo	No
Cool White	C503C-WAN-CBbDb232	15	20150	46100	W2,W3	Ammo	No
Cool White	C503C-WAN-CCaDb232	15	23500	46100	W2,W3	Ammo	No

#### Notes:

- 1. The above kit numbers represent order codes that include multiple intensity-bin and color-bin codes. Only one intensity-bin code and one color-bin code will be shipped in each bulk or ammo pack. And single intensity-bin code and single color-bin codes will not be orderable.
- 2. Please refer to the "Cree LED Lamp Reliability Test Standards" document for reliability test conditions.
- 3. Please refer to the "Cree LED Lamp Soldering & Handling" document for information about how to use this LED product safely.



# **Graphs**

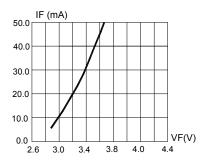


FIG.1 FORWARD CURRENT VS. FORWARD VOLTAGE.

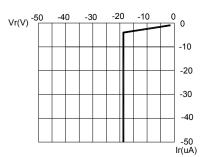
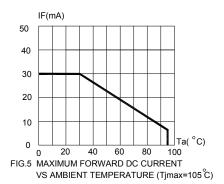


FIG.3 REVERSE CURRENT VS. REVERSE VOLTAGE.



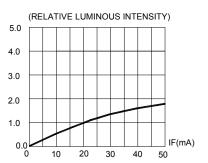
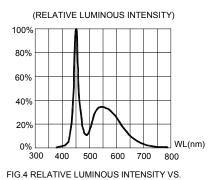


FIG.2 RELATIVE LUMINOUS INTENSITY VS. FORWARD CURRENT



WAVELENGTH.
50% Power Angle: 15'
(RELATIVE LUMINOUS INTENSITY)

1.0

0.5

0.5

0.60' 30' 0' 30' 60' 90'

FIG.6 FAR FIELD PATTERN

The above data are collected from statistical figures which do not necessarily correspond to the actual parameters of each single LED. Hence, these data will be changed without further notice.



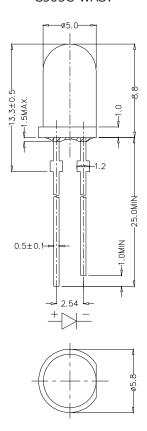
#### **Mechanical Dimensions**

All dimensions are in mm. Tolerance is  $\pm 0.25$  mm unless otherwise noted.

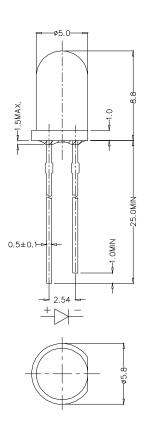
An epoxy meniscus may extend about 1.5 mm down the leads.

Burr around bottom of epoxy may be 0.5 mm max.

#### C503C-WAS:



#### C503C-WAN:



# **Notes**

#### **RoHS Compliance**

The levels of environmentally sensitive, persistent biologically toxic (PBT), persistent organic pollutants (POP), or otherwise restricted materials in this product are below the maximum concentration values (also referred to as the threshold limits) permitted for such substances, or are used in an exempted application, in accordance with EU Directive 2002/95/EC on the restriction of the use of certain hazardous substances in electrical and electronic equipment (RoHS), as amended through April 21, 2006.

#### Vision Advisory Claim

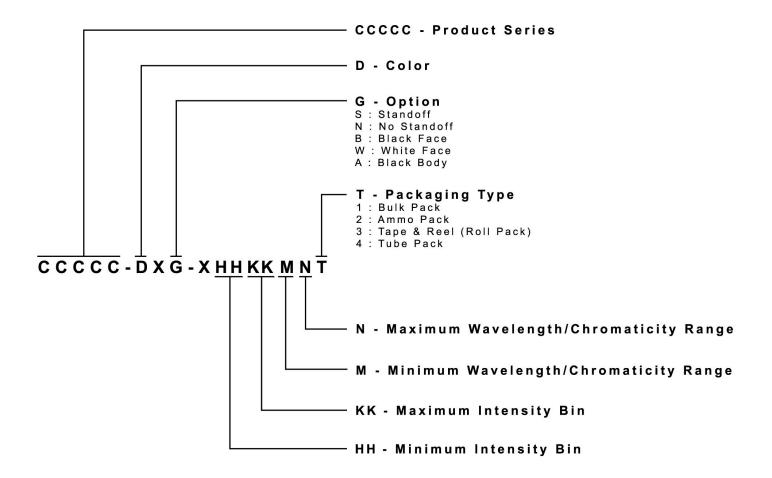
Users should be cautioned not to stare at the light of this LED product. The bright light can damage the eye.



## **Kit Number System**

Cree LED lamps are tested and sorted into performance bins. A bin is specified by ranges of color, forward voltage, and brightness. Sorted LEDs are packaged for shipping in various convenient options. Please refer to the "Cree LED Lamp Packaging Standard" document for more information about shipping and packaging options.

Cree LEDs are sold by order codes in combinations of bins called kits. Order codes are configured in the following manner:



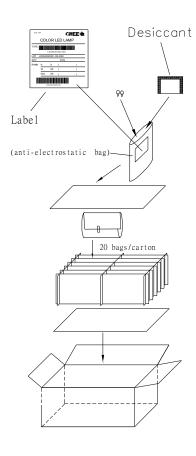


### **Package**

#### **Features:**

- The LEDs are packed in cardboard boxes after packaging in normal or anti-electrostatic bags.
- Cardboard boxes will be used to protect the LEDs from mechanical shock during transportation.
- The boxes are not water resistant, and they must be kept away from water and moisture.
- The Bulk or Ammo Pack types of packaging.
- Max 500 pcs per bulk and Max 2500 pcs per ammo.

#### **Bulk Pack Packaging Type:**



#### **Ammo Pack Packaging Type:**

