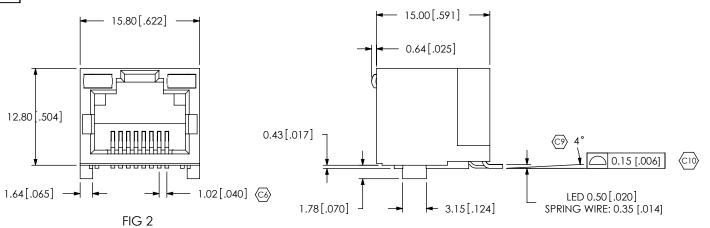


## REVISION W



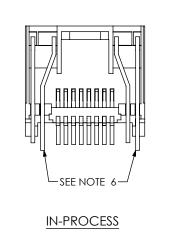


FIG 2 MODS-F-8P8C-X-X-X-SM-R

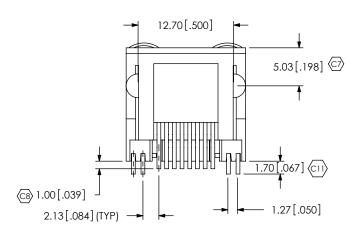
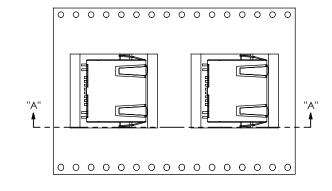
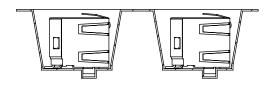


TABLE 1			
CODE	FORWARD	REVERSE	LED USED
G	GREEN	N/A	LED-G1-01-H
Υ	YELLOW	N/A	LED-Y1-01-H
1	GREEN	ORANGE	LED-G2-01-H
2	YELLOW	ORANGE	LED-Y2-01-H
3	GREEN	RED	LED-G3-01-H
4	YELLOW	RED	LED-Y3-01-H
5	GREEN	YELLOW	LED-G4-01-H
6	YELLOW	GREEN	LED-Y4-01-H

(FORWARD INDICATES CURRENT FLOWING FROM POSITIVE TO NEGATIVE)







SECTION "A"-"A"
SCALE 1:1

## PROPRIETARY NOTE

THIS DOCUMENT CONTAINS INFORMATION CONFIDENTIAL AND PROPRIETARY TO SAMTEC, INC. AND SHALL NOT BE REPRODUCED OR TRANSFERRED TO OTHER DOCUMENTS OR DISCLOSED TO OTHERS OR USED FOR ANY PURPOSE OTHER THAN THAT WHICH IT WAS OBTAINED WITHOUT THE EXPRESSED WRITTEN CONSENT OF SAMTEC, INC.

DO NOT SCALE DRAWING

SHEET SCALE: 2:1

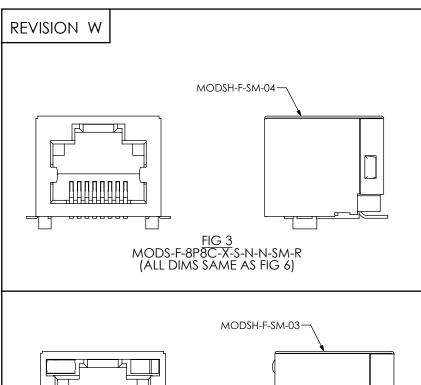


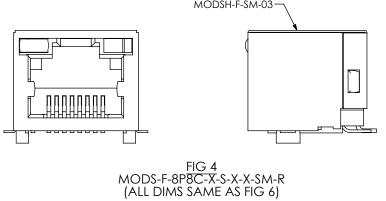
PHONE: 812-944-6733 FAX: 812-948-5047 e-Mail: info@SAMTEC.com

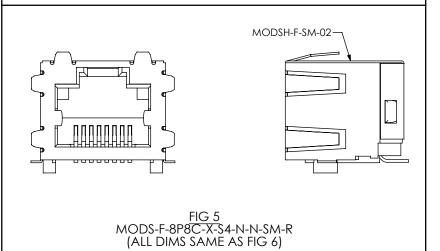
RJ45 SIDE ENTRY PCB JACK WITH LED

MODS-F-8P8C-X-XX-X-X-SM-X-XX BY: B. COOPER 2/6/2007 SHEET 2 OF 4

F:\DWG\MISC\MKTG\MODS-F-8P8C-X-XX-X-SM-X-XX-MKT.SLDDRW







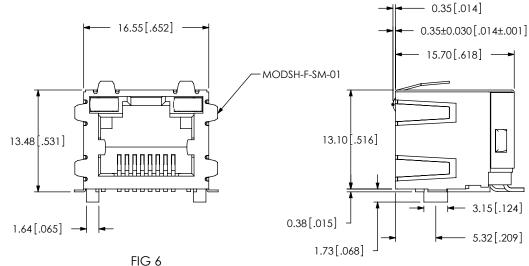
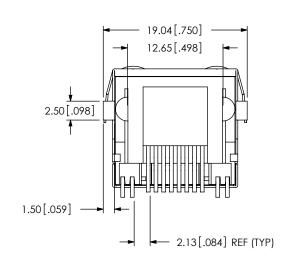
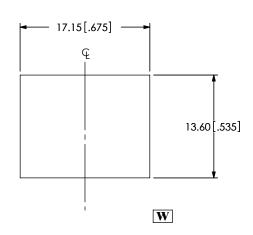


FIG 6 MODS-F-8P8C-X-S4-X-X-SM-R





SUGGESTED PANEL CUTOUT DIMENSIONS

## PROPRIETARY NOTE

THIS DOCUMENT CONTAINS INFORMATION CONFIDENTIAL AND PROPRIETARY TO SAMTEC, INC. AND SHALL NOT BE REPRODUCED OR TRANSFERRED TO OTHER DOCUMENTS OR DISCLOSED TO OTHERS OR USED FOR ANY PURPOSE OTHER THAN THAT WHICH IT WAS OBTAINED WITHOUT THE EXPRESSED WRITTEN CONSENT OF SAMTEC, INC.

DO NOT SCALE DRAWING

SHEET SCALE: 2:1



PHONE: 812-944-6733 FAX: 812-948-5047 e-Mail: info@SAMTEC.com

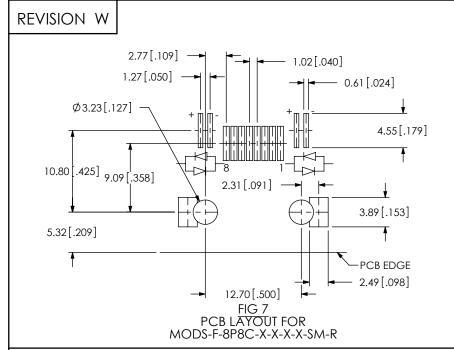
DESCRIPTION

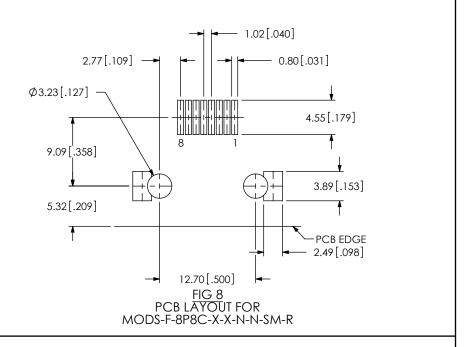
RJ45 SIDE ENTRY PCB JACK WITH LED

MODS-F-8P8C-X-XX-X-X-SM-X-XX

BY: B. COOPER 2/6/2007 | SHEET 3 OF 4

F:\DWG\MISC\MKTG\MODS-F-8P8C-X-XX-X-SM-X-XX-MKT.SLDDRW





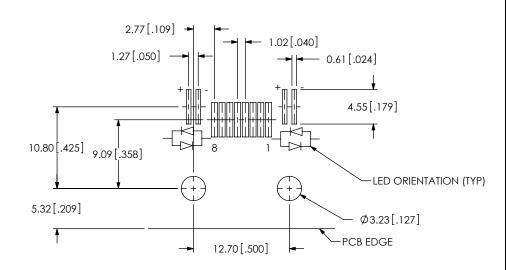
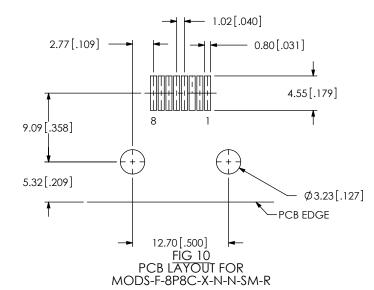


FIG 9 PCB LAYOUT FOR MODS-F-8P8C-X-X-X-SM-R



## PROPRIETARY NOTE

THIS DOCUMENT CONTAINS INFORMATION CONFIDENTIAL AND PROPRIETARY TO SAMTEC, INC. AND SHALL NOT BE REPRODUCED OR TRANSFERRED TO OTHER DOCUMENTS OR DISCLOSED TO OTHERS OR USED FOR ANY PURPOSE OTHER THAN THAT WHICH IT WAS OBTAINED WITHOUT THE EXPRESSED WRITTEN CONSENT OF SAMTEC, INC.

DO NOT SCALE DRAWING

SHEET SCALE: 2:1



520 PARK EAST BLVD, NEW ALBANY, IN 47150 PHONE: 812-944-6733 FAX: 812-948-5047 e-Mail: info@SAMTEC.com code: 55322

DESCRIPTION

RJ45 SIDE ENTRY PCB JACK WITH LED

WG. NO.

MODS-F-8P8C-X-XX-X-X-SM-X-XX

BY: B. COOPER 2/6/2007 SHEET 4 OF 4

F:\DWG\MISC\MKTG\MODS-F-8P8C-X-XX-X-SM-X-XX-MKT.SLDDRW