# **REVISION R**

### **DESIGNED & DIMENSIONED IN MILLIMETERS**

DO NOT SCALE FROM THIS PRINT

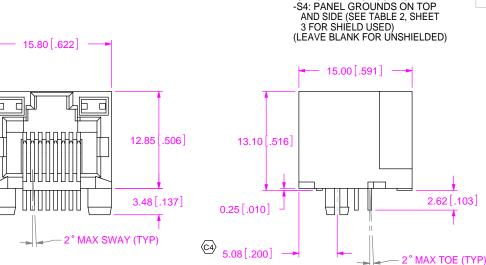
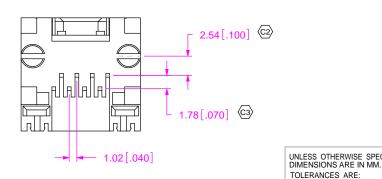


FIG. 1 MODS-F-8P8C-X-N-N-TH-R



# .652 13.60 [.535]

**E & I OPTION** 

LED 2

THROUGH HOLE

-R: RoHS COMPLIANT

-X: CODE (SEE TABLE 1, SHEET 2) (NOT AVAILABLE WITH -N)

-X: CODE (SEE TABLE 1, SHEET 2)

(NOT AVAILABLE WITH -N)

-N: NO LED (SEE FIGURE 1)

-N: NO LED (SEE FIGURE 1)

## SUGGESTED PANEL CUTOUT DIMENSIONS

#### NOTES:

- 1. © REPRESENTS A CRITICAL DIMENSION.
- 2. CRITICAL DIMENSIONS ON PCB LAYOUT APPLY TO THE ASSEMBLY.
- 3. LED FORWARD VOLATGE IS 2.3V (TYP), REVERSE VOLATAGE IS 5V. FORWARD DC IS 20mA.
- 4. PLATING APPLIES TO MATING AREA, GOLD FLASH ON TAILS, ALL PLATING OVER NICKEL UNDERPLATE.
- 5. PIN NUMBERS REFLECT PIN CALLOUT ON THE CONNECTOR,
- NOT USER SYSTEM WIRING ASSIGNMENT.
  6. LONGER LED TAIL TO BE ASSEMBLED AS SHOWN.

MATERIAL: DO NOT SCALE DRAWING **INSULATOR: NYLON 46** 

UNLESS OTHERWISE SPECIFIED.

DECIMALS

.XX: ±.25 [.010] .XXX: ±.13 [.005]

.XXXX: ±.05 [.002]

SPRING WIRE: .35mm PHOS BRONZE SHIELD: .25 COPPER ALLOY, NICKEL PLATED

ANGLES

2°

MODS-F-8P8C-X-XX-X-X-TH-X

2.62 [.103]

PROPRIETARY NOTE

THIS DOCUMENT CONTAINS INFORMATION CONFIDENTIAL AND PROPRIETARY TO SAMTEC, INC. AND SHALL NOT BE REPRODUCED

OR TRANSFERRED TO OTHER DOCUMENTS OR

DISCLOSED TO OTHERS OR LISED FOR ANY

PURPOSE OTHER THAN THAT WHICH IT WAS

OBTAINED WITHOUT THE EXPRESSED WRITTEN CONSENT OF SAMTEC, INC.

SHEET SCALE: 2:1

TYPE -F

**PLATING** 

SHIELDED

POSITIONS/CONTACTS -8P8C: 8 POS/8 CON

-L: .000015" GOLD

-S: .000030" GOLD

-U: .000050" GOLD (SEE NOTE 4)

-S: NO PANEL GROUNDS

MAX FLASH ALLOWED: .051 [.0020] MAX GATE VESTIGE: .051 [.0020]



520 PARK EASTBLVD, NEW ALBANY, IN 47150 PHONE: 812-944-6733 FAX: 812-948-5047 e-Mail: info@SAMTEC.com

DESCRIPTION:

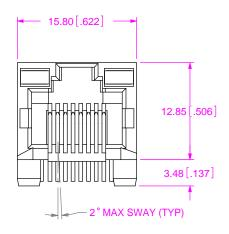
RJ45 SIDE ENTRY PCB JACK WITH LED

MODS-F-8P8C-X-XX-X-X-TH-X

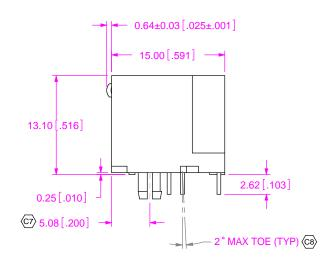
BY: B. COOPER

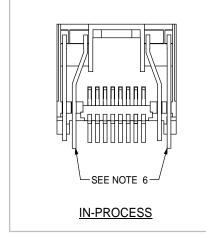
5/9/2007 SHEET1 OF 4

F:\DWG\MISC\MKTG\MODS-F-8P8C-X-XX-X-TH-X-MKT.SLDDRW



<u>FIG. 2</u> MODS-F-8P8C-X-X-X-TH-R





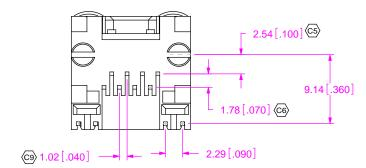


TABLE 1			
CODE	FORWARD	REVERSE	LED USED
G	GREEN	N/A	LED-G1-01-H
Y	YELLOW	N/A	LED-Y1-01-H
1	GREEN	ORANGE	LED-G2-01-H
2	YELLOW	ORANGE	LED-Y2-01-H
3	GREEN	RED	LED-G3-01-H
4	YELLOW	RED	LED-Y3-01-H
5	GREEN	YELLOW	LED-G4-01-H
6	YELLOW	GREEN	LED-Y4-01-H

#### PROPRIETARY NOTE

THIS DOCUMENT CONTAINS INFORMATION CONFIDENTIAL AND PROPRIETARY TO CONFIDENTIAL AND PROPRIETARY TO THE AND SHALL NOT BE REPRODUCED OR TRANSFERRED TO OTHER DOCUMENTS OR DISCLOSED TO OTHERS OR USED FOR ANY PURPOSE OTHER THAN THAT WHICH IT WAS OBTAINED WITHOUT THE EXPRESSED WRITTEN CONSENT OF SAMTEC, INC.

DO NOT SCALE DRAWING

SHEET SCALE: 2:1



520 PARK EA ST BLVD, NEW ALBANY, IN 47150 PHONE: 812-944-6733 FAX: 812-948-5047 e-Mail: info @SAMTEC.com code: 55322

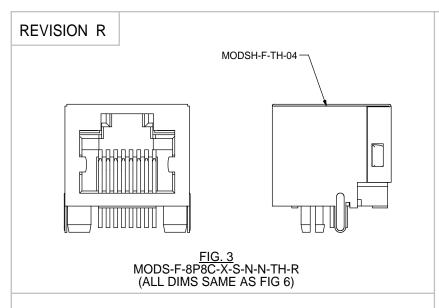
DESCRIPTION:

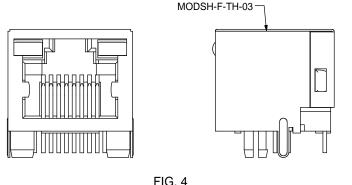
RJ45 SIDE ENTRY PCB JACK WITH LED

NAC NO

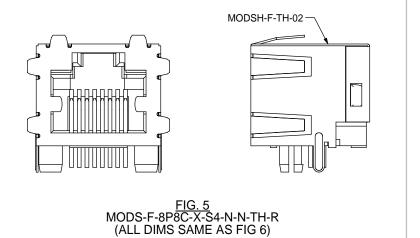
MODS-F-8P8C-X-XX-X-X-TH-X

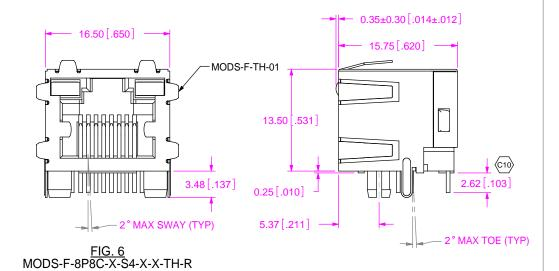
BY: B. COOPER 5/9/2007 SHEET2 OF 4

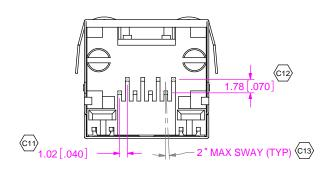




<u>FIG. 4</u> MODS-F-8P8C-X-S-X-X-TH-R (ALL DIMS SAME AS FIG 6)







#### PROPRIETARY NOTE

THIS DOCUMENT CONTAINS INFORMATION CONFIDENTIAL AND PROPRIETARY TO SANTEC, INC. AND SHALL NOT BE REPRODUCED OR TRANSFERRED TO OTHER DOCUMENTS OR DISCLOSED TO OTHERS OR USED FOR ANY PURPOSE OTHER THAN THAT WHICH IT WAS OBTAINED WITHOUT THE EXPRESSED WRITTEN CONSENT OF SAMTEC, INC.

DO NOT SCALE DRAWING

SHEET SCALE: 2:1



520 PARK EAST BLVD, NEW ALBANY, IN 47150 PHONE: 812-944-6733 FAX: 812-948-5047 e-Mail: info @SAMTEC.com code: 55322

DESCRIPTION:

RJ45 SIDE ENTRY PCB JACK WITH LED

WG. NO.

MODS-F-8P8C-X-XX-X-X-TH-X

BY: B. COOPER 5/9/2007 SHEET3 OF 4

# **REVISION R**

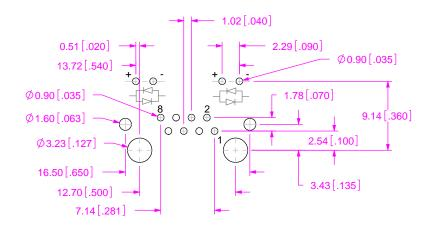
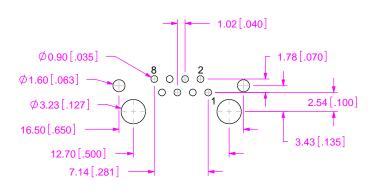


FIG. 7 PCB LAYOUT FOR MODS-F-8P8C-X-XX-X-X-TH-R



<u>FIG. 8</u> PCB LAYOUT FOR MODS-F-8P8C-X-XX-N-N-TH-R

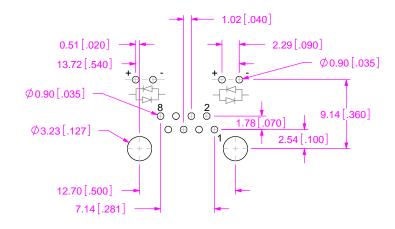


FIG. 9 PCB LAYOUT FOR MODS-F-8P8C-X-X-TH-R

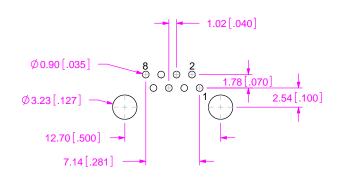


FIG. 10 PCB LAYOUT FOR MODS-F-8P8C-X-N-N-TH-R

#### PROPRIETARY NOTE

THIS DOCUMENT CONTAINS INFORMATION CONFIDENTIAL AND PROPRIETARY TO SANTEC, INC. AND SHALL NOT BE REPRODUCED OR TRANSFERRED TO OTHER DOCUMENTS OR DISCLOSED TO OTHERS OR USED FOR ANY PIRPOSE OTHER THAN THAT WHICH IT WAS OBTAINED WITHOUT THE EXPRESSED WRITTEN CONSENT OF SAMTEC, INC.

DO NOT SCALE DRAWING

SHEET SCALE: 2:1



520 PARK EAST BLVD, NEW ALBANY, IN 47150 PHONE: 812-944-6733 FAX: 812-948-5047 e-Mail: info @SAM TEC.com code: 55322

DESCRIPTION:

RJ45 SIDE ENTRY PCB JACK WITH LED

OWG. NO.

MODS-F-8P8C-X-XX-X-X-TH-X

BY: B. COOPER 5/9/2007 SHEET4 OF 4