



REVISION A

(SAME AS FIG. 1, EXCEPT AS SHOWN) (SEAMP-20-02.0-X-04-TR SHOWN) (SOME CENTER FEATURES NOT SHOWN FOR CLARITY)

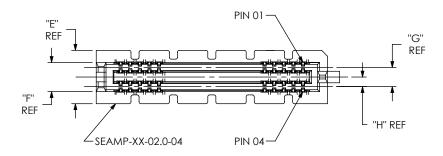
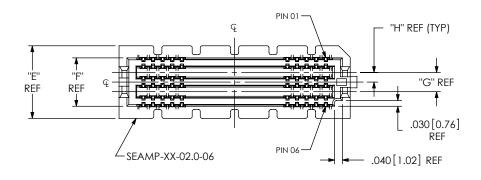


FIG. 3 -06: 6 ROWS (SAME AS FIG. 1, EXCEPT AS SHOWN) (SEAMP-20-02.0-X-06-TR SHOWN) (SOME CENTER FEATURES NOT SHOWN FOR CLARITY)



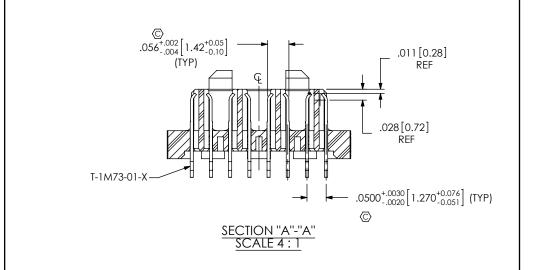
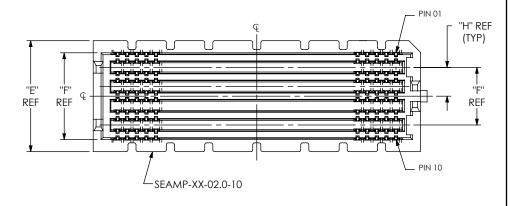


FIG. 4 -10: 10 ROW (SAME AS FIG. 1, EXCEPT AS SHOWN)
(SEAMP-30-02.0-X-10-TR SHOWN)
(SOME CENTER FEATURES NOT SHOWN FOR CLARITY)



PROPRIETARY NOTE

THIS DOCUMENT CONTAINS INFORMATION CONFIDENTIAL AND PROPRIETARY TO SAMTEC, INC. AND SHALL NOT BE REPRODUCED OR TRANSFERRED TO OTHER DOCUMENTS OR DISCLOSED TO OTHERS OR USED FOR ANY PURPOSE OTHER THAN THAT WHICH IT WAS OBTAINED WITHOUT THE EXPRESSED WRITTEN CONSENT OF SAMTEC, INC.

520 PARK EAST BLVD, NEW ALBANY, IN 47150 PHONE: 812-944-6733 FAX: 812-948-5047 e-Mail: info@SAMTEC.com code: 55322

DO NOT SCALE DRAWING

SHEET SCALE: 2:1

TERMINAL ARRAY ASSEMBLY WITH COMPLIANT TAILS

SEAMP-XX-XX.X-X-XX-XXX-TR

BY: R MUSSER 11/19/2008 | SHEET 2 OF 3

F:\DWG\MISC\MKTG\SEAMP-XX-XX.X-X-XXX-TR-MKT.SLDDRW

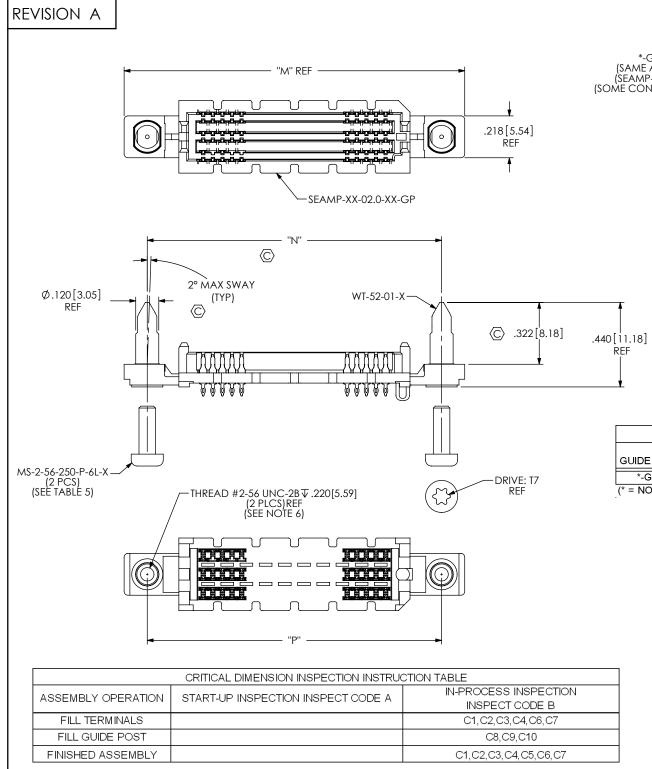


FIG. 5

*-GP1: GUIDE POST OPTION
(SAME AS FIG. 1, EXCEPT AS SHOWN)
(SEAMP-20-02.0-X-06-GP1-TR SHOWN)
(SOME CONTACTS NOT SHOWN FOR CLARITY)
(* = NOT TOOLED)

TABLE 4					
No. OF POS	"M"	"N"	"P"		
*-10	1.266 [32.16]	1.033 [26.24]	1.033 [26.24]		
-20	1.766 [44.86]	1.533 [38.94]	1.533 [38.94]		
-30	2.266 [57.56]	2.033 [51.64]	2.033 [51.64]		
-40	2.766 [70.26]	2.533 [64.34]	2.533 [64.34]		
*-50	3.266 [82.96]	3.033 [77.04]	3.033 [77.04]		

(* = NOT RELEASED)

TABLE 5					
			SCREW		
GUIDE POST	PCB THICKNESS	SCREW P/N	LENGTH		
*-GP1	0.062 [1.57] - 0.125 [3.18]	MS-2-56-250-P-6L-X	0.250 [6.35]		
(* - NOT TOOLED)					

(* = NOT TOOLED)

PROPRIETARY NOTE

THIS DOCUMENT CONTIANS INFORMATION CONFIDENTIAL AND PROPRIETARY TO SAMTEC, INC. AND SHALL NOT BE REPRODUCED OR TRANSFERRED TO OTHER DOCUMENTS OR DISCLOSED TO OTHERS OR USED FOR ANY PURPOSE OTHER THAN THAT WHICH IT WAS OBTAINED WITHOUT THE EXPRESSED WRITTEN CONSENT OF SAMTEC, INC.

DO NOT SCALE DRAWING

SHEET SCALE: 2:1



520 PARK EAST BLVD, NEW ALBANY, IN 47150 PHONE: 812-944-6733 FAX: 812-948-5047 e-Mail: info@SAMTEC.com code: 55322

DESCRIPTION:

TERMINAL ARRAY ASSEMBLY WITH COMPLIANT TAILS

DWG. NO. SEAMP-XX-XX.X-X-XX-XXX-TR

BY: R MUSSER 11/19/2008 SHEET 3 OF 3

F:\DWG\MISC\MKTG\SEAMP-XX-XX.X-X-XXX-TR-MKT.SLDDRW