

Ultra low capacitance double rail-to-rail ESD protection diode in SOT143B

Rev. 01 — 22 September 2005

Product data sheet

1. Product profile

1.1 General description

Ultra low capacitance double rail-to-rail ElectroStatic Discharge (ESD) protection diode in a small SOT143B Surface Mounted Device (SMD) plastic package designed to protect two Hi-Speed data lines or high frequency signal lines from the damage caused by ESD and other transients.

PRTR5V0U2X incorporates two pairs of ultra low capacitance rail-to-rail diodes as well as an additional ESD protection diode to ensure signal line protection even if no supply voltage is available.

1.2 Features

- ESD protection of two Hi-Speed data lines or high frequency signal lines
- Ultra low input to ground capacitance: C_(I/O-GND) = 1 pF
- ESD protection up to 8 kV
- IEC 61000-4-2, level 4 (ESD)
- Very low clamping voltage due to an integrated additional ESD protection diode
- Very low leakage current
- Small 4 lead SOT143B SMD plastic package

1.3 Applications

- USB 2.0 ports
- Digital Video Interface (DVI) / High Definition Multimedia Interface (HDMI) interfaces
- Mobile and cordless phones
- Personal Digital Assistants (PDA)
- Digital cameras
- Wide Area Network (WAN) / Local Area Network (LAN) systems
- PCs, notebooks, printers and other PC peripherals



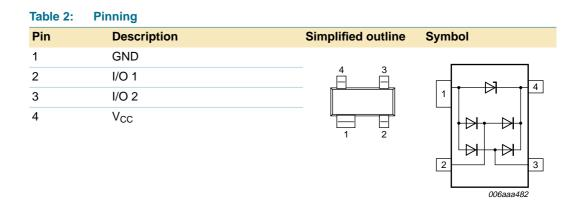


Ultra low capacitance double rail-to-rail ESD protection diode

1.4 Quick reference data

Table 1:	Quick reference data					
Symbol	Parameter	Conditions	Min	Тур	Max	Unit
V _{RWM}	reverse stand-off voltage		-	-	5.5	V
C _(I/O-GND)	input to ground capacitance; pin 2 and 3 to ground	f = 1 MHz; V _(I/O-GND) = 0 V	-	1	-	pF
C _{sup}	supply capacitance; pin 4 to ground	f = 1 MHz; V_{CC} = 0 V	-	16	-	pF

2. Pinning information



3. Ordering information

Table 3: Ordering information					
Type number	Package				
	Name	Description	Version		
PRTR5V0U2X	-	plastic surface mounted package; 4 leads	SOT143B		

4. Marking

Table 4: Marking codes	
Type number	Marking code [1]
PRTR5V0U2X	*R1

- [1] * = -: made in Hong Kong
 - * = p: made in Hong Kong
 - * = t: made in Malaysia
 - * = W: made in China

Ultra low capacitance double rail-to-rail ESD protection diode

5. Limiting values

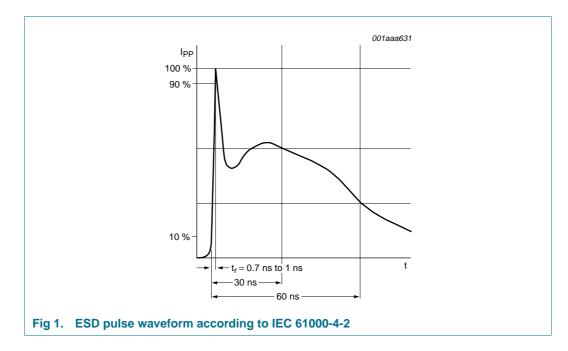
Table 5:Limiting values

In accordance with the Absolute Maximum Rating System (IEC 60134).

Symbol	Parameter	Conditions	Min	Max	Unit
T _{amb}	ambient temperature		-40	+85	°C
T _{stg}	storage temperature		-55	+125	°C

Table 6: ESD standards compliance

Standard	Conditions
IEC 61000-4-2; level 4 (ESD)	> 8 kV (contact)



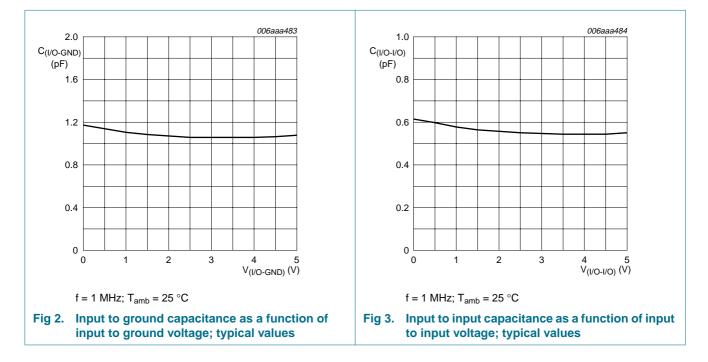
Ultra low capacitance double rail-to-rail ESD protection diode

6. Characteristics

Table 7: Characteristics

 $T_{amb} = 25 \circ C$ unless otherwise specified.

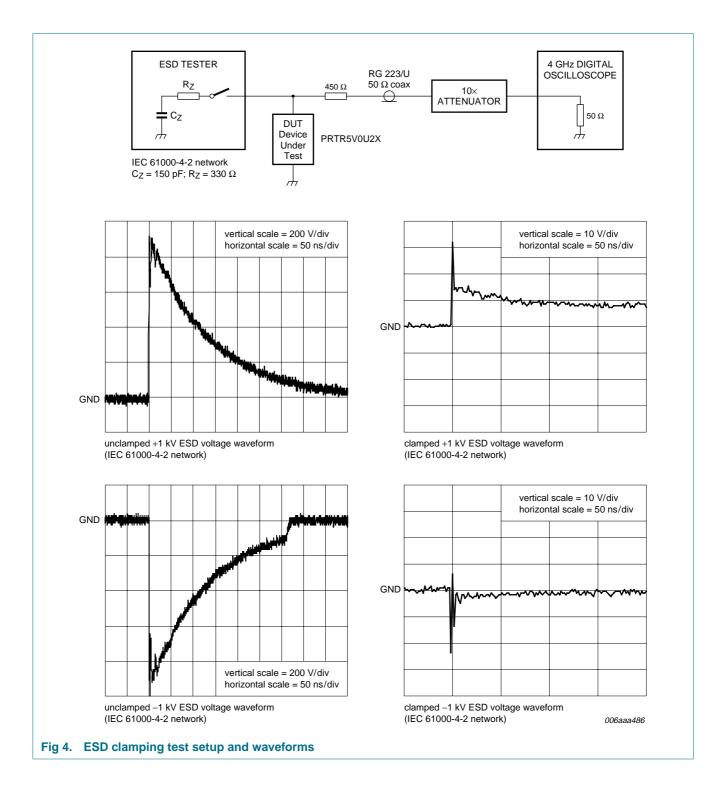
Symbol	Parameter	Conditions	Min	Тур	Max	Unit
V _{RWM}	reverse stand-off voltage		-	-	5.5	V
I _R	reverse current; pin 2, 3 and 4 to ground	V _R = 3 V	-	< 1	100	nA
V _{BR}	breakdown voltage; pin 4 to ground		6	-	9	V
C _(I/O-GND)	input to ground capacitance; pin 2 and 3 to ground	$f = 1 \text{ MHz}; V_{(I/O-GND)} = 0 \text{ V}$	-	1	-	pF
C _(I/O-I/O)	input to input capacitance; pin 2 to pin 3	$f = 1 \text{ MHz}; V_{(I/O-I/O)} = 0 \text{ V}$	-	0.6	-	pF
C _{sup}	supply capacitance; pin 4 to ground	f = 1 MHz; V _{CC} = 0 V	-	16	-	pF
V _F	forward voltage		-	0.7	-	V



Philips Semiconductors

PRTR5V0U2X

Ultra low capacitance double rail-to-rail ESD protection diode



Ultra low capacitance double rail-to-rail ESD protection diode

7. Application information

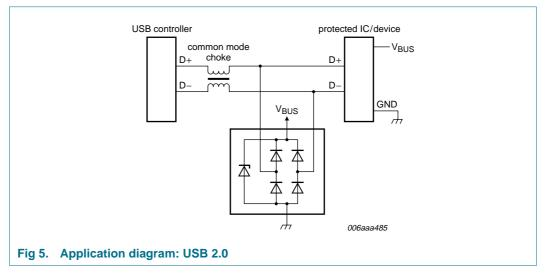
Handling data rates up to 480 Mbit/s, USB 2.0 interfaces require ESD protection devices with an extremely low line capacitance in order to avoid signal distortion.

With a capacitance of only 1 pF, the Philips PRTR5V0U2X offers IEC 61000-4-2, level 4 compliant ESD protection.

The PRTR5V0U2X integrates two ultra-low capacitance rail-to-rail ESD protection diodes and an additional ESD protection diode in a small 4 lead SOT143B package.

The additional ESD protection diode connected between ground and V_{CC} prevents charging of the supply.

To achieve the maximum ESD protection level, no additional external capacitors are required.



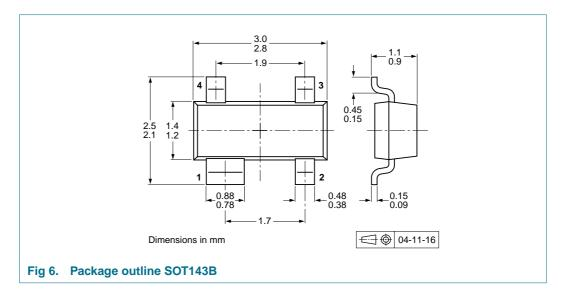
Circuit board layout and protection device placement

Circuit board layout is critical for the suppression of ESD, Electrical Fast Transient (EFT) and surge transients. The following guidelines are recommended:

- 1. Place the PRTR5V0U2X as close to the input terminal or connector as possible.
- 2. The path length between the PRTR5V0U2X and the protected line should be minimized.
- 3. Keep parallel signal paths to a minimum.
- 4. Avoid running protected conductors in parallel with unprotected conductors.
- 5. Minimize all printed-circuit board conductive loops including power and ground loops.
- 6. Minimize the length of the transient return path to ground.
- 7. Avoid using shared transient return paths to a common ground point.
- 8. Ground planes should be used whenever possible. For multilayer printed-circuit boards, use ground vias.

Ultra low capacitance double rail-to-rail ESD protection diode

8. Package outline



9. Packing information

Table 8: Packing methods

The indicated -xxx are the last three digits of the 12NC ordering code.[1]

Type number	Package	Description	Packing	quantity
			3000	10000
PRTR5V0U2X	SOT143B	4 mm pitch, 8 mm tape and reel	-215	-235

[1] For further information and the availability of packing methods, see <u>Section 15</u>.

Ultra low capacitance double rail-to-rail ESD protection diode

10. Revision history

Table 9: Revis	Revision history					
Document ID	Release date	Data sheet status	Change notice	Doc. number	Supersedes	
PRTR5V0U2X_1	20050922	Product data sheet	-	9397 750 15163	-	

Ultra low capacitance double rail-to-rail ESD protection diode

11. Data sheet status

Level	Data sheet status [1]	Product status [2] [3]	Definition
I	Objective data	Development	This data sheet contains data from the objective specification for product development. Philips Semiconductors reserves the right to change the specification in any manner without notice.
II	Preliminary data	Qualification	This data sheet contains data from the preliminary specification. Supplementary data will be published at a later date. Philips Semiconductors reserves the right to change the specification without notice, in order to improve the design and supply the best possible product.
111	Product data	Production	This data sheet contains data from the product specification. Philips Semiconductors reserves the right to make changes at any time in order to improve the design, manufacturing and supply. Relevant changes will be communicated via a Customer Product/Process Change Notification (CPCN).

[1] Please consult the most recently issued data sheet before initiating or completing a design.

[2] The product status of the device(s) described in this data sheet may have changed since this data sheet was published. The latest information is available on the Internet at URL http://www.semiconductors.philips.com.

[3] For data sheets describing multiple type numbers, the highest-level product status determines the data sheet status.

12. Definitions

Short-form specification — The data in a short-form specification is extracted from a full data sheet with the same type number and title. For detailed information see the relevant data sheet or data handbook.

Limiting values definition — Limiting values given are in accordance with the Absolute Maximum Rating System (IEC 60134). Stress above one or more of the limiting values may cause permanent damage to the device. These are stress ratings only and operation of the device at these or at any other conditions above those given in the Characteristics sections of the specification is not implied. Exposure to limiting values for extended periods may affect device reliability.

Application information — Applications that are described herein for any of these products are for illustrative purposes only. Philips Semiconductors make no representation or warranty that such applications will be suitable for the specified use without further testing or modification.

13. Disclaimers

Life support — These products are not designed for use in life support appliances, devices, or systems where malfunction of these products can reasonably be expected to result in personal injury. Philips Semiconductors

15. Contact information

customers using or selling these products for use in such applications do so at their own risk and agree to fully indemnify Philips Semiconductors for any damages resulting from such application.

Right to make changes — Philips Semiconductors reserves the right to make changes in the products - including circuits, standard cells, and/or software - described or contained herein in order to improve design and/or performance. When the product is in full production (status 'Production'), relevant changes will be communicated via a Customer Product/Process Change Notification (CPCN). Philips Semiconductors assumes no responsibility or liability for the use of any of these products, conveys no license or title under any patent, copyright, or mask work right to these products, and makes no representations or warranties that these products are free from patent, copyright, or mask work right infringement, unless otherwise specified.

14. Trademarks

Notice — All referenced brands, product names, service names and trademarks are the property of their respective owners.

For additional information, please visit: http://www.semiconductors.philips.com For sales office addresses, send an email to: sales.addresses@www.semiconductors.philips.com

9 of 10

Philips Semiconductors

PRTR5V0U2X

Ultra low capacitance double rail-to-rail ESD protection diode

16. Contents

1	Product profile
1.1	General description
1.2	Features
1.3	Applications 1
1.4	Quick reference data
2	Pinning information 2
3	Ordering information 2
4	Marking 2
5	Limiting values 3
6	Characteristics 4
7	Application information6
8	Package outline 7
9	Packing information
10	Revision history 8
11	Data sheet status 9
12	Definitions 9
13	Disclaimers 9
14	Trademarks9
15	Contact information 9



© Koninklijke Philips Electronics N.V. 2005

All rights are reserved. Reproduction in whole or in part is prohibited without the prior written consent of the copyright owner. The information presented in this document does not form part of any quotation or contract, is believed to be accurate and reliable and may be changed without notice. No liability will be accepted by the publisher for any consequence of its use. Publication thereof does not convey nor imply any license under patent- or other industrial or intellectual property rights.

Date of release: 22 September 2005 Document number: 9397 750 15163

Published in The Netherlands