

STF715 STN715

NPN low voltage transistors

Features

- Low voltage small devices for surface mounting
- High ruggedness

Applications

- Voltage regulation
- Relay driver
- Generic switch

Description

Both STF715 and STN715 are NPN transistors manufactured using planar technology. They are housed in surface mounting power packages.

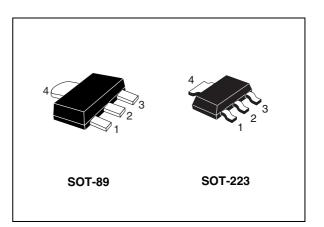


Figure 1. Internal schematic diagram

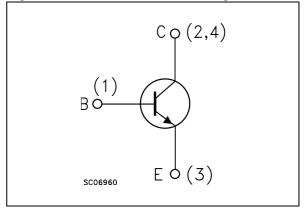


Table 1.	Device summary
----------	----------------

Order codes	Marking	Packages	Packaging
STF715	715	SOT-89	Tape and reel
STN715	N715	SOT-223	Tape and reel

Doc ID 8707 Rev 2

1 Electrical ratings

Table 2.	Absoluto movimum ratings
Table 2.	Absolute maximum ratings

Symbol	Parameter	Value	Unit
V _{CBO}	Collector-base voltage ($I_E = 0$)	140	V
V _{CEO}	Collector-emitter voltage (I _B = 0)	80	V
V_{EBO}	Emitter-base voltage (I _C = 0)	5	V
Ι _C	Collector current	1.5	А
I _{CM}	Collector peak current (t _P < 5 ms)	2	А
Ι _Β	Base current	0.3	A
I _{BM}	Base peak current (t _P < 5 ms)	0.6	А
P _{TOT}	Total dissipation at T_{amb} = 25 °C for STF715	1.4	W
	Total dissipation at T_{amb} = 25 °C for STN715	1.6	W
T _{STG} Storage temperature		-65 to 150	°C
Т _Ј	Max. operating junction temperature	150	°C

Table 3. Thermal data

Symbol	Parameter	SOT-89	SOT-223	Unit
R _{thJA} ⁽¹⁾	Thermal resistance junction-ambient max	89	78	°C/W

1. Device mounted on PCB area of 1 cm^2



2 Electrical characteristics

 $T_{case} = 25 \ ^{\circ}C$ unless otherwise specified.

Symbol	Parameter	Test con	ditions	Min.	Тур.	Max.	Unit
I _{CES}	Collector cut-off current $(V_{BE} = 0)$	V _{CE} = 140 V				500	μA
I _{CEO}	Collector cut-off current $(I_B = 0)$	V _{CE} = 80 V				1	mA
I _{EBO}	Emitter cut-off current (I _C = 0)	V _{EB} = 5 V				100	μA
V _{CEO(sus)}	Collector-emitter sustaining voltage $(I_B = 0)$	I _C = 10 mA		80			v
V _{CE(sat)} ⁽¹⁾	Collector-emitter saturation voltage	I _C = 100 mA I _C = 1 A	_			0.25 0.5	V V
V _{BE(sat)} ⁽¹⁾	Base-emitter saturation voltage	I _C = 100 mA I _C = 1 A	I _B = 10 mA I _B = 100 mA			1 1.1	V V
h _{FE} ⁽¹⁾	DC current gain	$I_{C} = 100 \ \mu A$ $I_{C} = 500 \ m A$ $I_{C} = 1 \ A$		140 80 40			
f _T	Transition frequency	l _C = 100 mA	$V_{CE} = 10 V$		50		MHz

Table 4. Electrical characteristics

1. Pulse test: pulse duration \leq 300 µs, duty cycle \leq 2 %



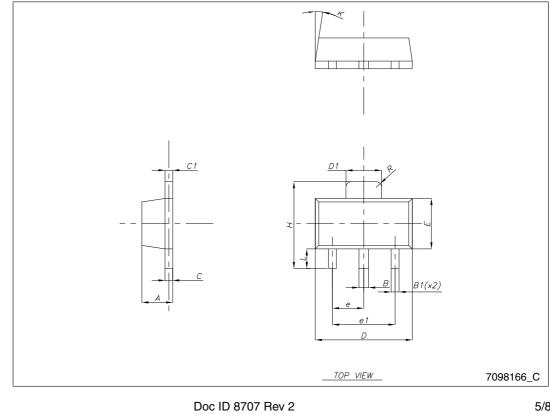
3 Package mechanical data

In order to meet environmental requirements, ST offers these devices in different grades of ECOPACK[®] packages, depending on their level of environmental compliance. ECOPACK[®] specifications, grade definitions and product status are available at: *www.st.com*. ECOPACK[®] is an ST trademark.



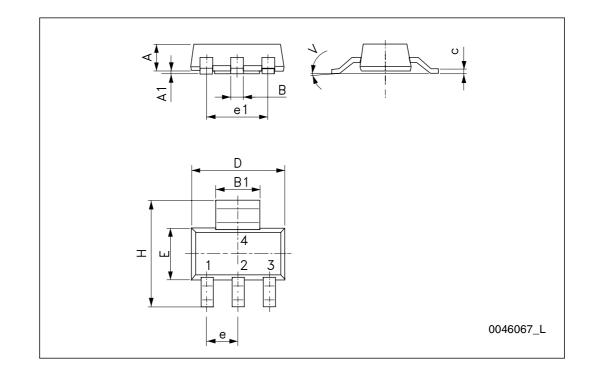
57

	SOT-89 mechanical data		
		mm	
Dim.	Min.	Тур.	Max.
А	1.40		1.60
В	0.44		0.56
B1	0.36		0.48
С	0.35		0.44
C1	0.35		0.44
D	4.40		4.60
D1	1.62		1.83
E	2.29		2.60
е	1.42		1.57
e1	2.92		3.07
Н	3.94		4.25
К	1 °		8°
L	0.89		1.20
R		0.25	



5/8

	SOT-223 mechanical data				
DIM.		mm.			
Diwi.	min.	typ	max.		
А			1.80		
A1	0.02		0.1		
В	0.60	0.70	0.85		
B1	2.90	3.00	3.15		
С	0.24	0.26	0.35		
D	6.30	6.50	6.70		
е		2.30			
e1		4.60			
Е	3.30	3.50	3.70		
Н	6.70	7.00	7.30		
V			10 ^o		





Doc ID 8707 Rev 2

4 Document revision history

Table 5.Document revision history

Date	Revision	Changes
21-Jun-2004	1	Initial release
08-Feb-2010	2	Updated package mechanical data



Please Read Carefully:

Information in this document is provided solely in connection with ST products. STMicroelectronics NV and its subsidiaries ("ST") reserve the right to make changes, corrections, modifications or improvements, to this document, and the products and services described herein at any time, without notice.

All ST products are sold pursuant to ST's terms and conditions of sale.

Purchasers are solely responsible for the choice, selection and use of the ST products and services described herein, and ST assumes no liability whatsoever relating to the choice, selection or use of the ST products and services described herein.

No license, express or implied, by estoppel or otherwise, to any intellectual property rights is granted under this document. If any part of this document refers to any third party products or services it shall not be deemed a license grant by ST for the use of such third party products or services, or any intellectual property contained therein or considered as a warranty covering the use in any manner whatsoever of such third party products or services or any intellectual property contained therein.

UNLESS OTHERWISE SET FORTH IN ST'S TERMS AND CONDITIONS OF SALE ST DISCLAIMS ANY EXPRESS OR IMPLIED WARRANTY WITH RESPECT TO THE USE AND/OR SALE OF ST PRODUCTS INCLUDING WITHOUT LIMITATION IMPLIED WARRANTIES OF MERCHANTABILITY, FITNESS FOR A PARTICULAR PURPOSE (AND THEIR EQUIVALENTS UNDER THE LAWS OF ANY JURISDICTION), OR INFRINGEMENT OF ANY PATENT, COPYRIGHT OR OTHER INTELLECTUAL PROPERTY RIGHT.

UNLESS EXPRESSLY APPROVED IN WRITING BY AN AUTHORIZED ST REPRESENTATIVE, ST PRODUCTS ARE NOT RECOMMENDED, AUTHORIZED OR WARRANTED FOR USE IN MILITARY, AIR CRAFT, SPACE, LIFE SAVING, OR LIFE SUSTAINING APPLICATIONS, NOR IN PRODUCTS OR SYSTEMS WHERE FAILURE OR MALFUNCTION MAY RESULT IN PERSONAL INJURY, DEATH, OR SEVERE PROPERTY OR ENVIRONMENTAL DAMAGE. ST PRODUCTS WHICH ARE NOT SPECIFIED AS "AUTOMOTIVE GRADE" MAY ONLY BE USED IN AUTOMOTIVE APPLICATIONS AT USER'S OWN RISK.

Resale of ST products with provisions different from the statements and/or technical features set forth in this document shall immediately void any warranty granted by ST for the ST product or service described herein and shall not create or extend in any manner whatsoever, any liability of ST.

ST and the ST logo are trademarks or registered trademarks of ST in various countries.

Information in this document supersedes and replaces all information previously supplied.

The ST logo is a registered trademark of STMicroelectronics. All other names are the property of their respective owners.

© 2010 STMicroelectronics - All rights reserved

STMicroelectronics group of companies

Australia - Belgium - Brazil - Canada - China - Czech Republic - Finland - France - Germany - Hong Kong - India - Israel - Italy - Japan -Malaysia - Malta - Morocco - Philippines - Singapore - Spain - Sweden - Switzerland - United Kingdom - United States of America

www.st.com

Doc ID 8707 Rev 2

