450 WATT MULTI-LINE TVS ARRAY



DESCRIPTION

The PSMDAxxC-8 Series are monolithic transient voltage suppressor arrays that provide board level protection for standard TTL and MOS bus line applications against the damaging effects of ESD, tertiary lightning and switching transients.

The PSMDAxxC-8 Series has a peak pulse power rating of 450 Watts for an $8/20\mu s$ waveshape. This series meets the IEC 61000-4-2, IEC 61000-4-4 and IEC 61000-4-5 requirements.

FEATURES

- Compatible with IEC 61000-4-2 (ESD): Air 15kV, Contact 8kV
- Compatible with IEC 61000-4-4 (EFT): 40A 5/50ns
- Compatible with IEC 61000-4-5 (Surge): 12A, 8/20μs Level 1(Line-Gnd) & Level 2(Line-Line)
- 450 Watts Peak Pulse Power per Line (tp = 8/20µs)
- ESD Protection > 25 kilovolts
- Bidirectional Configuration
- Available in Voltages Ranging from 5V to 24V
- · Protects up to Eight Lines
- Monolithic Design
- · RoHS Compliant
- REACH Compliant

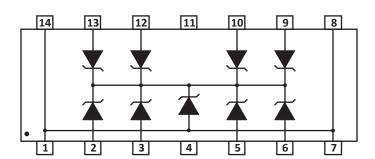
MECHANICAL CHARACTERISTICS

- Molded JEDEC SO-14 Package
- Approximate Weight: 0.15 grams
- Lead-Free Pure-Tin Plating (Annealed)
- Solder Reflow Temperature:
 - Pure-Tin Sn, 100: 260-270°C
- 16mm Tape and Reel Per EIA Standard 481
- Flammability Rating UL 94V-0

APPLICATIONS

- Multiple I/O Port Protection
- Board Level Interface Connection
- RS-232, RS-422 & RS-423
- Portable Electronics

PIN CONFIGURATION



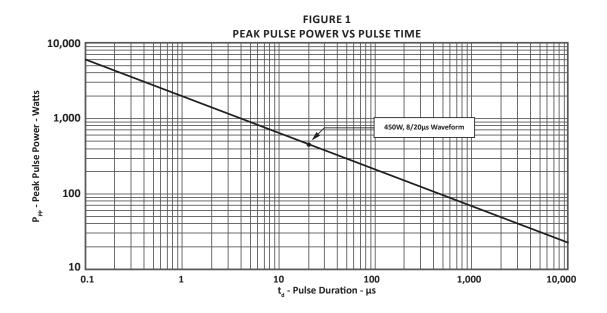
TYPICAL DEVICE CHARACTERISTICS

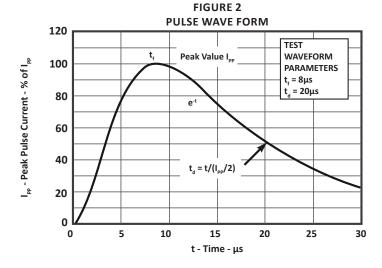
MAXIMUM RATINGS @ 25°C Unless Otherwise Specified								
PARAMETER SYMBOL VALUE								
Operating Temperature	T _L	-55 to 150	°C					
Storage Temperature	T _{stg}	-55 to 150	°C					
Peak Pulse Power (tp = 8/20μs) - See Figure 1	P _{PP}	450	Watts					

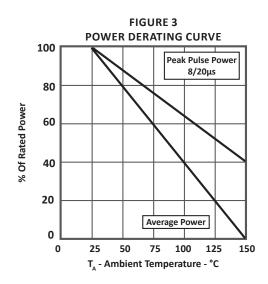
ELECTRICAL CHARACTERISTICS PER LINE @ 25°C Unless Otherwise Specified									
PART NUMBER	DEVICE MARKING	RATED STAND-OFF VOLTAGE	MINIMUM BREAKDOWN VOLTAGE	MAXIMUM CLAMPING VOLTAGE (Fig. 2)	MAXIMUM CLAMPING VOLTAGE (Fig. 2)	MAXIMUM LEAKAGE CURRENT	MAXIMUM CAPACITANCE PER LINE		
		.,	@1mA	@I _p = 1A	@ 0/20	@v _{wm}	@0V, 1MHz		
		V _{wm} VOLTS	V _(BR) VOLTS	V _c VOLTS	@ 8/20μs V _c @ I _{թթ}	ι _D μΑ	pF		
PSMDA05C-8	SEB	5.0	6.0	9.8	15.4V @ 30.0A	100	350		
PSMDA12C-8	SED	12.0	13.4	19.0	26.4V @ 17.0A	1	150		
PSMDA15C-8	SEF	15.0	16.7	24.0	32.4V @ 14.0A	1	120		
PSMDA24C-8	SEH	24.0	26.7	40.0	45.0V @ 10.0A	1	100		

05084.R7 10/12 Page 2 <u>www.protekdevices.com</u>

TYPICAL DEVICE CHARACTERISTICS









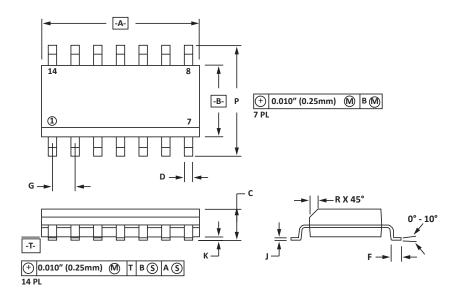


SO-14 PACKAGE INFORMATION

OUTLINE DIMENSIONS								
DIM	MILLIN	1ETERS	INCHES					
DIIVI	MIN	MAX	MIN	MAX				
А	8.55	8.75	0.337	0.344				
В	3.80	4.00	0.150	0.157				
С	1.35	1.75	0.054	0.068				
D	0.35	0.49	0.014	0.019				
F	0.40	1.25	0.016	0.049				
G	1.27	BSC	0.05	BSC				
J	0.18	0.25	0.007	0.009				
К	0.10	0.25	0.004	0.008				
Р	5.80	6.20	0.229	0.244				
R	0.25 0.50		0.010	0.019				

NOTES

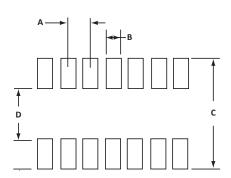
- 1. -T- = Seating plane and datum surface.
- 2. Dimensions "A" and "B" are datum.
- 3. Dimensions "A" and "B" do not include mold protrusion.
- 4. Maximum mold protrusion is 0.015" (0.380mm) per side.
- 5. Dimensioning and tolerances per ANSI Y14.5M, 1982.
- 6. Dimensions are exclusive of mold flash and metal burrs.



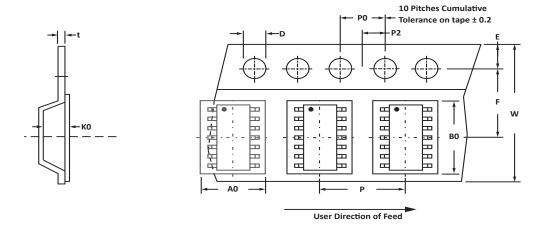
PAD LAYOUT DIMENSIONS								
DIM	MILLIN	IETERS	INCHES					
	MIN	MAX	MIN	MAX				
Α	1.14	1.40	0.045	0.055				
В	0.64	0.89	0.025	0.035				
С	6.22	-	0.245	-				
D	3.94	4.17	0.155	0.165				
E	1.02	1.27	0.040	0.050				

NOTES

1. Controlling dimension: inches.



TAPE AND REEL



SPECIFICATIONS												
REEL DIA.	TAPE WIDTH	A0	В0	ко	D	E	F	w	P0	P2	Р	tmax
178mm (7")	16mm	6.50 ± 0.10	9.5 ± 0.10	2.10 ± 0.10	1.50 ± 0.10	1.75 ± 0.10	3.50 ± 0.05	16.00 ± 0.30	4.00 ± 0.12	2.00 ± 0.10	4.00 ± 0.10	0.25

NOTES

- 1. Dimensions are in millimeters.
- 2. Surface mount product is taped and reeled in accordance with EIA-481.
- 3. Suffix T7 = 7" Reel 1,000 pieces per 16mm tape.
- 4. Suffix T13 = 13" Reel 2,500 pieces per 16mm tape.
- 5. Bulk product shipped in tubes of 55 pieces per tube.
- 6. Marking on Part marking code(see page 2), date code, logo and pin one defined by dot on top of package.

Package outline per document number 06006.R3 10/09

ORDERING INFORMATION								
BASE PART NUMBER (xx = Voltage)	LEADFREE SUFFIX TAPE SUFFIX QTY/REEL REEL SIZE TUBE C							
PSMDAxxC-8	-LF	-T7	1,000	7"	55			
PSMDAxxC-8 -LF -T13 2,500 13" 55								
This device is only available in a Lead-Free configuration.								

05084.R7 10/12 Page 5 <u>www.protekdevices.com</u>

COMPANY INFORMATION

COMPANY PROFILE

In business more than 20 years, ProTek Devices™ is a privately-held company located in Tempe, Arizona, that offers a product line of transient voltage suppressors (TVS); avalanche breakdown diodes; steering diode TVS arrays and other surge suppressor component products. These TVS devices protect electronic systems from the effects of lightning, electrostatic discharge (ESD), nuclear electromagnetic pulses (NEMP), inductive switching and EMI / RFI. ProTek Devices also offers high performance interface and linear products that include analog switches; multiplexers; LED drivers; audio control ICs; RF and related high frequency products. The analog devices work in a host of consumer; industrial; automotive and other applications.

CONTACT US

Corporate Headquarters

2929 South Fair Lane Tempe, Arizona 85282 USA

By Telephone

General: 602-431-8101

Sales: & Marketing: 602-414-5109 Customer Service: 602-414-5114

Product Technical Support: 602-414-5107

By Fax

General: 602-431-2288

By E-mail:

Sales: sales@protekdevices.com

Customer Service: service@protekdevices.com Technical Support: support@protekdevices.com

ProTek Devices (Asia Pacific) Pte. Ltd.

8 Ubi Road 2, #06-19

Zervex

Singapore - 408538 Tel: +65-67488312 Fax: +65-67488313

Web

www.protekdevices.com

COPYRIGHT © ProTek Devices 2007 - This literature is subject to all applicable copyright laws and is not for resale in any manner.

SPECIFICATIONS: ProTek reserves the right to change the electrical and or mechanical characteristics described herein without notice

DESIGN CHANGES: ProTek reserves the right to discontinue product lines without notice and that the final judgement concerning selection and specifications is the buyer's and that in furnishing engineering and technical assistance. ProTek assumes no responsibility with respect to the selection or specifications of such products. ProTek makes no warranty, representation or guarantee regarding the suitability of its products for any particular purpose, nor does ProTek assume any liability arising out of the application or use of any product or circuit and specifically disclaims any and all liability without limitation special, consequential or incidental damages.

LIFE SUPPORT POLICY: ProTek Devices products are not authorized for use in life support systems without written consent from the factory