

## **SPECIFICATION**

### **PATENT PENDING**

Part No. : **FXP.840.07.0055B** 

Product Name : FXP.840 Freedom Series

Super Small Monopole

Dual-band 2.4 GHz /5 GHz Antenna

Features : Flexible and Tiny - Ultra Low Profile 14mm\*5mm\*0.1mm

2dBi Peak Gain

Adheres directly inside of product plastic or glass housing Form factor and cable routing convenient for integration

IPEX MHF1 Connector (U.FL compatible) 55mm Ø 0.81mm mini-coaxial cable Customizable cable and connector

**RoHS Compliant** 







### 1. Introduction

The patent pending FXP.840 is a super small monopole ultra-low profile antenna for 2.4/5 GHz bands that includes Bluetooth and Wi-Fi dual-band application. The FXP.840 has a peak gain of 2.5dBi at 2.4GHz and efficiencies of 40%, and 2.5dBi gain and 53% efficiency at 5.8GHz.

This Taoglas patent pending antenna is unique in the market because it is made from polyflexible material, has a tiny form factor (14mm\*5.0mm\*0.1mm) and has double-sided 3M tape for easy "peel and stick" mounting.

The cable routes conveniently directly out of the bottom of the antenna, reducing the volume the antenna takes up in the device to an absolute minimum compared to other designs. The FXP.840 is the ideal all-round antenna solution for fitting into narrow spaces and still maintaining high performance, for example on the inside top or adjacent side applied directly to the plastic housing of LCD monitors, tablets, smartphones.

The cable and connector are customizable according to customer requirements.



# 2. Specification

<u>ELECTRICAL</u>			
Antenna	FXP.840		
Standard	2400 MHz	5800 MHz	
Operation Frequency (MHz)	2410-2490 MHz	4900~5800 MHz	
Polarization	Linear	Linear	
Impedance	50 Ohms	50 Ohms	
Max VSWR	2:1	2.5:1	
Max Return Loss (dB)	-10	-7.0	
Peak Gain (dBi)	2.0	2.5	
Efficiency (%)	40	53	
Average Gain (dB)	-3.9	-2.8	
Radiation Properties	Omni	Omni	
Max Input Power	2W max	2W max	

<sup>\*</sup> The FXP840 antenna performance was measured on a 30x30mm 2mm thickness ABS plastic.


MECHANICAL		
Dimensions (mm)	14 x 5.0 x 0.1	
Required Space (mm)	14 x 5.0 x 0.1	
Material	Polymer	
Connector	IPEX MHF1	

ENVIRONMENTAL		
Operation Temperature	-40°C to 85°C	
Storage Temperature	-40°C to 85°C	
Relative Humidity	40% to 95%	
RoHs Compliant	Yes	



## 3. Antenna Characteristics

### 3.1 Test set-up



**Figure 1.** Impedance measurements (left side) and peak gain, efficiency and radiation pattern measurements (right side).

#### 3.2 Return Loss

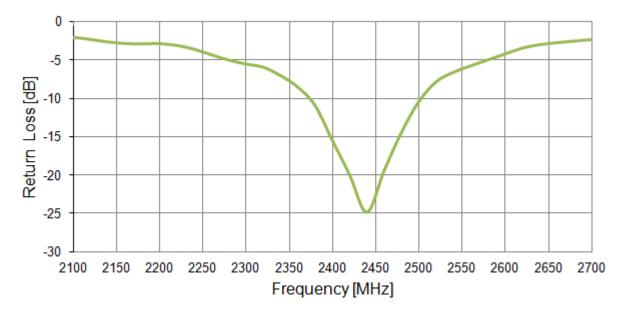


Figure 2. Return loss of the FXP840 antenna from 2100 MHz to 2700 MHz.



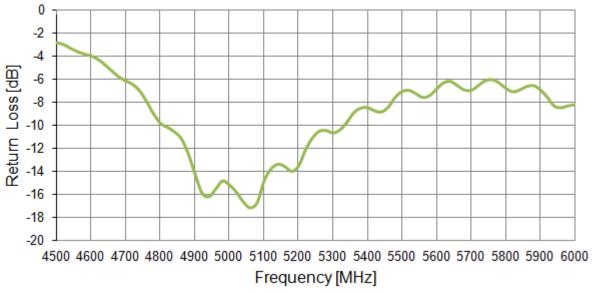


Figure 3. Return loss of the FXP840 antenna from 4500 MHz to 6000 MHz.

#### **3.3 VSWR**

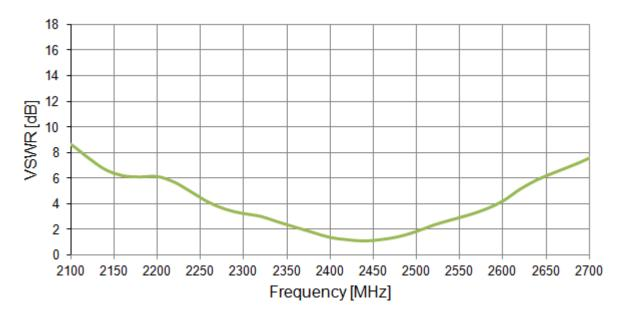


Figure 4. VSWR of the FXP840 antenna from 2100 MHz to 2700 MHz.



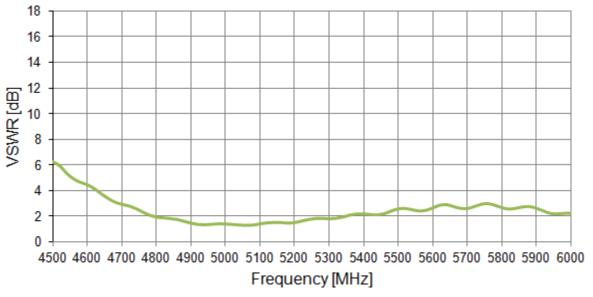


Figure 5. VSWR of the FXP840 antenna from 4500 MHz to 6000 MHz

## 3.4 Efficiency

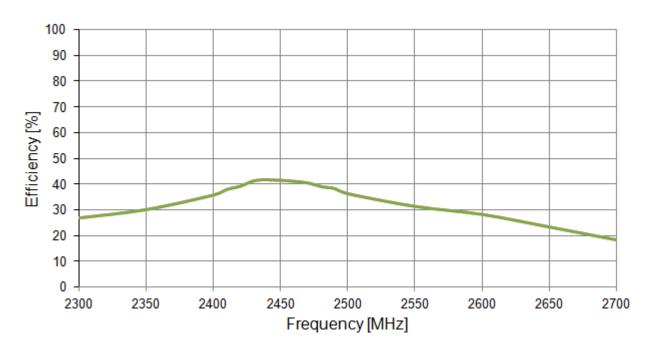


Figure 6. Efficiency of the FXP840 antenna from 2300 MHz to 2700 MHz.



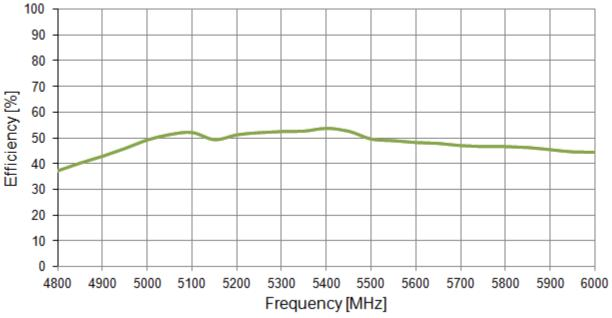


Figure 7. Efficiency of the FXP840 antenna from 4800 MHz to 6000 MHz.

### 3.5 Peak Gain

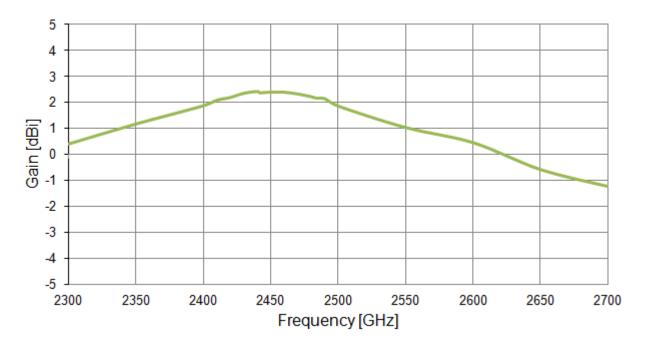


Figure 8 Peak Gain of the FXP840 antenna from 2300 MHz to 2700 MHz.



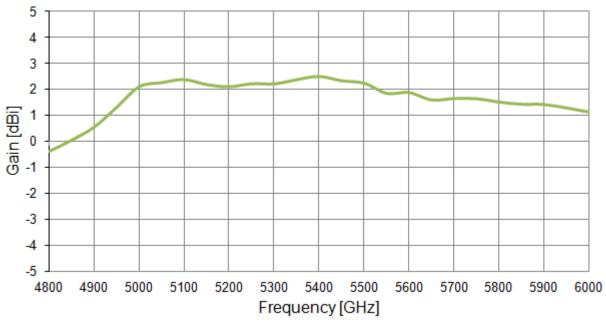


Figure 9. Peak Gain of the FXP840 antenna from 4800 MHz to 6000 MHz.

## 3.6 Average Gain

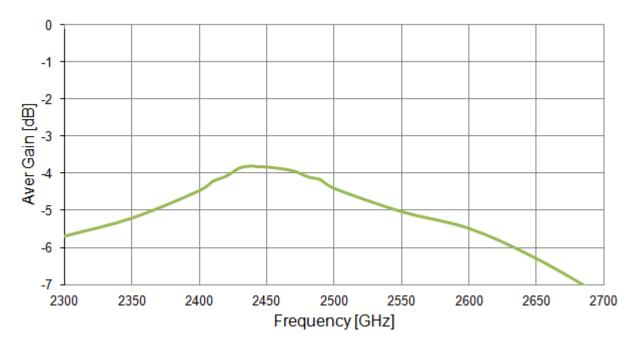


Figure 10. Average Gain of the FXP840 antenna from 2300 MHz to 2700 MHz.



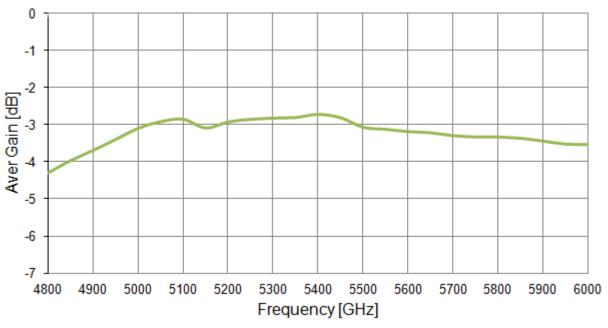


Figure 11 Average Gain of the FXP840 antenna from 4800 MHz to 6000 MHz.

### 3.7 3D radiation patterns

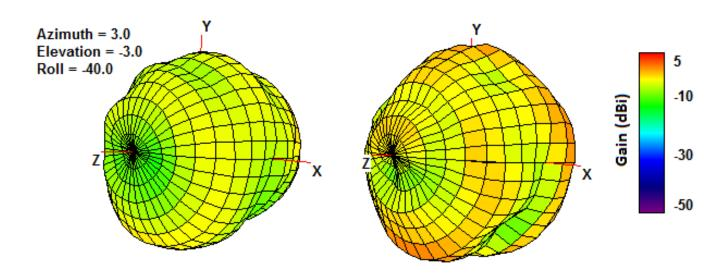
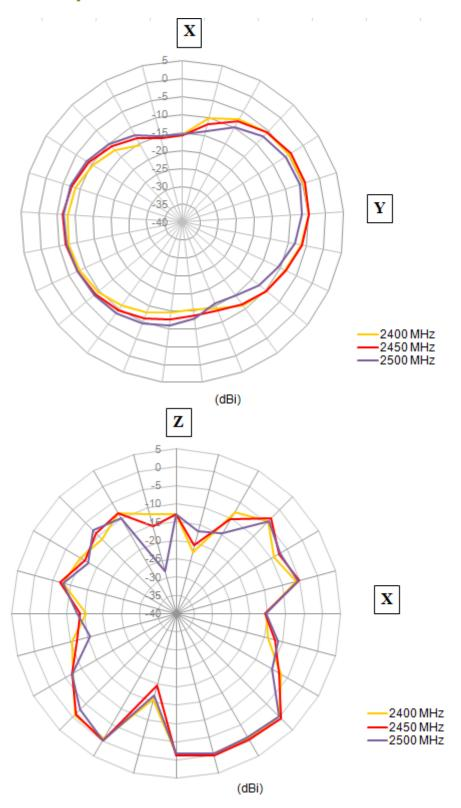


Figure 12. 3D Radiation Pattern at 2450 MHz (left side), Radiation Pattern at 5000 MHz (right side) of the FXP840 Antenna.



## 3.8 2D radiation patterns





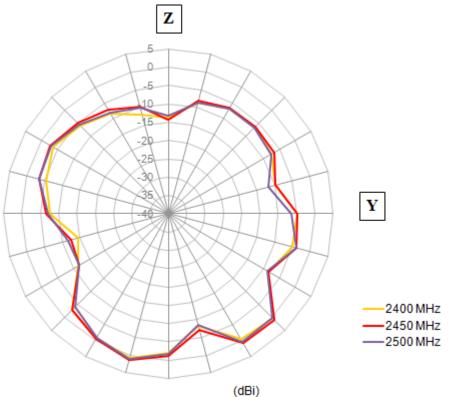
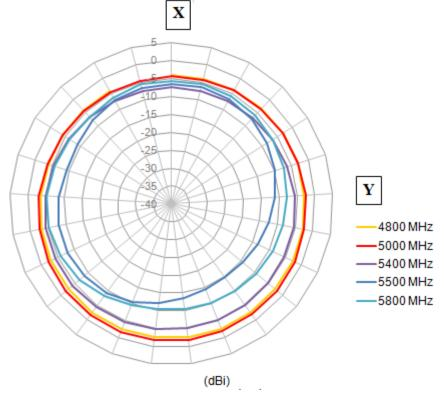


Figure 13. 2D Radiation Pattern at 2400MHz band





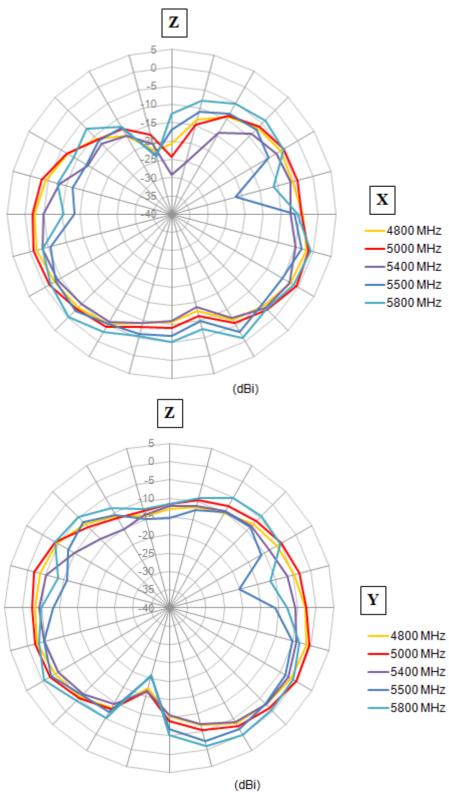
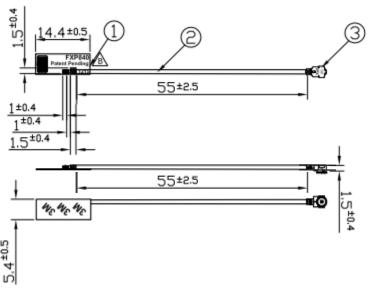


Figure 14. 2D Radiation Pattern at 5800MHz band



## 4. Antenna Drawing



	Name
1	FXP840 FPCB
(0)	0.81 Coaxial Cable
3	IPEX MHF1

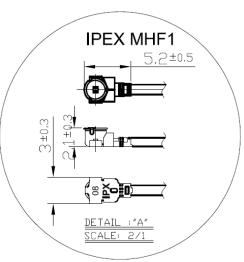


Figure 15. Antenna drawing



## 5. Packaging

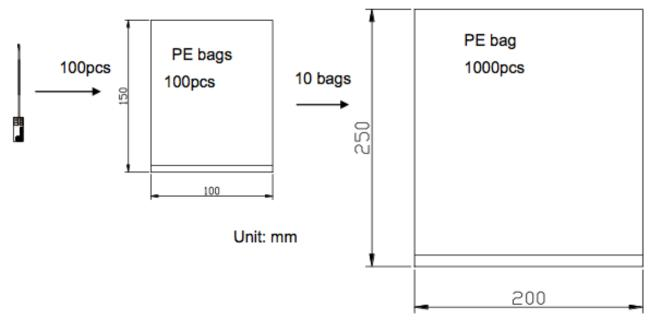


Figure 16. Package of the FXP840 Antenna.

langlas reserves all rights to this document and the information contained herein. Reproduction, use or disclosure to third parties without express permission is strictly prohibited. Copyright © 2012, Tanglas Ltd.