

TL7700A Series

SUPPLY VOLTAGE SUPERVISORS

- POWER-ON RESET GENERATOR
- AUTOMATIC RESET GENERATION AFTER VOLTAGE DROP
- WIDE SUPPLY VOLTAGE RANGE ... 3V TO 18V
- PRECISION VOLTAGE SENSOR
- TEMPERATURE-COMPENSATED VOLTAGE REFERENCE
- TRUE AND COMPLEMENT RESET OUTPUTS
- EXTERNALLY ADJUSTABLE PULSE WIDTH




The TL7700A series are monolithic supply voltage supervisor IC's specifically designed for use as reset controllers in microcomputer and microprocessor systems. During power-up the device tests the supply voltage and keeps the RESET and RESET outputs active (high and low, respectively) as long as the supply voltage has not reached its nominal voltage value. Taking RESIN low has the same effect. To ensure that the microcomputer system has reset, the TL7700A then initiates an internal time count that delays the return of the reset outputs to their inactive states. Since the time delay for most microcomputers and microprocessors is in the order of several machine cycles, the device internal time delay is determined by an external capacitor connected to the C_T input (pin 3).

 $t_{po} = 1.3 \times 10^4 \times C_T$

Where : C_T is in farads (F) and t_{po} in seconds (s). In addition, when the supply voltage drops below the nominal value, the outputs will be active until the supply voltage returns to the nominal value. An external capacitor (typically 0.1 μ F) must be connected to the REF output (pin 1) to reduce the influence of fast transients in the supply voltage.

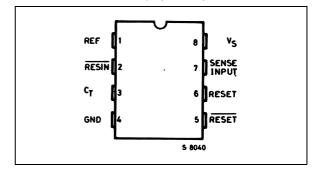
The TL7700Al series is characterized for operation from -25°C to 85°C ; the TL7700AC series is characterized from 0°C to 70°C .



ORDERING NUMBERS

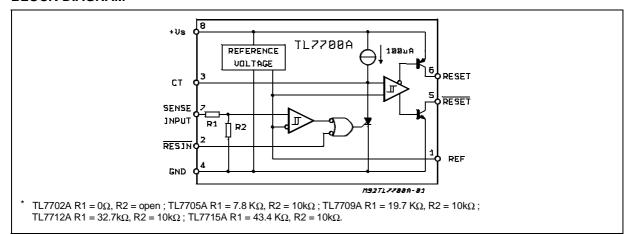
Temperature Range	Minidip	S08	
0 to 70°C	TL77XXACP	TL77XXACD	
-25 to 85°C	TL77XXAIP	TL77XXAID	

PIN CONNECTION (top view)



July 2000 1/7

BLOCK DIAGRAM



ABSOLUTE MAXIMUM RATINGS

Symbol	Para	ameter	Value	Unit
Vs	Supply Voltage, V _{CC} - (see note	1)	20	V
Vi	Input Voltage Range at RESIN		-0.3 to 20	V
Vi	Input Voltage at SENSE :	TL7702A (see note 2) TL7705A	-0.3 to 6 -0.3 to 10	V
I _{OH}	High-level Output Current at RES	SET	-30	mA
I _{OL}	Low-level Output Current at RES	ET	30	mA
T _{amb}	Operating Free-air Temperature	Range : TL77XXAI TL77XXAC	-25 to 85 0 to 70	°C
T _{stg}	Storage Temperature Range		-65 to 150	°C

Notes: 1. All voltage values are with respect to the network ground terminal

2. For the TL7700A, the voltage applied to the SENSE terminal must never exceed $V_{\text{s.}}$

THERMAL DATA

Symbol	Parameter		Value	Unit
R _{th j-amb}	Thermal Resistance Junction-ambient	Max.	120	°C/W

RECOMMENDED OPERATING CONDITIONS

Symbol	Parameter	Min.	Max.	Unit
Vs	Supply Voltage	3.6	18	V
V _{IH}	High-level Input Voltage at RESIN	2		V
V _{IL}	Low-level Input Voltage at RESIN		0.6	V
Vi	Voltage at Sense Input TL7702A TL7705A	0	See note 3 10	V
I _{OH}	High-level Output Current at RESET		-16	mA
I _{OL}	Low-level Output Current at RESET		16	mA
T _{amb}	Operating Free-air Temperature Range TL77-AI TL77-AC	-25 0	85 70	ပ

 $\textbf{Note:} \hspace{0.3in} \textbf{3.} \hspace{0.3in} \text{For proper operation of the TL7702A, the voltage applied to the SENSE terminal should not exceed V_s - 1V or 6V, which ever is less.}$

47/

ELECTRICAL CHARACTERISTICS these specifications unless otherwise specified, apply for : $T_{amb} = -25 \text{ to } 85^{\circ}\text{C} \text{ (TLXXAI)}, T_{amb} = 0 \text{ to } 70^{\circ}\text{C} \text{ (TL77XXAC)}$

Symbol	Parameter		Test Conditions (1)	Min.	Тур.	Max.	Unit
V _{OH}	High-level Output Voltage at RESET	I _{OH} = -16mA	V _s - 1.5			V	
V _{OL}	Low-Level Output Voltage at RESET		I _{OL} = 16mA		0.4		V
V_{ref}	Reference Voltage		$T_{amb} = 25^{\circ}C$	2.48	2.53	2.58	V
V _T	Threshold Voltage at SENSE Input	TL7702A TL7705A	$V_s = 3.6V \text{ to } 18V$ $T_{amb} = 25^{\circ}C$	2.48 4.5	2.53 4.55	2.58 4.6	V
V _T	Threshold Voltage at SENSE Inpu	TL7702A TL7705A	$V_s = 3.6V \text{ to } 18V$	2.45 4.45	2.53 4.55	2.58 4.6	V
V _{T+} , V _{T-}	Hysteresis (2) at SENSE Input	TL7702A TL7705A	$V_s = 3.6V \text{ to } 18V$ $T_{amb} = 25^{\circ}C$		10 15		mV
lı	Input Current at RESIN Input		$V_i = 2.4V$ to V_S $V_i = 0.4V$		20 -100		μΑ
II	Input Current at SENSE Input	TL7702A	$V_{ref} < V_i < V_s - 1.5V$		0.5	2	μΑ
Іон	High-level Output Current at RESET		V _O = 18V		50		μΑ
l _{OL}	Low-level Output Current at RESET		$V_O = 0V$		-50		μΑ
Is	Supply Current		All Inputs and out. open		1.8	3.3	mA

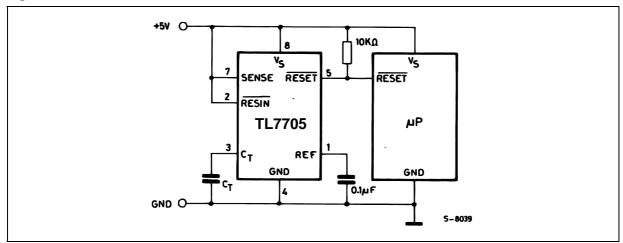
SWITCHING CHARACTERISTICS

Symbol	Parameter	Test Conditions	Min.	Тур.	Max.	Unit
t _{pi}	Pulse Width at SENSE Input	$V_{ih} = V_{ityp} + 0.04 \times V_i$ $V_{iL} = V_{ityp} - 0.04 \times V_i$	0.9			μs
t _{pi}	Pulse Width at RESIN Input		0.4			μs
t _{po}	Pulse Width at Output	$C_T = 0.1 \mu F$	0.65	1.3	2.6	ms
t _{pdHL}	Propagation Delay Time from RESIN to RESET	$C_L = 100 pF, V_S = 5V, R_L = 4.7 k\Omega$			1	μs
t _{r/f}	Rise/Falltime at RESET and RESET	$C_1 = 10pF, V_s = 5V, R_1 = 4.7k\Omega$			1	μS

Notes: 1. All characteristics are measured with C = 0.1μF from Pin 1 to GND, and with C = 0.1μF from Pin 3 to GND.
 2. Hysteresis is the difference between the positive going input threshold voltage. V_{T+}, and the negative going input threshold voltage, V_{T-}.


4/7

Figure 1 : Reset Controller for μP

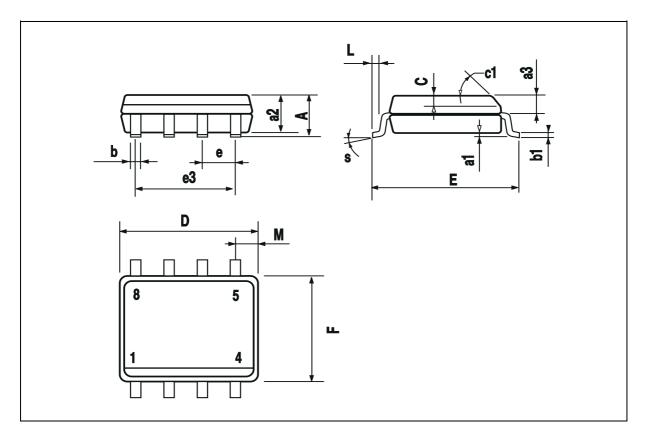


DIM.	mm				inch	
Diw.	MIN.	TYP.	MAX.	MIN.	TYP.	MAX.
Α			1.75			0.069
a1	0.1		0.25	0.004		0.010
a2			1.65			0.065
аЗ	0.65		0.85	0.026		0.033
b	0.35		0.48	0.014		0.019
b1	0.19		0.25	0.007		0.010
С	0.25		0.5	0.010		0.020
c1			45° ((typ.)		
D (1)	4.8		5.0	0.189		0.197
Е	5.8		6.2	0.228		0.244
е		1.27			0.050	
еЗ		3.81			0.150	
F (1)	3.8		4.0	0.15		0.157
L	0.4		1.27	0.016		0.050
М			0.6			0.024
S	8° (max.)					

OUTLINE AND MECHANICAL DATA




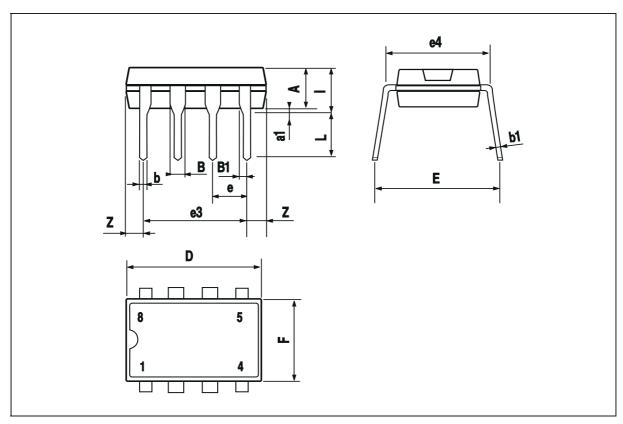
⁽¹⁾ D and F do not include mold flash or protrusions. Mold flash or potrusions shall not exceed 0.15mm (.006inch).



DIM.	mm			inch		
	MIN.	TYP.	MAX.	MIN.	TYP.	MAX.
Α		3.32			0.131	
a1	0.51			0.020		
В	1.15		1.65	0.045		0.065
b	0.356		0.55	0.014		0.022
b1	0.204		0.304	0.008		0.012
D			10.92			0.430
Е	7.95		9.75	0.313		0.384
е		2.54			0.100	
e3		7.62			0.300	
e4		7.62			0.300	
F			6.6			0.260
I			5.08			0.200
L	3.18		3.81	0.125		0.150
Z			1.52			0.060

OUTLINE AND MECHANICAL DATA





6/7

Information furnished is believed to be accurate and reliable. However, STMicroelectronics assumes no responsibility for the consequences of use of such information nor for any infringement of patents or other rights of third parties which may result from its use. No license is granted by implication or otherwise under any patent or patent rights of STMicroelectronics. Specification mentioned in this publication are subject to change without notice. This publication supersedes and replaces all information previously supplied. STMicroelectronics products are not authorized for use as critical components in life support devices or systems without express written approval of STMicroelectronics.

The ST logo is a registered trademark of STMicroelectronics
© 2000 STMicroelectronics – Printed in Italy – All Rights Reserved
STMicroelectronics GROUP OF COMPANIES

Australia - Brazil - China - Finland - France - Germany - Hong Kong - India - Italy - Japan - Malaysia - Malta - Morocco - Singapore - Spain - Sweden - Switzerland - United Kingdom - U.S.A.

http://www.st.com



Products





Part Number Search

SEARCH

Search For Part #:

TL7705AID1013TRA

Example: <u>*74*00*</u>

About ST

Matching Documents: 1 - 1 of 1

Product Generic Part Number(s) Orderable Part Number(s) Status Page/ Description **Datasheet**

TL7705 TL7705AID1013TRA Active

Buy

News & Events

SUPPLY VOLTAGE SUPERVISORS

Power Management|Microprocessor Supervisors and Reset ICs | Microprocessor Supervisors

Search time: 0.073s



Products



Applications Support Buy

Part Number Search

SEARCH

News & Events

Search For Part #:

TL7705ACP/A

Example: <u>*74*00*</u>

About ST

Matching Documents: 1 - 1 of 1

Product Generic Part Number(s) Orderable Part Number(s) Status Page/ Description **Datasheet**

TL7705 TL7705ACP/A Active SUPPLY VOLTAGE SUPERVISORS

Power Management|Microprocessor Supervisors and Reset ICs | Microprocessor Supervisors

Search time: 0.074s



Products





Part Number Search

SEARCH

Search For Part #:

TL7705AID1013TRA

Example: <u>*74*00*</u>

About ST

Matching Documents: 1 - 1 of 1

Product Generic Part Number(s) Orderable Part Number(s) Status Page/ Description **Datasheet**

TL7705 TL7705AID1013TRA Active

Buy

News & Events

SUPPLY VOLTAGE SUPERVISORS

Power Management|Microprocessor Supervisors and Reset ICs | Microprocessor Supervisors

Search time: 0.073s







Part Number Search

Search For Part #:

TL7705ACD1/A

About ST

Example: <u>*74*00*</u>

Matching Documents: 1 - 1 of 1

Generic Part Number(s) Orderable Part Number(s) Status Page/ Datasheet Part Number(s) Status Page/ Datasheet

TL7705 TL7705ACD1/A Active TL7705ACD1/A SUPPLY VOLTAGE

SUPPLY VOLTAGE SUPERVISORS

Power Management | Microprocessor Supervisors and Reset ICs | Microprocessor Supervisors

Search time: 0.073s



Products

Applications





Buy

News & Events

Part Number Search

Search For Part #:

TL7705AID1/A

Example: <u>*74*00*</u>

About ST

Matching Documents: 1 - 1 of 1

Generic Part Number(s) Orderable Part Number(s) Status Page/ Datasheet Part Number(s) Status Page/ Datasheet

Support

TL7705 TL7705AID1/A Active

E

SUPPLY VOLTAGE SUPERVISORS

Power Management|Microprocessor Supervisors and Reset ICs|Microprocessor Supervisors

Search time: 0.075s

