## WHITE-RODGERS DC PRODUCTS

## **Type 120**

## solenoid

#### **FEATURES**

- Water resistant
- · Capable of handling low and high current requirements
- Versatile mounting and termination

#### **ENGINEERING DATA**

#### Contacts

- Pole form–SPNO
- Material-silver alloy or copper
- Termination– $\frac{5}{16}$ "-24 UNF-2A thread or
  - 1/4"-20 UNC-2A thread

RATINGS					
Volts DC	Cont.	Inrush	Elec. Life	<b>Contact Material</b>	
12 VDC	80A	400 A	10,000	Copper	
12 VDC	100 A	400 A	50,000	Silver Alloy	
36 VDC	100 A	400 A	25,000	Silver Alloy	

Consult factory for additional ratings.

#### Coils

- Voltage-6 VDC through 48 VDC
- Termination-#8-32 UNC-2A, #10-32 UNF-2A thread or <sup>1</sup>/<sub>4</sub>" quick-connect
- Power (approximate) Continuous 8.1 watts Intermittent 14.4 watts
- Connections
  - 1. Coil isolated (two terminals)
  - 2.One coil lead grounded to bracket (one terminal)
- Operate (77°F/25°C)
   67% of nominal (Int.)
   75% of nominal (Cont.)
   110% max. safe of nominal coil voltage

COIL DATA				
	Resistance in Ohms			
Volts DC	Intermittent	Continuous		
6	*	4.0		
12	6.0	16.0		
14	*	26.0		
15	9.4	23.0		
24	24.0	64.0		
36	54.0	160.0		
48	*	256.0		

\* SPECIAL COILS AVAILABLE UPON REQUEST



#### **GENERAL DATA**

**Dielectric Strength** 

• 500 Volts

Temperature Range

- -20°F to 150°F (-28.9°C to 65.6°C) (Intermittent)
- -20°F to 120°F (-28.9°C to 48.9°C) (Continuous)

Mechanical Life (no load)

100,000 cycles

Mounting Position

- Recommended mounting is coil terminals
   up or horizontal
- Weight (approximate)
  - SPNO-6.0 oz.
- **Duty Cycle** 
  - Continuous
  - Intermittent–30 seconds "on" maximum and minimum 6 minutes "off"

Hardware Torque Specification

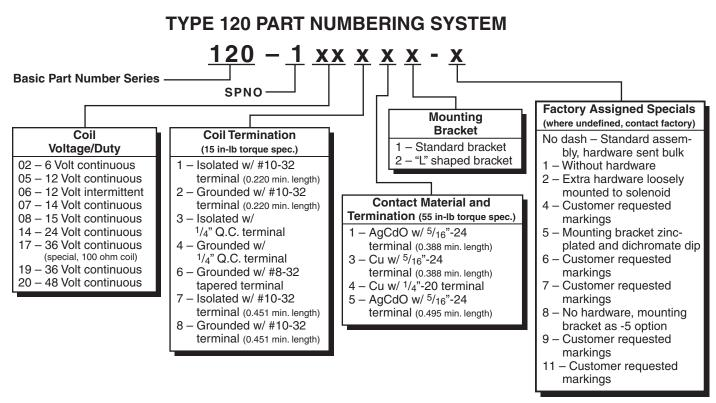
- Contact Terminal: 45-55 inch-lbs.
- Coil Terminal: 12-18 inch-lbs.



St. Louis, Missouri Markham, Ontario 314-553-3600 905-948-3411 www.white-rodgers.com

The Emerson logo is a trademark and a service mark of Emerson Electric Co.

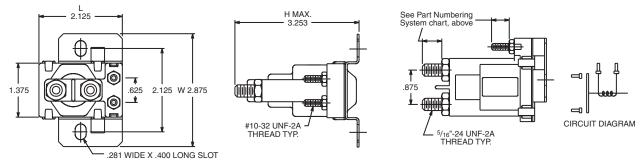




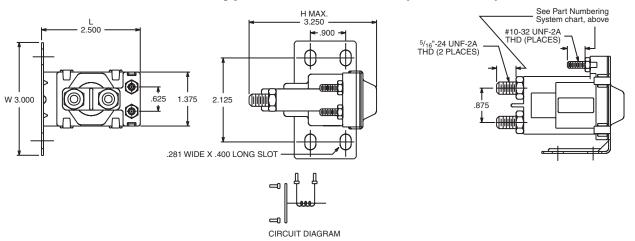
#### **APPLICATION NOTES**

- Not all part number combinations are available. Please contact your Sales Representative for available part numbers.
- Solenoids applied in battery charging circuits should be protected from higher than rated voltage during charging. The service life
  may be affected by this condition and the solenoid may or may not operate the circuit as intended.
- Circuits should be designed to provide safe operation should the solenoid fail in either the open or closed position.
- A back-up wrench must be used to hold the bottom nut stationary during installation.

### Terminal Type 4 - Isolated Coil (STD Bracket)



### Terminal Type 4 - Isolated Coil (L Bracket)



# **Mouser Electronics**

Authorized Distributor

Click to View Pricing, Inventory, Delivery & Lifecycle Information:

White-Rodgers: <u>120 105751</u> <u>120 114751</u>