

Schottky Barrier Rectifier

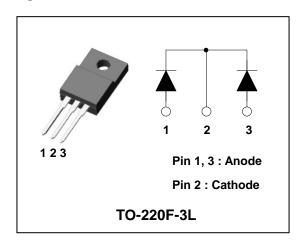
DUAL COMMON CATHODE SCHOTTKY RECTIFIER

Features

- Low forward voltage drop and leakage current
- Low power loss and High efficiency
- High surge capability
- · Dual common cathode rectifier
- Full lead (Pb)-free and RoHS compliant device

Applications

- Power supply Output rectification
- Converter
- Free-wheeling diode
- Reverse battery protection
- Power inverters



Product Characteristics

I _{F(AV)}	2 X 5A
V_{RRM}	200V
V _{FM} at 125℃	0.72V (Typ.)
I _{FSM}	120A

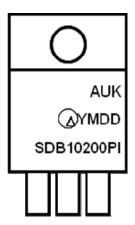
Description

The SDB10200PI has two schottky barriers arranged in a common cathode configuration. Typical applications are in switching power supplies, converters, free-wheeling diodes, and reverse battery protection.

Ordering Information

Device	Device Marking Code		Packaging	
SDB10200PI SDB10200PI		TO-220F-3L	Tube	

Marking Information



AUK = Manufacture Logo

 Δ = Control Code of Manufacture

YMDD = Date Code Marking

-. Y = Year Code

-. M = Monthly Code

-. D = Daily Code

SDB10200PI = Specific Device Code

KSD-D0O013-002

Absolute Maximum Ratings (Limiting Values)

Characteristic		Symbol	Value	Unit	
Maximum repetitive reverse voltage Maximum working peak reverse voltage Maximum DC blocking voltage		$egin{array}{c} egin{array}{c} \egin{array}{c} \egin{array}{c} \egin{array}{c} \egin{array}$	200	٧	
Maximum average forward rectified current	per diode	1	5	А	
Maximum average forward rectified current	total device	I _{F(AV)}	10		
Peak forward surge current 8.3ms single half sine-wave superimposed on rated load per diode		I _{FSM}	120	А	
Storage temperature range		T _{stg}	-45℃ to +150℃	$^{\circ}$ C	
Maximum operating junction temperature		Tj	150	${\mathbb C}$	

Thermal Characteristics

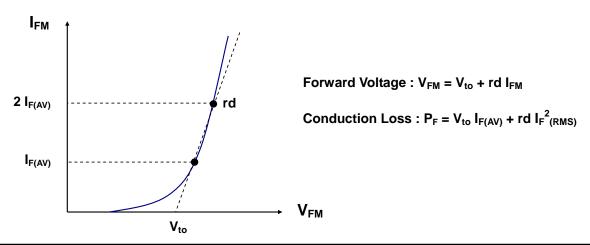
Characteristic		Symbol	Value	Unit
Maximum thermal resistance junction to case	per diode	D	4.0	- ℃/W
	total device	$R_{th(j-c)}$	3.6	

Electrical Characteristics (Per Diode)

Characteristic	Symbol	Test Condition		Min.	Тур.	Max.	Unit
Peak forward voltage drop	V _{FM} ⁽¹⁾	I _{FM} = 5A	T _j =25℃	-	0.85	0.95	V
			T _j =125℃	-	0.72	0.76	V
Doverno lo alcomo acument	I _{RM} ⁽¹⁾	$V_R = V_{RRM}$	T _j =25℃	-	-	10	uA
Reverse leakage current			T _j =125℃	-	-	10	mA
Junction capacitance	C _j	$V_R = 1V_{DC}$, f=1MHz		-	150	-	pF

Note : (1) Pulse test : $t_P \le 380~\mu s$, Duty cycle $\le 2\%$

To evaluate the conduction losses use the following equation: $P_F = 0.68 \ I_{F(AV)} + 0.032 \ I_{F}^{\ 2}_{(RMS)}$



KSD-D00013-002

Rating and Characteristic Curves

Fig. 1) Typical Forward Characteristics (Per diode)

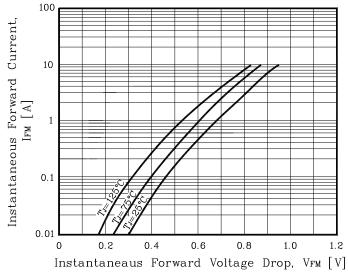


Fig. 3) Maximum Forward Derative Curve

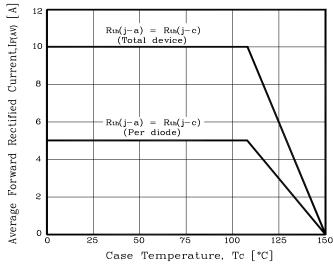


Fig. 5) Maximum Non-Repetitive Peak Forward Surge Current (Per diode)

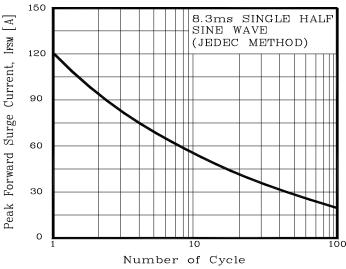


Fig. 2) Typical Reverse Characteristics (Per diode)

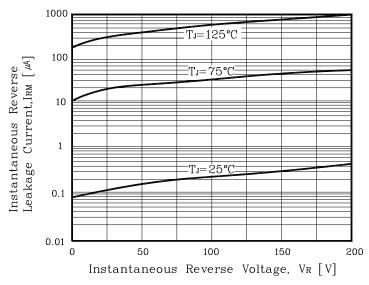


Fig. 4) Forward Power Dissipation (Per diode)

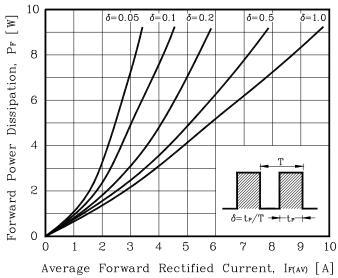
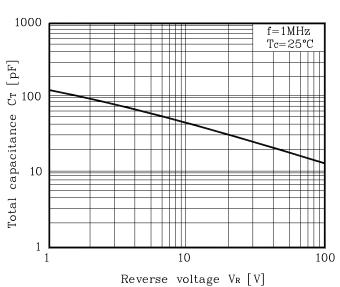
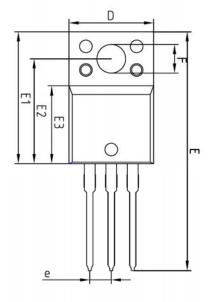


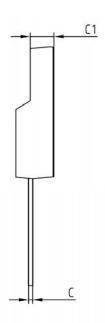
Fig. 6) Typical Junction Capacitance (Per diode)

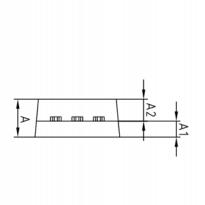


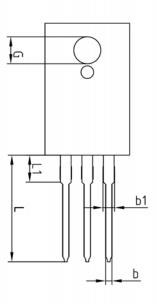
KSD-D00013-002

Package Outline Dimension









		NOTE			
SYMBOL	MINIMUM	NOMINAL	MAXIMUM	NOIE	
Α	-	-	4.60		
A1	2.45	2.50	2.55		
A2	1.95	2.00	2.05		
Ь	0.65	0.75	0.85		
b1	1.07	1.27	1.47		
С	0.40	0.50	0.60		
C1	2.70	2.80	2.90		
D	9.90	10.00	10.10		
Ε	28.00	_	28.60		
E1	15.50	15.60	15.70		
E2	12.30	12.40	12.50		
E3	9.15	9.20	9.25		
F	3.30	3.40	3.50		
G	3.10	3.20	3.30		
е					
L	12.40 - 13.00				
L1					

The AUK Corp. products are intended for the use as components in general electronic equipment (Office and communication equipment, measuring equipment, home appliance, etc.).

Please make sure that you consult with us before you use these AUK Corp. products in equipments which require high quality and / or reliability, and in equipments which could have major impact to the welfare of human life(atomic energy control, airplane, spaceship, transportation, combustion control, all types of safety device, etc.). AUK Corp. cannot accept liability to any damage which may occur in case these AUK Corp. products were used in the mentioned equipments without prior consultation with AUK Corp..

Specifications mentioned in this publication are subject to change without notice.

KSD-D00013-002 5