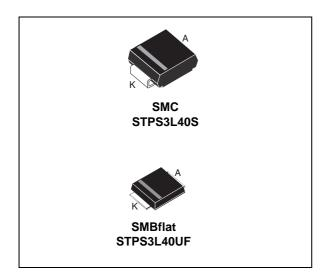


Power Schottky rectifier

Datasheet - production data



Description

Schottky rectifier suited for switched mode power supplies and high frequency DC to DC converters. Packaged in SMC, and SMBflat, this device is intended for use in DC/DC chargers.

Table 1. Device summary

I _{F(AV)}	3 A
V_{RRM}	40 V
T _j (max)	150 °C
V _F (max)	0.44 V

Features

- Negligible switching losses
- Low thermal resistance
- Low forward voltage drop
- · Avalanche capability specified

Characteristics STPS3L40

1 Characteristics

Table 2. Absolute ratings (limiting values)

Symbol	Parameter			Value	Unit
V_{RRM}	Repetitive peak rev	erse voltage		40	V
1	Average forward	SMC	$T_L = 120 {}^{\circ}\text{C} \delta = 0.5$	3	Α
'F(AV)	current current	SMBflat	T _L = 130 °C δ = 0.5		
I _{FSM}	Surge non repetitive forward current		t _p = 10 ms sinusoidal	75	Α
P _{ARM}	Repetitive peak avalanche power $t_p = 1 \mu s$ Tj = 25 °C		1300	W	
T _{stg}	Storage temperature range			-65 to + 175	°C
T _j	Operating junction temperature (1)			150	°C

^{1.} $\frac{dPtot}{dTj} < \frac{1}{Rth(j-a)}$ condition to avoid thermal runaway for a diode on its own heatsink

Table 3. Thermal resistance

Symbol	Parameter Value			
В	Junction to lead	SMC	18	°C/W
R _{th(j-l)}	Junction to lead	SMBflat	10	C/VV

Table 4. Static electrical characteristics

Symbol	Parameter	Test conditions		Тур.	Max.	Unit
₁ (1)	I _R ⁽¹⁾ Reverse leakage current	T _j = 25 °C	$V_R = V_{RRM}$		100	μA
'R`		T _j = 125 °C		16	40	mA
	V _F ⁽¹⁾ Forward voltage drop	T _j = 25 °C	I _F = 3 A		0.5	
V (1)		T _j = 125 °C		0.40	0.44	V
VF`		T _j = 25 °C	I - 6 A		0.62	V
	T _j = 125 °C	I _F = 6 A	0.52	0.58		

^{1.} Pulse test: $t_p = 380 \mu s$, $\delta < 2\%$

To evaluate the conduction losses use the following equation:

$$P = 0.30 \text{ x I}_{F(AV)} + 0.047 \text{ I}_{F}^{2}_{(RMS)}$$



STPS3L40 Characteristics

Figure 1. Average forward power dissipation versus average forward current

PF(AV)(W)

2.0 $\delta = 0.1$ $\delta = 0.2$ $\delta = 0.5$ 1.2

0.8

0.4 $\delta = 0.1$ $\delta = 0.2$ $\delta = 0.5$ $\delta = 0.5$

Figure 2. Average forward current versus ambient temperature ($\delta = 0.5$) - SMC

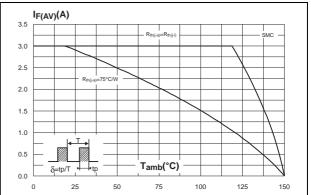


Figure 3. Average forward current versus ambient temperature ($\delta = 0.5$) SMBflat

3.0

3.5

Figure 4. Non repetitive surge peak forward current versus overload duration (maximum values) SMC

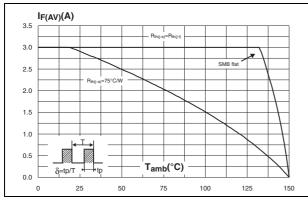
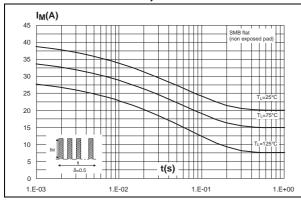
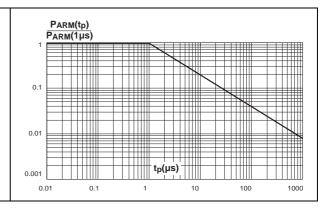


Figure 5. Non repetitive surge peak forward current versus overload duration (maximum values) SMBflat

Figure 6. Normalized avalanche power derating versus pulse duration

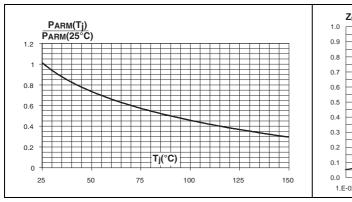




Characteristics STPS3L40

Figure 7. Normalized avalanche power derating versus junction temperature

Figure 8. Relative variation of thermal impedance junction to ambient versus pulse duration - SMC



Zth(j-c)/Rth(j-c)

1.0

0.9

SMC

0.8

0.7

0.6

0.5

0.4

0.3

0.2

0.1

Single pulse

1.E-02

1.E-01

1.E+00

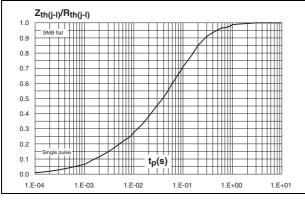
1.E+01

1.E+02

1.E+03

Figure 9. Relative variation of thermal impedance junction to lead versus pulse duration - SMBflat

Figure 10. Reverse leakage current versus reverse voltage applied (typical values)



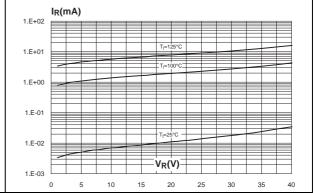
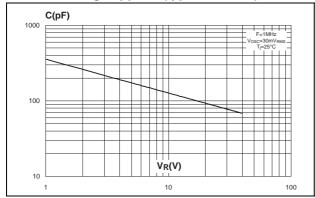
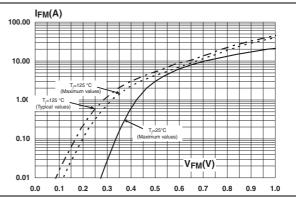


Figure 11. Junction capacitance versus reverse Figure 12. Forward voltage drop versus forward voltage applied (typical values) current

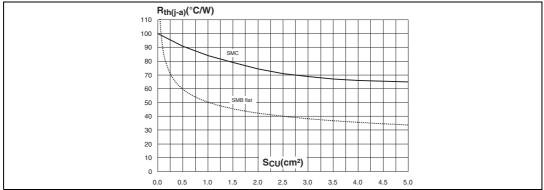




4/9 DocID7128 Rev 4

STPS3L40 Characteristics

Figure 13. Thermal resistance junction to ambient versus copper surface under each lead (epoxy printed board FR4, copper thickness = 35µm)



Package information STPS3L40

2 Package information

- Epoxy meets UL94,V0
- Lead-free packages

In order to meet environmental requirements, ST offers these devices in different grades of ECOPACK[®] packages, depending on their level of environmental compliance. ECOPACK[®] specifications, grade definitions and product status are available at: www.st.com. ECOPACK[®] is an ST trademark.

E1

D

A1

A2†

D

A2†

D

Table 5. SMC package dimensions

	Dimensions			
Ref	Millimeters		Inc	hes
Min. Max.		Min.	Max.	
A1	1.90	2.45	0.075	0.096
A2	0.05	0.20	0.002	0.008
b	2.90	3.2	0.114	0.126
С	0.15	0.40	0.006	0.016
D	5.55	6.25	0.218	0.246
Е	7.75	8.15	0.305	0.321
E1	6.60	7.15	0.260	0.281
E2	4.40	4.70	0.173	0.185
L	0.75	1.40	0.030	0.063

Figure 14. SMC footprint dimensions in mm (inches)

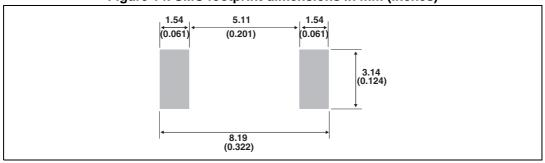
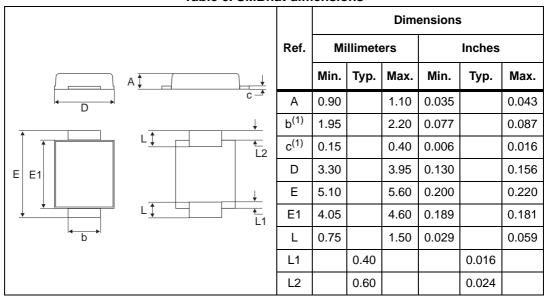
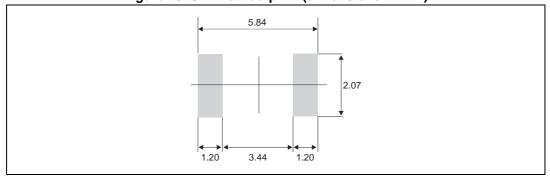


Table 6. SMBflat dimensions



1. Applies to plated leads

Figure 15. SMBflat footprint (dimensions in mm)



Ordering information STPS3L40

3 Ordering information

Table 7. Ordering information

Order code	Marking	Package	Weight	Base qty	Delivery mode
STPS3L40S	S3L4	SMC	0.24 g	2500	Tape and reel
STPS3L40UF	FS3L4	SMBflat	0.05 g	5000	Tape and reel

4 Revision history

Table 8. Document revision history

Date	Revision	Description of changes
Jul-2003	2A	Last update.
08-Feb-2007	3	Reformatted to current standard. Added ECOPACK statement. Added SMBflat package.
20-May-2013	4	Updated SMC package information. Updated ECOPACK statement. Corrected Y axis labels of <i>Figure 12</i> .

Please Read Carefully:

Information in this document is provided solely in connection with ST products. STMicroelectronics NV and its subsidiaries ("ST") reserve the right to make changes, corrections, modifications or improvements, to this document, and the products and services described herein at any time, without notice.

All ST products are sold pursuant to ST's terms and conditions of sale.

Purchasers are solely responsible for the choice, selection and use of the ST products and services described herein, and ST assumes no liability whatsoever relating to the choice, selection or use of the ST products and services described herein.

No license, express or implied, by estoppel or otherwise, to any intellectual property rights is granted under this document. If any part of this document refers to any third party products or services it shall not be deemed a license grant by ST for the use of such third party products or services, or any intellectual property contained therein or considered as a warranty covering the use in any manner whatsoever of such third party products or services or any intellectual property contained therein.

UNLESS OTHERWISE SET FORTH IN ST'S TERMS AND CONDITIONS OF SALE ST DISCLAIMS ANY EXPRESS OR IMPLIED WARRANTY WITH RESPECT TO THE USE AND/OR SALE OF ST PRODUCTS INCLUDING WITHOUT LIMITATION IMPLIED WARRANTIES OF MERCHANTABILITY, FITNESS FOR A PARTICULAR PURPOSE (AND THEIR EQUIVALENTS UNDER THE LAWS OF ANY JURISDICTION), OR INFRINGEMENT OF ANY PATENT, COPYRIGHT OR OTHER INTELLECTUAL PROPERTY RIGHT.

ST PRODUCTS ARE NOT AUTHORIZED FOR USE IN WEAPONS. NOR ARE ST PRODUCTS DESIGNED OR AUTHORIZED FOR USE IN: (A) SAFETY CRITICAL APPLICATIONS SUCH AS LIFE SUPPORTING, ACTIVE IMPLANTED DEVICES OR SYSTEMS WITH PRODUCT FUNCTIONAL SAFETY REQUIREMENTS; (B) AERONAUTIC APPLICATIONS; (C) AUTOMOTIVE APPLICATIONS OR ENVIRONMENTS, AND/OR (D) AEROSPACE APPLICATIONS OR ENVIRONMENTS. WHERE ST PRODUCTS ARE NOT DESIGNED FOR SUCH USE, THE PURCHASER SHALL USE PRODUCTS AT PURCHASER'S SOLE RISK, EVEN IF ST HAS BEEN INFORMED IN WRITING OF SUCH USAGE, UNLESS A PRODUCT IS EXPRESSLY DESIGNATED BY ST AS BEING INTENDED FOR "AUTOMOTIVE, AUTOMOTIVE SAFETY OR MEDICAL" INDUSTRY DOMAINS ACCORDING TO ST PRODUCT DESIGN SPECIFICATIONS. PRODUCTS FORMALLY ESCC, QML OR JAN QUALIFIED ARE DEEMED SUITABLE FOR USE IN AEROSPACE BY THE CORRESPONDING GOVERNMENTAL AGENCY.

Resale of ST products with provisions different from the statements and/or technical features set forth in this document shall immediately void any warranty granted by ST for the ST product or service described herein and shall not create or extend in any manner whatsoever, any liability of ST

ST and the ST logo are trademarks or registered trademarks of ST in various countries.

Information in this document supersedes and replaces all information previously supplied.

The ST logo is a registered trademark of STMicroelectronics. All other names are the property of their respective owners.

© 2013 STMicroelectronics - All rights reserved

STMicroelectronics group of companies

Australia - Belgium - Brazil - Canada - China - Czech Republic - Finland - France - Germany - Hong Kong - India - Israel - Italy - Japan - Malaysia - Malta - Morocco - Philippines - Singapore - Spain - Sweden - Switzerland - United Kingdom - United States of America

www.st.com



DocID7128 Rev 4 9/9