



Gas Discharge Tubes

2RB-5 Series





GDT introduction: Gas discharge tubes (GDT) use noble gasses enclosed in ceramic tubes to provide an alternate circuit path for voltage spikes. The ceramic envelope and with nickel connectors allow for high loads and Ruilon offers products that function at 20KA,40KA,50KA,60KA,100KA&150KA. The breakdown voltages of the devices have a wide range (up to 20% tolerance). Major applications are high frequency telecommunication lines, stations, security systems, HID and high quality Surge Protection Devices (SPD).



Features

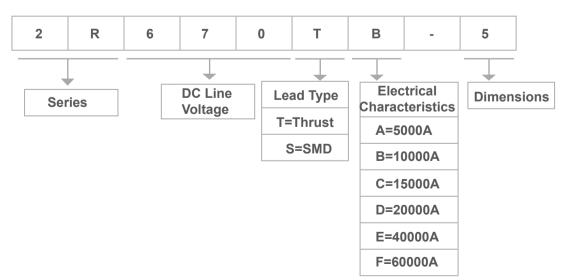
- 1. RoHS & HF compliant
- 2. SMD Structure
- 3. DC Spark-over voltage: 70~800V
- 4. Low Capacitance
- 5. Agency Recognition: UL
- 6. Operating temperature:-30°C ~ +85°C Storage

temperature:-40°C ~ +115°C

Recommended Applications

- 1. Cable Modem
- 2. xDSL
- 3. Set-Top Box
- 4. TV sets
- 5. Power supplier
- 6. Consumer electronics

Part Number Code







Electriacl Characteristics

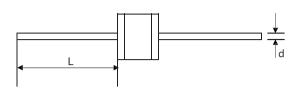
Part No.		DC Spark-over Voltage	Maxi Imp Break Volt	ulse down age	Ma Impo Disch Cur (8/20	ulse narge rent Oµs)	Impulse Life (10/1000µs)	Alteri Disc Cui	rmal nating harge rrent	DC Holdover Voltage	Minimum Insulation Resistance	Maximum Capacitance (1MHz)
		100V/S	100V/ μS	1KV/ µs	1 times	10 times	100 A	50Hz 1Sec	Single 9 Cycles	<150ms		
DIP	SMD	(V)	(V)	(V)	(K	A)	Times	(,	A)	(V)	(GΩ)	(pF)
2R070TB-5	2R070SB-5	70±20%	700	800	15	10	300	10	25	52	1	1
2R075TB-5	2R075SB-5	75±20%	700	800	15	10	300	10	25	52	1	1
2R090TB-5	2R090SB-5	90±20%	600	700	15	10	300	10	25	52	1	1
2R150TB-5	2R150SB-5	150±20%	600	700	15	10	300	10	25	52	1	1
2R230TB-5	2R230SB-5	230 ±20%	600	700	15	10	300	10	25	80	1	1
2R250TB-5	2R250SB-5	250 ±20%	600	700	15	10	300	10	25	80	1	1
2R300TB-5	2R300SB-5	300 ±20%	700	900	15	10	300	10	25	150	1	1
2R350TB-5	2R350SB-5	350 ±20%	700	900	15	10	300	10	25	150	1	1
2R400TB-5	2R400SB-5	400 ±20%	800	1000	15	10	300	10	25	150	1	1
2R470TB-5	2R470SB-5	470 ±20%	900	1100	15	10	300	10	25	150	1	1
2R600TB-5	2R600SB-5	600±20%	1300	1500	15	10	300	10	25	150	1	1
2R800TB-5	2R800SB-5	800±20%	1500	1700	15	10	300	10	25	150	1	1

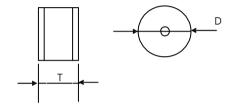
DC Spark-over Voltage	DC Measuring Voltage
70-90V	50V
150-400V	100V
470-800V	250V



Dimension

□ = T (Axial lead type)

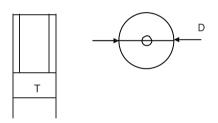




Unit:mm

Item	Dimensions				
псш	Spec.	Tolerance			
D	5.5	+0.3/-0.5			
Т	6.0	+0.3/-0.5			
L	20	Min.			
d	0.8	±0.05			

□ = S (No lead type)



Unit:mm

Item	Dimensions			
цет	Spec.	Tolerance		
D	5.5	+0.3/-0.5		
Т	6.0	+0.3/-0.5		

Packaging Taping

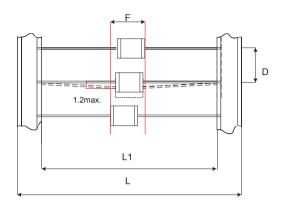
Unit:mm

Plastic Tray (265×147×10mm)	Inner Box (270×145×50mm)	Outside Box (310×280×275mm)		
100 PCS/ Plastic Tray	500 PCS/ Box	5,000 PCS/ Carton		



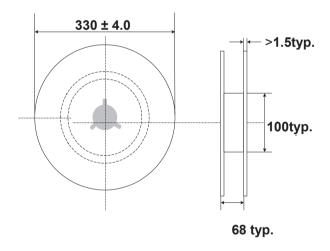


For 2-electrode Axial Lead GDT: 500 PCS/Reel



Item	Dimensions			
item	Spec.	Tolerance		
L1	52	±2		
L	64	±3		
D	10	±0.5		
F	T+1.4	Max.		

Unit:mm



Warehouse Storage Conditions of Products

- Storage Conditions:
- 1. Storage Temperature: -10°C~+40°C
- 2. Relative Humidity:≤75%RH
- 3. Keep away from corrosive atmosphere and sunlight.
- Period of Storage: 1 year





RuiLongYuan Electronics Co., Ltd.

- Reproducing and modifying information of the document is prohibited without permission from Ruilongyuan International Inc.
- Ruilongyuan International Inc. reserves the rights to make changes of the content herein the document anytime without notification. Please refer to our website for the latest document.
- Ruilongyuan International Inc. disclaims any and all liability arising out of the application or use of any product including damages incidentally and consequentially occurred.
- Ruilongyuan International Inc. does not assume any and all implied warranties, including warranties of fitness for particular purpose, non-infringement and merchantability.
- Applications shown on the herein document are examples of standard use and operation. Customers are responsible
 in comprehending the suitable use in particular applications. Ruilongyuan International Inc. makes no representation or
 warranty that such applications will be suitable for the specified use without further testing or modification.
- The products shown herein are not designed and authorized for equipments requiring high level of reliability or relating to human life and for any applications concerning life-saving or life-sustaining, such as medical instruments, transportation equipment, aerospace machinery et cetera. Customers using or selling these products for use in such applications do so at their own risk and agree to fullyindemnify Ruilongyuan International Inc. for any damages resulting from such improper use or sale.

Tel: +86-755-8290 8296 Fax: +86-755-8290 8002 E-mail: jack@ruilon.com

