SPECIFICATIONS AND ORDERING INFORMATION

1 5/16" DIAMETER 1.5 AMPS @ 28 VDC

D3 - SERIES

The D3 Series was originally designed as a high quality military switch, but is ideal for use in both military and commercial equipment applications. The standard features of this hill and valley design are glass epoxy insulation and a 30° index, with options of ceramic and diallyl insulation and a 60° index.

SPECIFICATIONS

ELECTRICAL

Current and Voltage Rating: Make and break resistive load 1.5 amps @ 28 VDC; 0.5 amp @ 115 VAC. Current Carrying Capacity: 9 amps. Dielectric Strength: 1,000 VAC between current carrying parts and ground. Contact Resistance: Average initial 3.5 milliohms. Insulation Resistance: Glass in excess of 750,000 megohms. Ceramic in excess of 1,000,000 megohms. Diallyl in excess of 900,000 megohms.

Hardware: Mounting nut and lockwasher are shipped assembled.

MECHANICAL

Materials and Finishes: All parts utilize non-corrosive materials. Clips and Rotors: Silver alloy standard on ceramic. Brass with silver plate standard on glass. Insulation: Glass epoxy, ceramic, or diallyl phthalate. Index: Single-ball, hill and valley. Index Life: 25,000 cycles minimum. Index Torque: Switches have lowest practical torque consistent with crisp detenting and smooth, reliable operation. Index Angles: Positive 30° standard, 60° available. Index Stops: Adjustable standard, fixed or continuous. Stop Strength: 25 in. lbs. minimum.

D STANDARD PART NUMBER

EPOXY GLASS INSULATION - BRASS SILVER PLATE SWITCHES - SOLDER LUG TERMINALS - 30° INDEX - ADJUSTABLE STOPS SET @ 2 POS.

ACTIVE POLES/ NO. OF SHORTING NON-FIG POLES POSITIONS SECTION SECTIONS SHORTING * D3G0111S D3G0111N 01 02-11 1 1 DA 02-11 D3G0211S D3G0211N DA 02 2 1 02 02-05 2 1 D3G0205S D3G0205N DH 03 02-11 3 D3G0311S D3G0311N DA 1 03 02-03 3 D3G0303S D3G0303N DM 1 04 02-05 2 2 D3G0405S D3G0405N DH 06 02-03 2 D3G0603S D3G0603N DM 3 3 D3G0605S D3G0605N DH 06 02-05 2

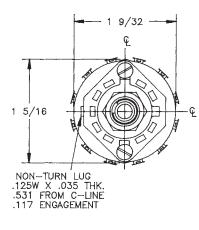
CERAMIC INSULATION - SILVER ALLOY - 2.6 AMPS @ 28 VDC

<i>.</i>	SWITCHES	- SOLDEN LOC		- 30 1110		DJUSTABLE C	STOP 5 SET @ 2	F 03.
i.		ACTIVE	POLES/	NO. C	DF	SHORTING	NON-	FIG.
	POLES	POSITIONS	SECTION	SECTIO	ONS		SHORTING	*
1	01	02-11	1	1	D3C	0111S	D3C0111N	DA
١	02	02-11	1	2	D3C	0211S	D3C0211N	DA
ł	02	02-05	2	1	D3C	0205S	D3C0205N	DH
١	03	02-11	1	3	D3C	0311S	D3C0311N	DA
1	03	02-03	3	1	D3C	0303S	D3C0303N	DM
ł	04	02-05	2	2	D3C	0405S	D3C0405N	DH
1	06	02-03	3	2	D3C	0603S	D3C0603N	DM
ł	06	02-05	2	3	D3C	0605S	D3C0605N	DH

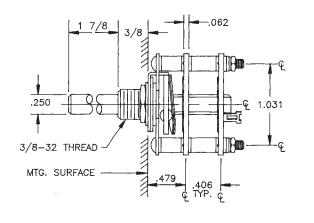
* FIGURES ARE SHOWN ON PAGES 55 AND 56.

DIMENSIONS





D3G - GLASS EPOXY CONSTRUCTION



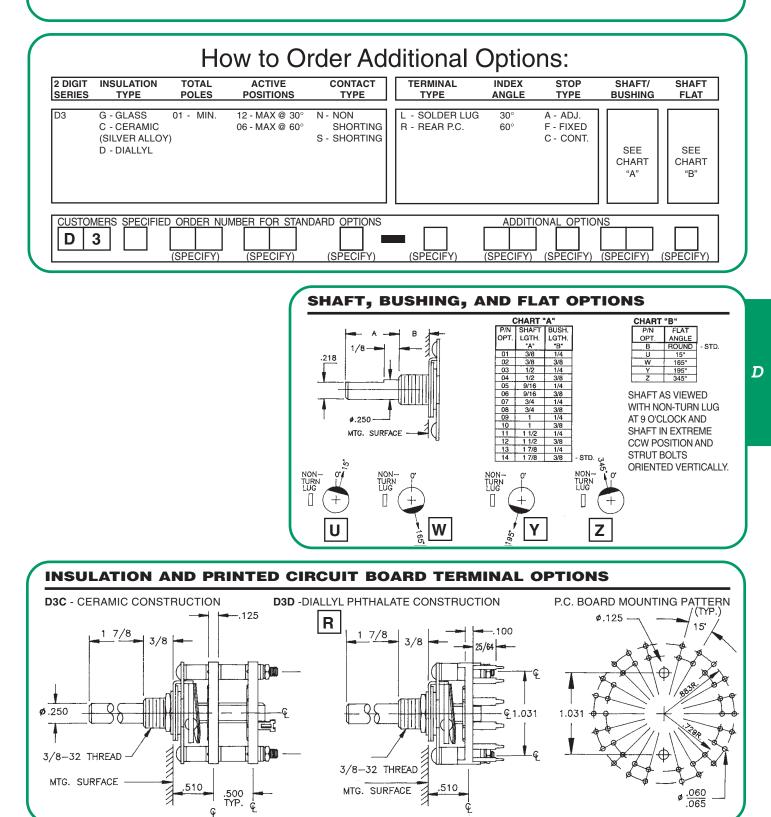
ELECTROSWITCH • ELECTRONIC PRODUCTS

2010 Yonkers Road Raleigh, NC 27604

UNIT OF ELECTRO SWITCH CORP.

Telephone: (888) ROTARYS or (919) 833-0707 Fax: (800) 909-9171 or (919) 833-8016 ADDITIONAL OPTIONS AND ORDERING INFORMATION

D3 - SERIES



CUSTOM SWITCHES ARE AVAILABLE. CONTACT THE FACTORY WITH YOUR COMPLETE SPECIFICATIONS.

ELECTROSWITCH • ELECTRONIC PRODUCTS UNIT OF ELECTRO SWITCH CORP.

2010 Yonkers Road Raleigh, NC 27604

Telephone: (888) ROTARYS or (919) 833-0707 Fax: (800) 909-9171 or (919) 833-8016 **23**

Mouser Electronics

Authorized Distributor

Click to View Pricing, Inventory, Delivery & Lifecycle Information:

Electroswitch:

D3G0603N D3G0603S D3C0303N D3C0211N D3C0405N D3C0111N D3C0205N D3G0303N