Wirewound High Surge Resistors



WHS Series

- Enhanced surge & pulse energy capacity
- UL94-V0 flameproof protection
- Radial taped form available
- Surface mount Z-form available
- RoHS compliant with Pb-free terminations
- Non inductive type available



Electrical Data

		WHS2	WHS3	WHS5	WHS7	WHS10	WHS10N*
Power rating at 25°C	watts	2	3	5	7	10)
5s overload rating at 25°C	watts	10	15	25	35	50	
Short pulse performance		See Pulse Performance graphs					
Resistance range	ohms	1R0-330R				2R2-330R	5R6-100R
TCR	ppm/°C	200					
Isolation Voltage	volts	250	250 350 500 700 1000		00		
Resistance Tolerance	%	<20R: 5 ≥20R: 1, 2, 5 5%				5%	
Standard Values		E12 preferred					
Thermal Impedance	°C/watt	110	82	54	35	2!	5
Ambient temperature range	°C	-55 to +155					

No Limiting Element Voltage applies to this series; the Rated Voltage is $\sqrt{(P.R)}$.

Physical Data

	Dimensions (mm) & Weight (g)						
Type	L max	D max	f min	d nom	PCB mount centres	Min bend radius	Wt. nom
WHS2	9.0	3.6	19.80		12.70		0.50
WHS3	14.5	5.2	24.55	0.8	20.30	1.2	1.10
WHS5	16.5	7.0	23.55	0.6	22.86	1.2	1.75
WHS7	25.0	8.8	28.30		31.40		4.40
WHS10 WHS10N	51.0	10.5 11.0	26.00	1.0	55.88	1.5	8.80 10.50

Construction

A high purity ceramic substrate is assembled with interference fit end caps to which are welded the terminations. The resistive element is wound on the substrate and welded to the caps. Flameproof silicone cement coating is applied prior marking with indelible ink. The components are then leadformed if required and packed.

General Note

TT electronics reserves the right to make changes in product specification without notice or liability. All information is subject to TT electronics' own data and is considered accurate at time of going to print.



^{*}Non inductive (Ayrton Perry) winding

Wirewound High Surge Resistors



WHS Series

Terminations

Material: Hot tin dipped copper wire

Strength: The terminations meet the requirements of IEC 68.2.21

Solderability: The terminations meet the requirements of IEC 115-1 Clause 4.17.3.2

Marking

WHS2, and WHS3 resistors are marked with four colour bands in conformance with IEC62. The larger sizes are legend marked with type reference, resistance value and tolerance.

Solvent Resistance

The body protection and marking are resistant to all normal industrial cleaning solvents suitable for printed circuits.

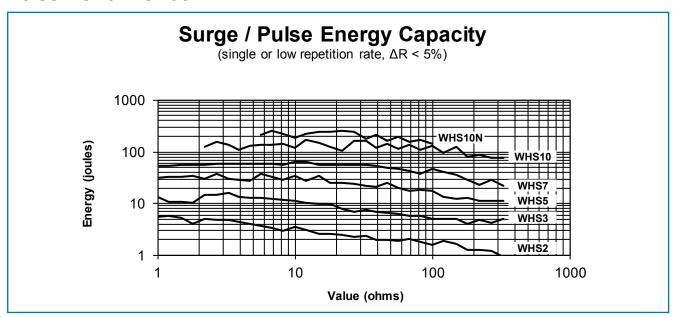
Flammability

The resistor coating will not burn or emit incandescent particles under any condition of applied temperature or power overload.

Performance Data

		Maximum	Typical		
Load at rated power: 1000hrs @ 25°C	ΔR%	5 +0.001Ω	3		
Dry heat: 1000hrs @ 200°C	ΔR%	5 +0.001Ω	3		
Short term overload ΔR%		5 +0.001Ω	1		
Derating from rated power @25°C Zero at 280°C (Se			e Thermal Performance graph).		
Climatic		5 +0.001Ω	2		
Climatic category		55/20	55/200/56		
TRC & Vibration ΔR%		5 +0.001Ω	1		
Robustness & solder heat Δ R%		5 +0.001Ω	1		
Long term damp heat (56 days) ΔR%		5 +0.001Ω	1		

Pulse Performance



General Note

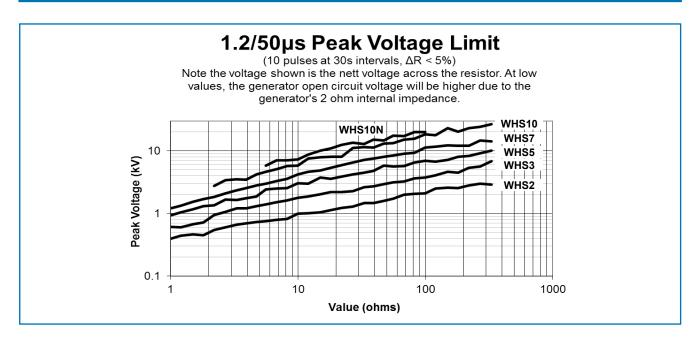
TT electronics reserves the right to make changes in product specification without notice or liability. All information is subject to TT electronics' own data and is considered accurate at time of going to print.



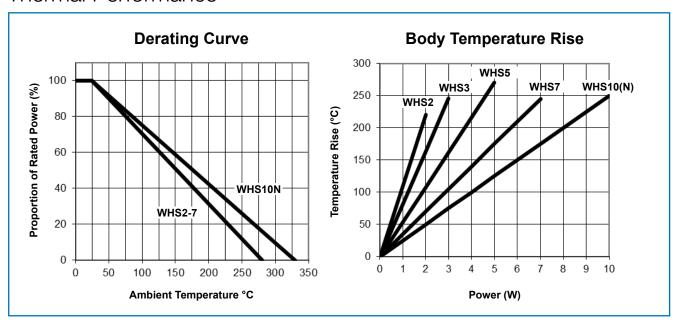
www.bitechnologies.com www.irctt.com www.welwyn-tt.com

Tr electronics

WHS Series



Thermal Performance



Application Notes

- 1. If the resistors are to dissipate full rated power, it is recommended that the terminations should not be soldered closer than 4mm from the body.
- 2. Due to operating temperature limits imposed by some PCB materials, derating may be necessary. The surface temperature rise at the centre of the body is shown under Thermal Performance.
- 3. WHS2, WHS3, WHS5 resistors can also be supplied with goalpost or lancet pre-formed leads. Radial form is available on WHS2 and WHS3 only.

WHS2, WHS3, and WHS5 are also available in an SMD format with Z formed leads and packed in blister tape. See the Z-form datasheet for details http://www.welwyn-tt.com/pdf/datasheet/Z-form.pdf

General Note

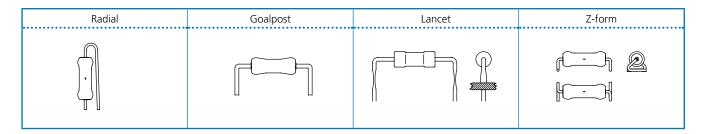
TT electronics reserves the right to make changes in product specification without notice or liability.

All information is subject to TT electronics' own data and is considered accurate at time of going to print.





WHS Series

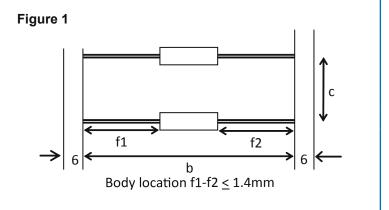


Packaging

The standard packaging for WHS is taped. The critical dimensions are shown in Figure 1. The component wires will not protrude beyond the outside edge of the tapes. Taped product is then packed into boxes or onto reels. See Ordering Procedure for details. Alternative packaging is available by request. Pre-formed resistors are supplied loose packed in plastic bags or boxes.

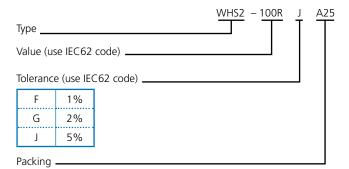
Dimensions mm	b	b	с
WHS2	52	52	5
WHS3	67	67	10
WHS5	63	63	10
*WHS7	85	85	10
WHS10	9	105	10
WHS10N	9	105	20

*An offset lead length is available for WHS7 series. Consult factory for details



Ordering Procedure

Example: WHS2 at 100 ohms and 5% tolerance in ammo pack box of 2500 pieces -



A25	Δ 200 200 0	WHS2 2500/b		
A1	Ammo	WHS3	1000/box	
T075	Tape	WHS5	750/reel	Standard
T07		WHS7	700/reel	Standard
A02	A02 A01 Ammo	WHS10	200/box	
A01		WHS10N	100/box	

General Note

TT electronics reserves the right to make changes in product specification without notice or liability. All information is subject to TT electronics' own data and is considered accurate at time of going to print.

