

0.25W, Fixed input voltage, isolated & unregulated single output



Patent Protection RoHS

FEATURES

- Temperature range: -40 $^\circ$ C \sim +85 $^\circ$ C
- Good temperature characteristic
- Isolation voltage: 1K VDC
- SMD package
- Internal surface mounted design
- International standard pin-out

B_(X)T-W2 series is specially designed for applications where an isolated voltage is required in a distributed power supply system. It is suitable for

1. Where the voltage of the input power supply is stable (voltage variation: ±10% Vin);

2. Where isolation is necessary between input and output (isolation voltage \leq 1000VDC);

3. Where do not has high requirement of line regulation , load regulation and the ripple & noise of the output voltage;

Such as: pure digital circuits, low frequency analog circuits, and IGBT power device driving circuits.

	Input Voltage (VDC)	0	utput	Efficiency	Max. Capacitive
Part No.	Nominal (Range)	Output Voltage (VDC)	Output Current (mA) (Max./Min.)	(%, Min ./Typ.) @ Full Load	Load (µF)
B0303(X)T-W2	3.3 (2.97-3.63)	3.3	76/8	57/61	
B0305T-W2		5	50/5	58/62	
B0312T-W2		12	21/3	59/63	
B0503(X)T-W2		3.3	76/8	58/62	
B0505(X)T-W2		5	50/5	60/64	
B0509(X)T-W2	5	9	28/3	61/65	
B0512T-W2	(4.5-5.5)	12	21/3	63/67	
B0515T-W2		15	17/2	61/65	
B0524T-W2		24	10/1	62/66	220
B1203T-W2		3.3	76/8	56/60	220
B1205T-W2	12	5	50/5	60/64	
B1209T-W2	(10.8-13.2)	9	28/3	60/64	
B1212T-W2		12	21/3	59/63	
B2403T-W2		3.3	76/8	56/60	
B2405T-W2		5	50/5	56/60	
B2409T-W2	24 (21.6-26.4)	9	28/3	57/61	
B2412T-W2		12	21/3	59/63	
B2415T-W2		15	17/2	61/65	

Input Specifications Unit ltem **Operating Conditions** Min. Max. Typ. 3.3V input 125/50 5V input ---81/25 ___ Input Current (full load / no-load) mΑ 35/10 12V input ___ ___ 24V input 18/8 ------3.3V input -0.7 6 5V input -0.7 ___ 9 VDC Surge Voltage (1sec. max.) 12V input -0.7 18 24V input -0.7 30 ---

MORNSUN®

MORNSUN GUANGZHOU SCIENCE & TECHNOLOGY CO., LTD.

2014.05.22-B/2 Page 1 of 4

MORNSUN Guangzhou Science & Technology Co., Ltd. reserves the copyright and right of final interpretation

DC/DC Converter

B_(X)T-W2 Series



Deflected Dipple Current	3.3V/5V input	 20		~^^
Reflected Ripple Current	12V/24V input	 5		mA
Input Filter		Capac	itor filter	

ltem	Operating Condition	ons	Min.	Typ.	Max.	Unit	
Output Voltage Accuracy			See to	See tolerance envelope graph (Fig. 1)			
Line Degulation	Input voltage	3.3V output	-		±1.5		
Line Regulation	change: ±1%	Other output			±1.2		
		3.3V output	-	15	20		
		5V output	-	12	15	%	
Le red De rededie e	100/ 1000/ 15	9V output	-	9			
Load Regulation	10%-100% load	12V output		8			
		15V output		7			
		24V output		6	_		
Ripple & Noise*	20MHz bandwidth	· 1		50	75	mVp-p	
Temperature Drift Coefficient	100% load				±0.03	%/ ℃	
Output Short Circuit Protection**					1	s	

Note: * Ripple and noise tested with "parallel cable" method, please see *DC-DC Converter Application Notes* for specific operation methods. ** Supply voltage must be discontinued at the end of short circuit duration.

\sim		
-opord	Speci	ODC
Genera		

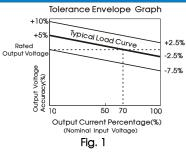
General specifications							
Item	Operating Conditions		Min.	Typ.	Max.	Unit	
Isolation Voltage	Input-output, with the test time of 1 minute and the leak current lower than 1mA		1000			VDC	
Isolation Resistance	Input-output, isolation voltage 500VDC		1000			MΩ	
Operating Temperature	Derating if the temperature ≥85°C, (see Fig. 2) -40			85	-		
Storage Temperature	-55			125			
Casing Temperature Rise	Tα=25 ℃		15		с)		
Pin Welding Resistance Temperature	Welding spot is 1.5mm away			300			
Reflow Soldering Temperature	Peak temp.≤245°C, maximu time≤60s at 217°C. For actual application, plea: IPC/JEDEC J-STD-020D.1.		on, please				
Storage Humidity	Non-condensing				95	%	
Suitching Fragueney	100% load, nominal input	24V input		500			
Switching Frequency	voltage	Other input		110		KHz	
MTBF	MIL-HDFK-217F@25°C	·	3500			K hours	

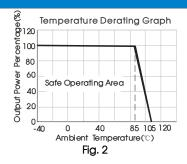
Physical Specifications

MORNSUN®

Casing Material	Black flame-retardant heat-proof epoxy resin (UL94-V0)
Package Dimensions	12.70*11.20*6.25 mm
Weight	1.4 g (Typ.)
Cooling Method	Free air convection

Product Characteristic Curve





MORNSUN GUANGZHOU SCIENCE & TECHNOLOGY CO., LTD.

2014.05.22-B/2 Page 2 of 4

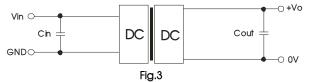
MORNSUN Guangzhou Science & Technology Co., Ltd. reserves the copyright and right of final interpretation

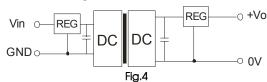
Design Reference

1. Typical application

If it is required to further reduce input and output ripple, a filter capacitor can be connected to the input and output terminals, see Fig.3. Moreover, choosing suitable filter capacitor is very important, start-up problems may be caused by too large capacitance. To ensured the modules running well, the recommended capacitive load values as shown in Table 1.

The simplest device for output voltage regulation, over-voltage and over-current protection is a linear regulator and an capacitor filtering network with overheat protection that is connected to the input or output end in series (see Fig.4)





Recommended capacitive load value table (Table 1)

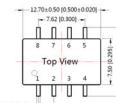
Vin(VDC)	Cin(µF)	Vo (VDC)	Cout(µF)
3.3/5	4.7	3.3/5	10
12	2.2	9	4.7
24	1	12	2.2
		15	1
		24	0.47

2. Output load requirements

To ensure the module work efficiently and reliably, during the operation, the min. output load should be no less than 10% of the full load. If the actual output power is low, please connect a resister to the output terminal in parallel, with a recommenced resistance which is 10% of the rated power, and derating is required during operation.

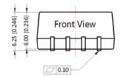
3. For more information please find the application notes on www.mornsun-power.com

Dimensions and Recommended Layout



-11.20±0.30 [0.441±0.012

0.60 [0.024] -2.54 [0.100]

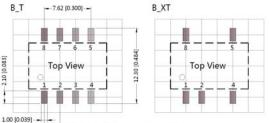


Note: Unit: mm[inch] Pin section tolerances: ±0.10[±0.004] General tolerances: ±0.25[±0.010]





THIRD ANGLE PROJECTION 💮 🔄



2.54 [0.100] Note: Grid 2.54*2.54mm

	Pin-Out	
Pin	B_T	B_XT
1	GND	GND
2	Vin	Vin
4	ov	0V
5	+Vo	+Vo
3、6、7	NC	No Pin
8	NC	NC

NC: No Connection



MORNSUN GUANGZHOU SCIENCE & TECHNOLOGY CO., LTD.

2014.05.22-B/2 Page 3 of 4



Notes:

- 1. Packing Information please refer to 'Product Packing Information'. Packing bag number: 58200021;
- 2. If the product is operated under the min. required load, the product performance cannot be guaranteed to comply with all performance indexes in this datasheet;
- 3. The max. capacitive load should be tested within the input voltage range and under full load conditions;
- 4. Unless otherwise specified, data in this datasheet should be tested under the conditions of Ta=25°C, humidity<75% when inputting nominal voltage and outputting rated load;
- 5. All index testing methods in this datasheet are based on our Company's corporate standards;
- 6. The performance indexes of the product models listed in this manual are as above, but some indexes of non-standard model products will exceed the above-mentioned requirements, and please directly contact our technicians for specific information;
- 7. We can provide product customization service;
- 8. Specifications of this product are subject to changes without prior notice.

MORNSUN Guangzhou Science & Technology Co., Ltd.

Address: No. 5, Kehui St. 1, Kehui Development Center, Science Ave., Guangzhou Science City, Luogang District, Guangzhou, P. R. ChinaTel: 86-20-38601850-8801Fax: 86-20-38601272E-mail: info@mornsun.cn

MORNSUN®

MORNSUN GUANGZHOU SCIENCE & TECHNOLOGY CO., LTD.

2014.05.22-B/2 Page 4 of 4

MORNSUN Guangzhou Science & Technology Co., Ltd. reserves the copyright and right of final interpretation