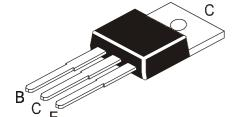




An ISO/TS 16949, ISO 9001 and ISO 14001 Certified Company

NPN SILICON PLANAR POWER TRANSISTOR

BD707



TO-220 Plastic Package

For use in Power Linear and Switching Applications

ABSOLUTE MAXIMUM RATINGS

DESCRIPTION	SYMBOL	VALUE	UNIT
Collector Base Voltage	V_{CBO}	60	V
Collector Emitter Voltage	V _{CER}	60	V
Collector Emitter Voltage	V _{CEO}	60	V
Emitter Base Voltage	V_{EBO}	5	V
Collector Current	I _C	12	Α
Collector Peak Current	I _{CM}	18	
Base Current	I _B	5	Α
Power Dissipation @ T _c ≤25 °C	P _{tot}	75	W
Operating & Storage Junction	T_{j},T_{stg}	- 65 to +150	°C
Temperature Range			

THERMAL RESISTANCE

Junction to Case	R _{th (j-c)}	1.67	°C/W
Junction to Ambient	R _{th (j-a)}	70	°C/W

ELECTRICAL CHARACTERISTICS (T_c=25°C Unless Specified Otherwise)

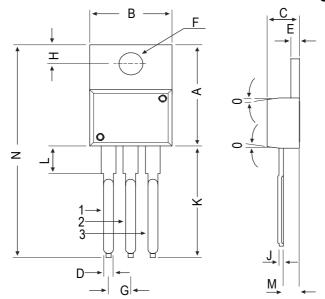
DESCRIPTION	SYMBOL	TEST CONDITION	MIN	TYP	MAX	UNIT
Collector Cut off Current	I _{CBO}	V_{CB} =60V, I_{E} =O			100	μΑ
		T _c =150 °C				
		V_{CB} =60V, I_{E} =O			1.0	mA
Collector Cut off Current	I _{CEO}	V_{CE} =30V, I_{B} =0			100	mA
Emitter Cut off Current	I _{EBO}	V_{EB} =5V, I_{C} =0			1.0	mA
Collector Emitter Sustaining Voltage	V _{CEO(sus)} *	I_C =100mA, I_B =0	60			V
Collector Emitter Saturation Voltage	V _{CE(sat)} *	I_C =4A, I_B =0.4A			1.0	V
Knee Voltage	V _{CEK} *	I _C =3A, I _B = **			0.4	V
Base Emitter on Voltage	V _{BE(on)} *	$I_C=4A$, $V_{CE}=4V$			1.5	V
DC Current Gain	h _{FE} *	I _C =0.5A, V _{CE} =2V	40		400	
		$I_C=2A$, $V_{CE}=2V$	30			
		I_C =4A, V_{CE} =4V	15		150	
		$I_C=10A$, $V_{CE}=4V$	5			
Transition frequency	f _T	I_C =300mA, V_{CE} =3V	3			MHz

^{*}Pulsed: Pulse duration =300µs, duty cycle1.5%

^{**}Value for which I_C=3.3A @ V_{CE}=2V

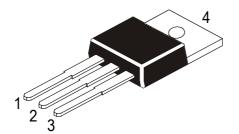
TO-220 Plastic Package

TO-220 Plastic Package



DIM	MIN	MAX		
Α	14.42	16.51		
В	9.63	10.67		
С	3.56	4.83		
D	_	0.90		
Е	1.15	1.40		
F	3.75	3.88		
G	2.29	2.79		
Н	2.54	3.43		
J	_	0.56		
K	12.70	14.73		
L	2.80	4.07		
М	2.03	2.92		
N	_	31.24		
0	7 DEG			

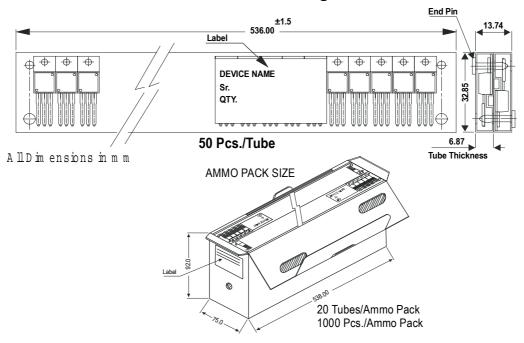
All diminsions in mm.



Pin Configuration

- 1. Base
- 2. Collector
- 3. Emitter
- 4. Collector

TO-220 Tube Packing



Packing Detail

PACKAGE	STANDARD PACK		INNER CARTON BOX		OUTER CARTON BOX		
	Details	Net Weight/Qty	Size	Qty	Size	Qty	Gr Wt
TO-220 / FP	200 pcs/polybag 50 pcs/tube	396 gm/200 pcs 120 gm/50 pcs	3" x 7.5" x 7.5" 3.5" x 3.7" x 21.5"	-	17" x 15" x 13.5" 19" x 19" x 19"	16.0K 10.0K	36 kgs 29 kgs

Notes BD707

TO-220 Plastic Package

Disclaimer

The product information and the selection guides facilitate selection of the CDIL's Discrete Semiconductor Device(s) best suited for application in your product(s) as per your requirement. It is recommended that you completely review our Data Sheet(s) so as to confirm that the Device(s) meet functionality parameters for your application. The information furnished in the Data Sheet and on the CDIL Web Site/CD is believed to be accurate and reliable. CDIL however, does not assume responsibility for inaccuracies or incomplete information. Furthermore, CDIL does not assume liability whatsoever, arising out of the application or use of any CDIL product; neither does it convey any license under its patent rights nor rights of others. These products are not designed for use in life saving/support appliances or systems. CDIL customers selling these products (either as individual Discrete Semiconductor Devices or incorporated in their end products), in any life saving/support appliances or systems or applications do so at their own risk and CDIL will not be responsible for any damages resulting from such sale(s).

CDIL strives for continuous improvement and reserves the right to change the specifications of its products without prior notice.



CDIL is a registered Trademark of

Continental Device India Limited

C-120 Naraina Industrial Area, New Delhi 110 028, India.
Telephone + 91-11-579 6150 Fax + 91-11-579 9569, 579 5290
e-mail sales@cdil.com www.cdil.com