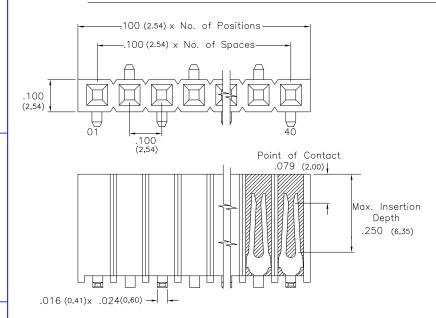
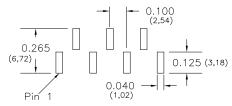
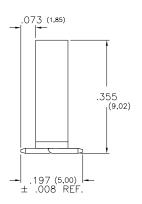
## Major League Electronics . 100 cl Socket Strips - Surface Mount - Vertical



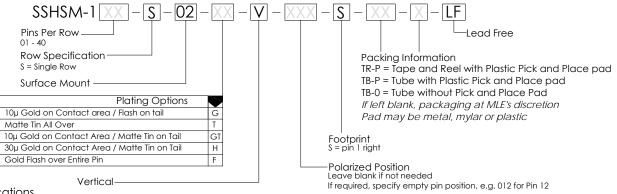


Recommended P.C. Board Layout



Tails may be clipped to achieve desired pin length

## Ordering Information



**Specifications** 

Insertion Depth: .145 (3,68) to .250 (6,35) Insertion Force - Per Contact - H Plating:

6oz. (1,67N) avg with .025 (0,64mm) sq. pin Withdrawal Force - Per Contact - H Plating: 5oz. (1,39N) avg with .025 (0,64mm) sq. pin

Current Rating: 3.0 Ampere Insulation Resistance:  $1000M\Omega$  Min. Dielectric Withstanding: 600V AC Contact Resistance:  $20 \text{ m}\Omega$  Max.

Operating Temperature: -40°C to + 105°C

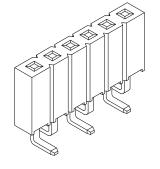
Max. Process Temperature: Peak: 260°C up to 20 secs. Process: 230°C up to 60 secs. Wave: 260°C up to 6 secs. Reflow: 260°C up to 10 secs. Manual Solder: 350°C up to 5 secs.

**Materials** 

Contact Material: Phosphor Bronze

Insulator Material: Nylon 6T

Plating: Au or Sn over 50µ" (1,27) Ni



Mates with:	
BSTC,	TSHCR,
BSTCM,	TSHCRE,
BSTCR,	TSHCRSM,
BSTCRSM,	TSHR,
BSTS,	TSHRE,
LBSTCM,	TSHS,
LTSHCR,	TSHSCM,
LTSHCRE,	TSHSM,
LTSHR,	ULTSHSM,
LTSHRE,	ULTSHC,
LTSHSM,	ULTHSCR
TSHC,	

Products cut to specific sizes are uncancellable/nonreturnable

.100 cl Single Row

Socket Strips - Surface Mount - Vertical

30 JAN 07

Parts are subject to change without notice

Scale NTS

1/2

UNLESS OTHERWISE SPECIFIED DIMENSIONS IN INCHES (MM) TOLERANCES ARE:

ONE PLACE DECIMALS ±.100 TWO PLACE DECIMALS ±.010 THREE PLACE DECIMALS ±.005 FOUR PLACE DECIMALS ±.0020



SSHSM-1-SV-S SERIES

4235 Earnings Way, New Albany, Indiana, 47150, USA 1-800-782-3486 (USA/Canada/Mexico) Tel: 812-944-7244

Fax: 812-944-7268

Revision В Sheet

E-mail: mle@mlelectronics.com Web: www.mlelectronics.com

## Revisions

Revision B - (16th June 2011)

Amended Tail Length: From .246 [6.15] to .197 [5.00].

Products cut to specific sizes are uncancellable/nonreturnable

Parts are subject to change without notice

SSHSM-1-SV-S SERIES

.100 cl Single Row Socket Strips - Surface Mount - Vertical

30 JAN 07

Scale NTS

UNLESS OTHERWISE SPECIFIED DIMENSIONS IN INCHES (MM) TOLERANCES ARE:

ONE PLACE DECIMALS ±.100 TWO PLACE DECIMALS ±.010 THREE PLACE DECIMALS ±.005 FOUR PLACE DECIMALS ±.0020 ANGLES ±5°



4235 Earnings Way, New Albany, Indiana, 47150, USA 1-800-782-3486 (USA/Canada/Mexico) Tel: 812-944-7244

Fax: 812-944-7268 E-mail: mle@mlelectronics.com Web: www.mlelectronics.com Revision B

Sheet 2/2